# Wall-Mount Canopy Grill Vent Hood

# PRODUCT MODEL NUMBERS

#### UXG7360V UXG7480V

Electrical: 120-volt, 60-Hz, AC-only, 15-amp fused electrical circuit is required.

## LOCATION REQUIREMENTS

Canopy grill vent hood location should be away from strong draft areas, such as windows, doors and strong heating vents.

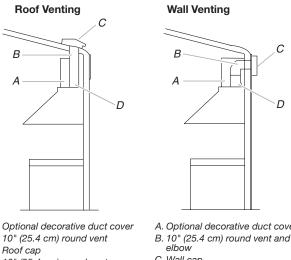
#### Venting methods

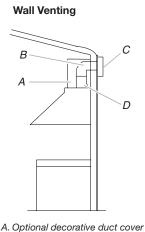
This canopy grill vent hood is factory set for venting through the roof or through the wall. A 10" (25.4 cm) round vent system is needed for installation (not included). The hood exhaust opening is 10" (25.4 cm) round.

NOTE: Flexible vent is not recommended. Flexible vent creates back pressure and air turbulence that greatly reduce performance. Vent system can terminate either through the roof or through the wall. To vent through a wall, a 90° elbow is needed.

### **Rear discharge**

A 90° elbow may be installed immediately above the hood.





- A. Optional decorative duct cover B. 10" (25.4 cm) round vent C. Roof cap D. 10" (25.4 cm) round vent
- transition
- elbow C. Wall cap
- D. 10" (25.4 cm) round vent transition

#### **Calculating Vent System Length**

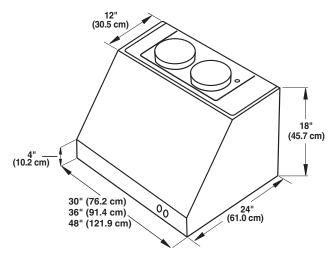
To calculate the length of the system you need, add the equivalent feet (meters) for each vent piece used in the system.

Vent Piece	10" (25.4 cm)	10" (25.4 cm) Round	
45° elbow	2.5 ft (0.8 m)		
90° elbow	5.0 ft (1.5 m)		

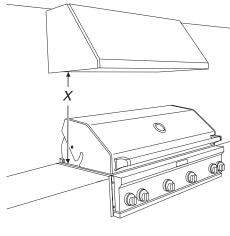
Maximum equivalent vent length is 35 ft (10.7 m).

# PRODUCT DIMENSIONS

#### Vented installations



# INSTALLATION DIMENSIONS



\*NOTE: The grill vent hood duct cover is designed to add 12" (30.5 cm) to meet the ceiling or soffit height. Depending on your model, order:

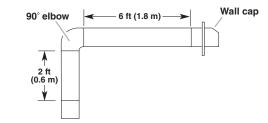
Part Number W10153151 for 30" (76.2 cm) models, Part Number W10153152 for (91.4 cm) models Part Number W10153153 for 48" (121.9 cm).

#### IMPORTANT:

Minimum distance "X": 30" (76.2 cm)

Suggested maximum distance "X": 36" (91.4 cm)

#### Example vent system



The following example falls within the maximum recommended vent length of 35 ft (10.7 m).

1 - 90° elbow	= 5.0 ft (1.5 m)
1 - wall cap	= 0.0 ft (0.0 m)
8 ft (2.4 m) straight	= 8.0 ft (2.4 m)
Length of system	= 13.0 ft (3.9 m)

Because Whirlpool Corporation policy includes a continuous commitment to improve our products, we reserve the right to change materials and specifications without notice.

Dimensions are for planning purposes only. For complete details, see Installation Instructions packed with product. Specifications subject to change without notice. Free Manuals Download Website <u>http://myh66.com</u> <u>http://usermanuals.us</u> <u>http://www.somanuals.com</u> <u>http://www.4manuals.cc</u> <u>http://www.4manuals.cc</u> <u>http://www.4manuals.cc</u> <u>http://www.4manuals.com</u> <u>http://www.404manual.com</u> <u>http://www.luxmanual.com</u> <u>http://aubethermostatmanual.com</u> Golf course search by state

http://golfingnear.com Email search by domain

http://emailbydomain.com Auto manuals search

http://auto.somanuals.com TV manuals search

http://tv.somanuals.com