American Standard

Style That Works Better

AQUALYN™ COUNTERTOP SINK

- · Made from vitreous china
- · Self-rimming with cutout template supplied
- Front overflow
- Faucet ledge Shown with 4801.862 Amarilis/Heritage faucet with Triune cross handles (not included)
- □ 0475.020 Faucet holes on 8" (203mm) centers (illustrated)
- 0475.920 Faucet holes on 8" (203mm) centers
 Less overflow
- □ 0476.028 Faucet holes on 4" (102mm) centers
- 0476.037 Faucet holes on 4" (102mm) centers
 Extra right-hand hole
- 0475.035 Faucet holes on 4" (102mm) centers
 Extra left-hand hole
- 0476.928 Faucet holes on 4" (102mm) centers
 Less overflow
- **0475.047** Center hole only

Nominal Dimensions:

518 x 441mm (20-3/8" x 17-3/8")

Bowl sizes:

406mm (16") wide 254mm (10") front to back 143mm (5-5/8") deep

Compliance Certifications -Meets or Exceeds the Following Specifications:

 ASME A112.19.2M for Vitreous China Fixtures

To Be Specified: Color: White Bone Linen Silver
🖵 Fawn Beige 🗳 Black
Faucet*:
Faucet Finish:
Supplies:
1-1/4" Trap:

* See faucet section for additional models available

MEETS THE AMERICANS WITH DISABILITIES ACT GUIDELINES AND ANSI A117.1 ACCESSIBLE AND USABLE BUILDINGS AND FACILITIES - CHECK LOCAL CODES. Install lavatory 864mm (34") from finished floor.

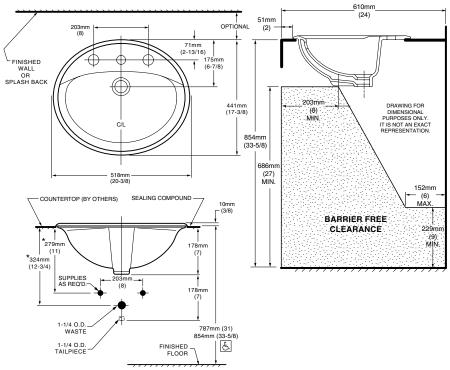
Lavatory installed 51mm (2") minimum from front edge of countertop provides 686mm (27") knee clearance area.

AQUALYN™

VITREOUS CHIN/

COUNTERTOP SINK

SEE REVERSE FOR ADDITIONAL ROUGHING-IN DIMENSIONS



NOTES:

* DIMENSIONS SHOWN FOR LOCATION OF SUPPLIES AND "P" TRAP ARE SUGGESTED. FOR COUNTERTOP CUTOUT AND INSTALLATION INSTRUCTIONS USE TEMPLATE SUPPLIED WITH SINK. FITTINGS NOT INCLUDED WITH FIXTURE AND MUST BE ORDERED

SEPARATELY. SEALING COMPOUND SUPPLIED BY OTHERS.

IMPORTANT: Dimensions of fixtures are nominal and may vary within the range of tolerances established by ANSI Standard A112.19.2. These measurements are subject to change or cancellation. No responsibility is assumed for use of superseded or voided pages.

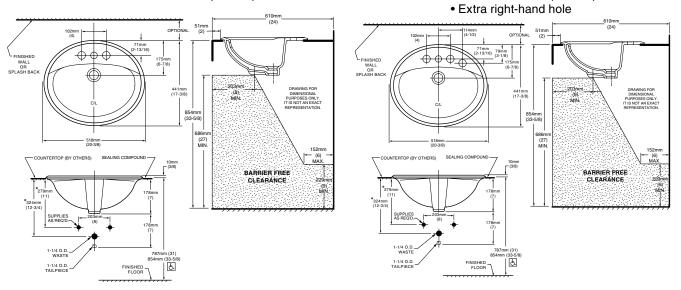
© 2008 AS America Inc.



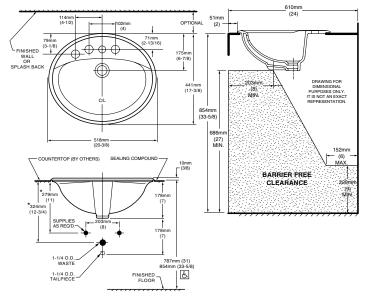


0476.037 Faucet holes on 4" (102mm) centers

0476.028 Faucet holes on 4" (102mm) centers



0475.035 Faucet holes on 4" (102mm) centers • Extra left-hand hole



MEETS THE AMERICANS WITH DISABILITIES ACT GUIDELINES AND ANSI A117.1 ACCESSIBLE AND USABLE BUILDINGS AND FACILITIES - CHECK LOCAL CODES. Install lavatory 864mm (34") from finished floor.

Lavatory installed 51mm (2") minimum from front edge of countertop provides 686mm (27") knee clearance area.

NOTES:

* DIMENSIONS SHOWN FOR LOCATION OF SUPPLIES AND "P" TRAP ARE SUGGESTED. FOR COUNTERTOP CUTOUT AND INSTALLATION INSTRUCTIONS USE TEMPLATE SUPPLIED WITH SINK. FITTINGS NOT INCLUDED WITH FIXTURE AND MUST BE ORDERED SEPARATELY. SEALING COMPOUND SUPPLIED BY OTHERS.

IMPORTANT: Dimensions of fixtures are nominal and may vary within the range of tolerances established by ANSI Standard A112.19.2. These measurements are subject to change or cancellation. No responsibility is assumed for use of superseded or voided pages.

Free Manuals Download Website <u>http://myh66.com</u> <u>http://usermanuals.us</u> <u>http://www.somanuals.com</u> <u>http://www.4manuals.cc</u> <u>http://www.4manuals.cc</u> <u>http://www.4manuals.cc</u> <u>http://www.4manuals.com</u> <u>http://www.404manual.com</u> <u>http://www.luxmanual.com</u> <u>http://aubethermostatmanual.com</u> Golf course search by state

http://golfingnear.com Email search by domain

http://emailbydomain.com Auto manuals search

http://auto.somanuals.com TV manuals search

http://tv.somanuals.com