

Commercial Storage Tanks

UNINSULATED STANDARD STOCK BARE STORAGE TANKS

A. O. Smith commercial hot water storage tanks are designed for use with gas/electric water heaters and boilers to provide additional hot water storage capacity for systems with large hot water draws. A. O. Smith glass-lined storage tanks are designed and recommended for systems with operating temperatures up to 180°.

MODELS T-80 THROUGH T-1000

PERMAGLAS® GLASS LINING

- All internal surfaces exposed to water are glass-lined per ASME HLW procedures, using an NSF-approved glass-lining compound
- Glass is highly resistant to effects of temperature, corrosion and electrolysis

SIZES FROM 80 TO 1,000 GALLONS IN STOCK

 All tanks in table on reverse side are normally carried in stock for immediate shipment, providing a fast solution for retrofit requirements

HORIZONTAL OR VERTICAL MOUNTING

- A. O. Smith standard stock tanks (except the T-80S, T-120S and TL-500A) are shipped factory standard with leg sockets for vertical installation, but are also designed to have the proper inlet/outlet openings that allow horizontal installation
- For horizontal installations, optional tank saddles are required (TL-500A is horizontal only)



■ The T-325 ASME (34 x 84) is designed to provide maximum storage capacity and fit through a 36" door

MAGNESIUM ANODES

■ For extra protection against corrosion

WORKING PRESSURES

 Tanks tested at pressures assigned in accordance with working pressures shown in table on reverse side

CUSTOM TANKS

- In order to offer storage tanks for immediate shipping, the A. O. Smith Standard Stock Tanks are offered with only those openings and features shown in the following tables
- A. O. Smith also offers a full line of custom tanks from 80 to 12,500 gallons built to meet your specifications and are available with many options such as various working pressures, lifting lugs, handholes, manholes, special linings, special openings, factory jacket/installation, and built to military specifications
- For custom tanks, please see the A. O. Smith Custom-Line HD storage tank spec sheet



ASME



CRN



Commercial Storage Tanks

OPTIONS

- ASME and National Board Certification sheets furnished upon request
- Tanks saddles two per horizontal tank required

FIVE-YEAR LIMITED TANK WARRANTY

■ For complete information, consult written warranty or contact A. O. Smith

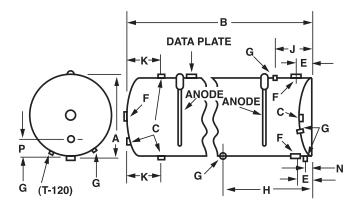


FIGURE 1 -T-80, T-120 NOTE:T-120 SHOWN.

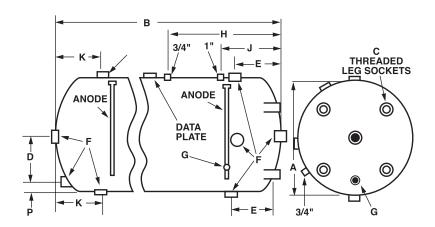


FIGURE 2 - T-140 THRU T-1000A TL-500 - HORIZONTAL MOUNTING ONLY. NO LEG SOCKETS.



DIMENSION AND SHIPPING WEIGHTS

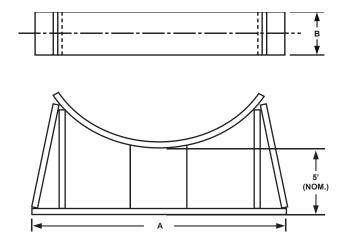
MODEL NUMBER	INCHES OR CM	OVERALL DIMENSIONS	REFER TO FIGURE	A	В	C	D	E	F	G	Н	J	К	N	P	LBS OR KG	APPROX. SHIPPING WEIGHT
T-80 Std.	INCHES CM	20 x 62-1/8 50.8 x 157.8	1	20 50.8	61-1/2 156.2	2 5.1	-	7 17.8	2 5.1	3/4 1.9	46-1/4 117.5	16 40.6	3-1/2 8.9	3-1/4 8.3	4 10.2	Lbs Kg	170 77.3
T-120 Std.	INCHES CM	24-1/4 x 65 61.6 x 165.1	1	24-1/4 61.6	64-3/8 163.5	2-1/2 6.4	<u>-</u> -	-	-	3/4 1.9	34-1/2 87.6	15-1/2 39.4	10-1/2 26.7	3-1/2 8.9	4-1/8 10.5	Lbs Kg	287 130.5
T-140 ASME	INCHES CM	24 x 76-1/4 61.0 x 193.7	2	24 61.0	75 190.5	2-1/2 6.4	8 20.3	10-1/2 26.7	2 5.1	3/4 1.9	26 66.0	17 43.2	10-1/2 26.7	_	4 10.2	Lbs Kg	400 181.5
T-200 Std.	INCHES CM	30 x 72 76.2 x 182.9	2	30 76.2	70-3/4 179.7	2-1/2 6.4	11 27.9	13 33.0	2-1/2 6.4	3/4 1.9	28-1/2 72.4	19-1/2 49.5	13 33.0	-	4 10.2	Lbs Kg	460 209.1
T-200 ASME	INCHES CM	30 x 72 76.2 x 182.9	2	30 76.2	70-3/4 179.7	2-1/2 6.4	11 27.9	13 33.0	2-1/2 6.4	3/4 1.9	28-1/2 72.4	19-1/2 49.5	13 33.0	_	4 10.2	Lbs Kg	460 209.1
T-250 ASME	INCHES CM	30 x 84 76.2 x 213.4	2	30 76.2	84 213.4	2-1/2 6.4	10 25.4	13 33.0	2-1/2 6.4	3/4 1.9	28-1/2 72.4	19-1/2 49.5	13 33.0	-	4 10.2	Lbs Kg	505 229.5
T-325 ASME	INCHES CM	34 x 84 86.4 x 213.4	2	34 86.4	84 213.4	2-1/2 6.4	12 30.5	13-1/4 33.7	2-1/2 6.4	3/4 1.9	28-3/4 73.0	19-3/4 50.2	13-3/4 34.9	_	5 12.7	Lbs Kg	600 272.7
T-350 Std.	INCHES CM	36 x 88 91.4 x 223.5	2	36 91.4	86 218.4	2-1/2 6.4	13-3/8 34.0	14-1/2 36.8	2-1/2 6.4	3/4 1.9	30 76.2	21 53.3	14-1/2 36.8	-	4-5/8 11.7	Lbs Kg	670 304.5
T-350 ASME	INCHES CM	36 x 88 91.4 x 223.5	2	36 91.4	86 218.4	2-1/2 6.4	13-3/8 34.0	14-1/2 36.8	2-1/2 6.4	3/4 1.9	30 76.2	21 53.3	14-1/2 36.8	_	4-5/8 11.7	Lbs Kg	670 304.5
T-400 ASME	INCHES CM	36 x 97 91.4 x 246.4	2	36 91.4	96 243.8	2-1/2 6.4	13-3/8 34.0	14-1/2 36.8	3 7.6	3/4 1.9	30 76.2	21 53.3	14-1/2 36.8	-	4-5/8 11.7	Lbs Kg	775 352.3
TL-500 ASME	INCHES CM	36 x 122 91.4 x 309.9	2	36 91.4	120-3/8 305.8	2-1/2 6.4	11 27.9	16-1/4 41.3	3 7.6	3/4 1.9	31-3/4 80.6	22-3/4 57.8	16-1/4 41.3	-	7 17.8	Lbs Kg	950 431.8
TN-500 ASME	INCHES CM	42 x 89 106.7 x 226.1	2	42 106.7	88 223.5	3 7.6	16 40.6	18 45.7	3 7.6	3/4 1.9	33-1/2 85.1	24-1/2 62.2	18 45.7	-	5 12.7	Lbs Kg	815 370.5
T-500 ASME	INCHES CM	48 x 74 121.9 x 188.0	2	48 121.9	72-3/4 184.8	3 7.6	18 45.7	19-3/4 50.2	3 7.6	3/4 1.9	32-3/4 83.2	36-3/4 93.3	19-3/4 50.2	_	6 15.2	Lbs Kg	950 431.8
T-750 ASME	INCHES CM	48 x 106 121.9 x 269.2	2	48 121.9	105 266.7	3 7.6	18 45.7	19-3/4 50.2	3 7.6	3/4 1.9	32-3/4 83.2	26-3/4 67.9	19-3/4 50.2	-	6 15.2	Lbs Kg	1290 586.4
T-1000 ASME	INCHES CM	48 x 138 121.9 x 350.5	2	48 121.9	136 345.4	3 7.6	18 45.7	19-3/4 50.2	3 7.6	3/4 1.9	32-3/4 83.2	26-3/4 67.9	19-3/4 50.2	-	6 15.2	Lbs Kg	1655 752.3

Working pressure for Std. models T-80, T-120 and T-200: 150 psi Working pressure for ASME models T-140 and T-200 through T-1000: 125 psi

OPTIONAL TANK SADDLES FOR HORIZONTAL TANK INSTALLATIONS

HORIZONTAL TANK SADDLES

PART NUMBER	INCHES OR CM	TANK DIAMETER	A	В		
9500007145	INCHES	20	22	6		
	CM	50.8	55.9	15.2		
9500007146	INCHES	24	26	6		
	CM	61.0	66.0	15.2		
9500007147	INCHES	30	32	6		
	CM	76.2	81.3	15.2		
9500009136	INCHES	34	36	6		
	CM	86.4	91.4	15.2		
9500007149	INCHES	36	38	6		
	CM	91.4	96.5	15.2		
9500007150	INCHES	42	44	6		
	CM	106.7	111.8	15.2		
9500007152	INCHES	48	50	6		
	CM	121.9	127.0	15.2		





UNINSULATED STANDARD STOCK BARE STORAGE TANKS

SUGGESTED SPECIFICATION

Glass-lined storage tank(s) shall be A. O. SMITH glass-lined storage tank(s) or equal. Tank(s) shall be _" x _" and have a nominal capacity of _ gallons. Tank(s) shall have threaded openings as shown on drawings. Exterior of tank(s) shall be thoroughly cleaned and painted. Interior of tank(s) shall be glass-lined with an alkaline borosili-cate composition which has been fused to the steel base by firing at a temperature of 1600°F. All internal surfaces exposed to water are glass-lined per ASME HLW code procedures using an NSF- approved glass-lining compound. Cathodic protection shall be provided. The Storage Tank(s) shall have a working pressure of __psi. The Storage Tank shall have a five-year limited warranty as outlined in the written warranty.

For Technical Information and Automated Fax Service, call 800-527-1953. A.O. Smith Corporation reserves the right to make product changes or improvements without prior notice.

Free Manuals Download Website

http://myh66.com

http://usermanuals.us

http://www.somanuals.com

http://www.4manuals.cc

http://www.manual-lib.com

http://www.404manual.com

http://www.luxmanual.com

http://aubethermostatmanual.com

Golf course search by state

http://golfingnear.com

Email search by domain

http://emailbydomain.com

Auto manuals search

http://auto.somanuals.com

TV manuals search

http://tv.somanuals.com