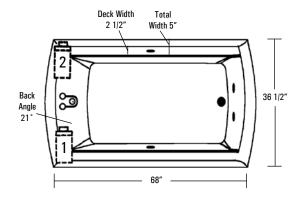
SARASOTA MOTIF



LUXURY SERIES MODEL # AI7236M / AI29AIR7236TO (Tub Only)





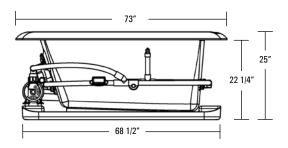


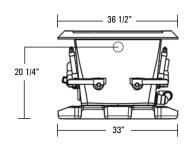


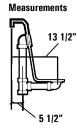












SPECIFICATIONS:

GENERAL SPECIFICATIONS:

Tub Size 73" x 36 1/2" x 25"

185 cm x 93.3 cm x 63.5 cm

46" long 20" wide

23" interior depth

Maximum Water Depth 17"

Bathing Well

Shipping Weight 213 lbs. / 97 kg **Tub Weight Filled** 902 lbs. / 409 kg **Tub Only Weight** 106 lbs. / 48 kg Weight w/Equipment 144 lbs. / 65 kg Gallons to Overflow 91 gal. / 344 L Gallons to Operate 72 gal. / 273 L

ELECTRICAL SPECIFICATIONS:

1.75 HP; 12 AMP; 110V Pumn

15 AMP; 110V, separate circuit Requirement

required protected w/ Class A GFCI

Optional Heater 1.5 kW; 12.5 AMP; 110V Requirement

15 AMP; 110V, separate circuit required protected w/ Class A GFCI

This unit is not recommended for shower installations.

Fax-On-Demand **Document # 1296**



STANDARD EQUIPMENT:

7 Hydrotherapy Jets including:

- 4 Full Size Pressure-Flo Hydrotherapy Jets
- 1 Recessed Rotary Massage Jets
- 2 StressEaz Neck & Shoulder Therapy Jets

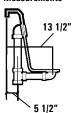
Aquatic Quality Features:

- 1.75 HP Run-Dry Pump with 20-Minute Timer
- Bath-Side On/Off Electronic Button
- "Quiet Pad" Anti-Vibration Pump Mount for Quiet Pump Operation
- Slip Resistant Floor
- Pre-leveled ABS Support Base
- Heat-bent Rigid PVC Piping for Optimum Sanitary Conditions
- Durable, Easy to Clean, Lucite® Cast Acrylic Surface
- Available in 8 Standard No-Charge Colors

UL & IAPMO Listed, Factory Tested

Limited Lifetime Warranty

Rough-In Plumbing



OPTIONAL EQUIPMENT:

- **Chromatherapy LED Lighting**
- Comfort Pillow Oval or Rectangle
- Jet Finish
 - Chrome, Polished Brass, Gold, Polished Nickel or Satin Nickel
- Bolt-On Grab Bar
 - White, Biscuit, Chrome, Polished Brass, Gold, Polished Nickel, Satin Nickel or Oil Rubbed Bronze
- 1.5 kW Inline Maintenance Heater
- · Lift & Turn Waste and Overflow
 - Chrome, Polished Brass, Gold, Polished Nickel, Satin Nickel or Oil Rubbed Bronze
- Cable Drive Waste and Overflow
- Chrome, Polished Brass, Gold, Polished Nickel, Satin Nickel, Oil Rubbed Bronze or Color Matched (Bone, White and Biscuit Only)
- Hand Held Jet Chrome or Polished Brass
- 2 HP, 3-Speed Run-Dry Pump Upgrade
- **Optional Pump Location**
- Remote Pump Location
- **Premium Colors**

All acrylic colors featured by Aquatic match the industry's leading fixture manufacturers.

The manufacturer accepts a 1/4" variance. There are variations on each tub and specifications are subject to change as we improve upon our product as required. The dimensions needed for site preparation and structure building should be measured from the tub; Aquatic Industries, Inc. assumes no responsibility for preparatory work. www.aguaticwhirlpools.com 800.555.5324 Free Manuals Download Website

http://myh66.com

http://usermanuals.us

http://www.somanuals.com

http://www.4manuals.cc

http://www.manual-lib.com

http://www.404manual.com

http://www.luxmanual.com

http://aubethermostatmanual.com

Golf course search by state

http://golfingnear.com

Email search by domain

http://emailbydomain.com

Auto manuals search

http://auto.somanuals.com

TV manuals search

http://tv.somanuals.com