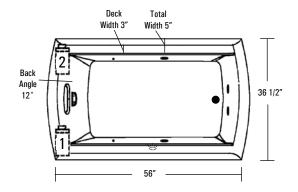
CENTURY 50 MOTIF AQUATION

CENTURY SERIES MODEL # AI6036RC50 / AI32AIR6036TO (Tub Only)





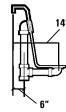


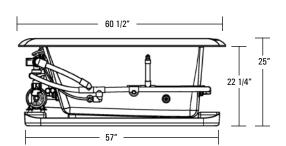


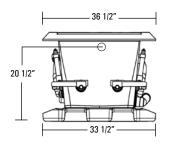












SPECIFICATIONS:

GENERAL SPECIFICATIONS:

Tub Size 60 1/2"" x 36 1/2" x 25"

153.7 cm x 92.7 cm x 63.5 cm

Bathing Well 37 1/2" long

19" wide

22 3/4" interior depth

Maximum Water Depth 17 3/4"

Shipping Weight 206 lbs. / 93 kg **Tub Weight Filled** 749 lbs. / 340 kg **Tub Only Weight** 95 lbs. / 43 kg Weight w/Equipment 136 lbs. / 62 kg 74 gal. / 281 L Gallons to Overflow Gallons to Operate 55 gal. / 208 L

ELECTRICAL SPECIFICATIONS:

2 HP; 11 AMP; 110V

15 AMP; 110V, separate circuit Requirement

required protected w/ Class A GFCI

Inline Heater 1.5 kW; 12 AMP; 110V

15 AMP: 110V, separate circuit Requirement

required protected w/ Class A GFCI

STANDARD EQUIPMENT:

8 Hydrotherapy Jets including:

- 4 Full Size Pressure-Flo Hydrotherapy Jets
- 2 Pressure Plus Hydrotherapy Jets
- 1 Recessed Rotary Massage Jets
- 1 Recessed Fan Jet

Aquatic Quality Features:

- 2 HP, 3-Speed Run-Dry Pump
- Bath-Side Electronic Control Panel
- Chromatherapy LED Lighting
- 1.5 kW Inline Maintenance Heater
- "Quiet Pad" Anti-Vibration Pump Mount for Quiet Pump Operation
- Slip Resistant Floor
- Pre-leveled ABS Support Base
- Heat-bent Rigid PVC Piping for Optimum Sanitary Conditions
- Durable, Easy to Clean, Lucite® Cast Acrylic Surface
- Available in 8 Standard No-Charge Colors

UL & IAPMO Listed, Factory Tested

Limited Lifetime Warranty

OPTIONAL EQUIPMENT:

- · Comfort Pillow -- Oval or Rectangle
- Jet Finish
- Chrome, Polished Brass, Gold, Polished Nickel or Satin Nickel
- Bolt-On Grab Bar
 - White, Biscuit, Chrome, Polished Brass, Gold, Polished Nickel, Satin Nickel, or Oil Rubbed Bronze
- Lift & Turn Waste and Overflow
 - Chrome, Polished Brass, Gold, Polished Nickel, Satin Nickel or Oil Rubbed Bronze
- Cable Drive Waste and Overflow
 - Chrome, Polished Brass, Gold, Polished Nickel, Satin Nickel, Oil Rubbed Bronze or Color Matched (Bone, White and Biscuit Only)
- Hand Held Jet Chrome or Polished Brass
- **Optional Pump Location**
- **Remote Pump Location**
- **Premium Colors**

All acrylic colors featured by Aquatic match the industry's leading fixture manufacturers.

This unit is not recommended for shower installations.





The manufacturer accepts a 1/4" variance. There are variations on each tub and specifications are subject to change as we improve upon our product as required. The dimensions needed for site preparation and structure building should be measured from the tub; Aquatic Industries, Inc. assumes no responsibility for preparatory work. www.aquaticwhirlpools.com 800.555.5324 Free Manuals Download Website

http://myh66.com

http://usermanuals.us

http://www.somanuals.com

http://www.4manuals.cc

http://www.manual-lib.com

http://www.404manual.com

http://www.luxmanual.com

http://aubethermostatmanual.com

Golf course search by state

http://golfingnear.com

Email search by domain

http://emailbydomain.com

Auto manuals search

http://auto.somanuals.com

TV manuals search

http://tv.somanuals.com