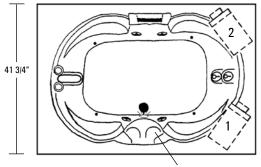
# **CENTURY 30** CENTURY SERIES MODEL # AI6042RC30



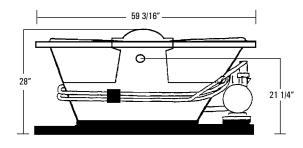
Fill Snout Location



\*Available without fast-fill waterfall spout.

41 3/4"\_







## **GENERAL SPECIFICATIONS:**

59 3/16" x 41 3/4" x 28"
150 cm x 106 cm x 71 cm
39 1/2" long
25" wide
22 1/2" interior depth
210 lbs. / 95 kg
898 lbs. / 407 kg
151 lbs. / 68 kg
90 gal. / 341 L
1 bather: 71 gal. / 269 L
2 bathers: 52 gal. / 197 L

### **ELECTRICAL SPECIFICATIONS:**

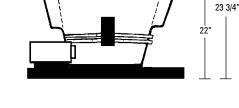
Pump	2 HP; 11 AMP; 110V
Requirement	15 AMP; 110V, separate circuit
	required protected w/ Class A GFCI
Inline Heater	1.5 kW; 12 AMP; 110V
Requirement	15 AMP; 110V, separate circuit
	required protected w/ Class A GFCI

#### This unit is not recommended for shower installations.

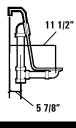
This unit has a 3/4" male waterfall fill spout connection.







**Rough-In Plumbing** Measurements



## **OPTIONAL EQUIPMENT:**

- · Available without Fast-Fill Waterfall Spout - See Price List for Details
- · Comfort Pillow -- Oval or Rectangle
- Jet Finish
- Chrome, Polished Brass, Gold, Polished Nickel or Satin Nickel
- Grah Bar
  - · White, Biscuit, Chrome, Polished Brass, Gold, Polished Nickel, Satin Nickel or Oil Rubbed Bronze
- Lift & Turn Waste and Overflow - Chrome, Polished Brass, Gold, Polished Nickel, Satin Nickel or Oil Rubbed Bronze
- Cable Drive Waste and Overflow - Chrome, Polished Brass, Gold, Polished Nickel, Satin Nickel, Oil Rubbed Bronze or Color Matched (Bone, White and Biscuit Only)
- Hand Held Jet Chrome or Polished Brass
- Factory Installed Rigid ABS Tile Flange
- **Optional Pump Location**
- **Remote Pump Location** ٠
- Color Matched Acrylic Skirt
- Premium Colors

All acrylic colors featured by Aquatic match the industry's leading fixture manufacturers.



The manufacturer accepts a 1/4" variance. There are variations on each tub and specifications are subject to change as we improve upon our product as required. The dimensions needed for site preparation and structure building should be measured from the tub; Aquatic Industries, Inc. assumes no responsibility for preparatory work www.aquaticwhirlpools.com 800.555.5324

**STANDARD EQUIPMENT:** 

13 Hydrotherapy Jets including:

- 4 Pressure Plus Hydrotherapy Jets

2 Recessed Rotary Massage Jets

- 2 HP, 3-Speed Run-Dry Pump

- Bath-Side Electronic Control Panel

- 1.5 kW Inline Maintenance Heater

- 2 Extra Deep & Wide Contoured Lounges

**UL & IAPMO Listed, Factory Tested** 

**Limited Lifetime Warranty** 

- Color Matched Grab Bar

- Integrally Molded Fast-Fill Waterfall Spout/Optional

- please specify on order (valves not included)

- "Quiet Pad" Anti-Vibration Pump Mount for Quiet Pump Operation

Heat-bent Rigid PVC Piping for Optimum Sanitary Conditions

- Durable, Easy to Clean, Lucite® Cast Acrylic Surface - Available in 8 Standard No Charge Colors

- 2 StressEaz Neck Jets

- 1 Recessed Fan Jet **Aquatic Quality Features:** 

Chromatherapy

- 4 Arm Rests

 Slip Resistant Floor Pre-leveled ABS Support Base

- 4 Full Size Pressure-Flo Hydrotherapy Jets

Free Manuals Download Website <u>http://myh66.com</u> <u>http://usermanuals.us</u> <u>http://www.somanuals.com</u> <u>http://www.4manuals.cc</u> <u>http://www.4manuals.cc</u> <u>http://www.4manuals.cc</u> <u>http://www.4manuals.com</u> <u>http://www.404manual.com</u> <u>http://www.luxmanual.com</u> <u>http://aubethermostatmanual.com</u> Golf course search by state

http://golfingnear.com Email search by domain

http://emailbydomain.com Auto manuals search

http://auto.somanuals.com TV manuals search

http://tv.somanuals.com