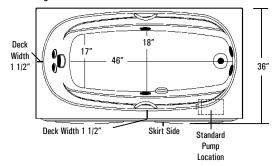
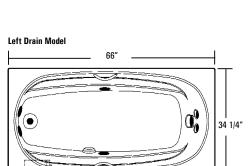


# **SANTA CRUZ**

## LUXURY SERIES MODEL # AI6636ISL (LEFT DRAIN) / AI6636ISR (RIGHT DRAIN)

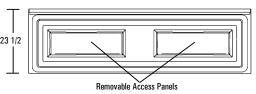
#### Right Drain Model




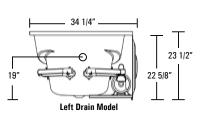


Deck Width 1 1/2'

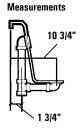








Note: Requires a mortar base. ABS Support Base not included.



Rough-In Plumbing

### **SPECIFICATIONS:**

#### **GENERAL SPECIFICATIONS:**

Tub Size 66" x 36" x 23 1/2"

169 cm x 91 cm x 58 cm

Bathing Well 46" long

17" wide

21 3/4" interior depth

Shipping Weight
Tub Weight Filled
Tub Weight Only
Gallons to Overflow
Gallons to Operate
Gallons to Operate
Tub Weight Only
Gallons to Operate
Gallons to Operate
Gallons to Operate
Gallons to Operate
Tub Weight
Subsuble 153 lbs. / 69 kg
806 lbs. / 366 kg
108 lbs. / 49 kg
806 lbs. / 366 kg
108 lbs. / 49 kg
806 lbs. / 366 kg
108 lbs. / 69 kg
806 lbs. / 366 kg
108 lbs. / 69 kg
806 lbs. / 366 kg
108 lbs. / 69 kg
806 lbs. / 366 kg
108 lbs. / 49 kg
806 lbs. / 366 kg
108 lbs. / 49 kg
806 lbs. / 366 kg
108 lbs. / 49 kg
806 lbs. / 366 kg
108 lbs. / 49 kg
806 lbs. / 366 kg
108 lbs. / 49 kg
806 lbs. / 366 kg
108 lbs. / 49 kg
806 lbs. / 366 kg
108 lbs. / 49 kg
806 lbs. / 366 kg
108 lbs. / 49 kg
806 lbs. / 366 kg
108 lbs. / 49 kg
806 lbs. / 450 kg

#### **ELECTRICAL SPECIFICATIONS:**

Pump 1.75 HP; 12 AMP; 110V Requirement 15 AMP; 110V, separate circuit

required protected w/ Class A GFCI

Optional Heater 1.5 kW; 12.5 AMP; 110V Requirement 15 AMP; 110V, separate circuit

required protected w/ Class A GFCI

#### STANDARD EQUIPMENT:

#### 7 Hydrotherapy Jets including:

- 4 Full Size Pressure-Flo Hydrotherapy Jets
- 2 StressEaz Neck & Shoulder Therapy Jets
- 1 Recessed Rotary Massage Jet

#### **Aquatic Quality Features:**

- 1.75 HP Run-Dry Pump with 20-Minute Timer
- Bath-Side On/Off Electronic Button
- "Quiet Pad" Anti-Vibration Pump Mount for Quiet Pump Operation
- Color Matched Integral Skirt with Removable Access Panels
- Integrally Molded Tile Flange
- 2 Color Matched or Chrome Grab Bars
- 2 Arm Rests
- Slip Resistant Floor
- Heat-bent Rigid PVC Piping for Optimum Sanitary Conditions
- Durable, Easy to Clean, Lucite® Cast Acrylic Surface
- Available in 8 Standard No-Charge Colors

#### UL & IAPMO Listed, Factory Tested Limited Lifetime Warranty

#### **OPTIONAL EQUIPMENT:**

- Chromatherapy LED Lighting
- Comfort Pillow Oval or Rectangle
- Jet Finish
- Chrome, Polished Brass, Gold, Polished Nickel or Satin Nickel
- Grab Bar
  - White, Biscuit, Chrome, Polished Brass, Gold,
     Polished Nickel, Satin Nickel or Oil Rubbed Bronze
- 1.5 kW Inline Maintenance Heater
- Lift & Turn Waste and Overflow
  - Chrome, Polished Brass, Gold, Polished Nickel, Satin Nickel or Oil Rubbed Bronze
- Cable Drive Waste and Overflow
  - Chrome, Polished Brass, Gold, Polished Nickel, Satin Nickel, Oil Rubbed Bronze or Color Matched (Bone, White and Biscuit Only)
- 2 HP, 3-Speed Run-Dry Pump Upgrade
- Hand Held Jet Chrome or Polished Brass
- Premium Colors

All acrylic colors featured by Aquatic match the industry's leading fixture manufacturers.

Fax-On-Demand Document #1077

March 2008



The manufacturer accepts a 1/4" variance. There are variations on each tub and specifications are subject to change as we improve upon our product as required. The dimensions needed for site preparation and structure building should be measured from the tub; Aquatic Industries, Inc. assumes no responsibility for preparatory work.

800.555.5324

Free Manuals Download Website

http://myh66.com

http://usermanuals.us

http://www.somanuals.com

http://www.4manuals.cc

http://www.manual-lib.com

http://www.404manual.com

http://www.luxmanual.com

http://aubethermostatmanual.com

Golf course search by state

http://golfingnear.com

Email search by domain

http://emailbydomain.com

Auto manuals search

http://auto.somanuals.com

TV manuals search

http://tv.somanuals.com