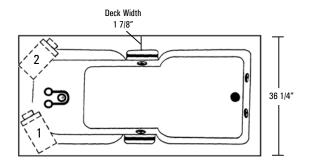


DAYTONA

SERIES MODEL # AI7236R / AI7236RTO (Tub Only)



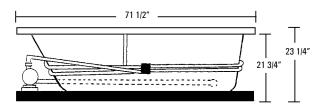


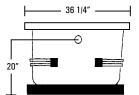












Note: Tub Only units do not come standard with the Pre-leveled ABS Support Base.



SPECIFICATIONS:

GENERAL SPECIFICATIONS:

Tub Size 71 1/2" x 36 1/4" x 23 1/4" 182 cm x 92 cm x 59 cm

Bathing Well 48 1/2" long

24" wide

21 3/4" interior depth 209 lbs. / 95 kg Shipping Weight **Tub Weight Filled** 868 lbs. / 394 kg **Tub Only Weight** 126 lbs. / 57 kg Gallons to Overflow 90 gal. / 341 L

71 gal. / 269 L Gallons to Operate

ELECTRICAL SPECIFICATIONS:

1.75 HP; 12 AMP; 110V Pump 15 AMP; 110V, separate circuit Requirement

required protected w/ Class A GFCI

Optional Heater 1.5 kW; 12.5 AMP; 110V Requirement 15 AMP; 110V, separate circuit required protected w/ Class A GFCI

UL & IAPMO Listed, Factory Tested

STANDARD EQUIPMENT:

7 Hydrotherapy Jets including:

- 4 Full Size Pressure-Flo Hydrotherapy Jets
- 2 StressEaz Neck & Shoulder Therapy Jets
- 1 Recessed Rotary Massage Jet

Aquatic Quality Features:

- 1.75 HP Run-Dry Pump with 20-Minute Timer
- Bath-Side On/Off Electronic Button
- "Quiet Pad" Anti-Vibration Pump Mount for Quiet Pump Operation
- 2 Color Matched Grab Bars
- 2 Arm Rests
- Slip Resistant Floor
- Pre-leveled ABS Support Base (Whirlpool)
- Heat-bent Rigid PVC Piping for Optimum Sanitary Conditions
- Durable, Easy to Clean, Lucite[®] Cast Acrylic Surface
- Available in 8 Standard No-Charge Colors

Limited Lifetime Warranty

OPTIONAL EQUIPMENT:

- Chromatherapy LED Lighting
- Comfort Pillow -- Oval or Rectangle
- Jet Finish
- Chrome, Polished Brass, Gold, Polished Nickel or Satin Nickel
- Grab Bar
- White, Biscuit Chrome, Polished Brass, Gold, Polished Nickel, Satin Nickel or Oil Rubbed Bronze
- 1.5 kW Inline Maintenance Heater
- · Lift & Turn Waste and Overflow
 - Chrome, Polished Brass, Gold, Polished Nickel, Satin Nickel or Oil Rubbed Bronze
- Cable Drive Waste and Overflow
 - Chrome, Polished Brass, Gold, Polished Nickel, Satin Nickel, Oil Rubbed Bronze or Color Matched (Bone, White and Biscuit Only)
- · Factory Installed Rigid ABS Tile Flange
- 2 HP, 3-Speed Run-Dry Pump Upgrade
- Pre-leveled ABS Support Base (Tub Only)
- **Optional Pump Location**
- **Remote Pump Location**
- Color Matched Acrylic Skirt
- Hand Held Jet Chrome or Polished Brass
- **Premium Colors**

All acrylic colors featured by Aquatic match the industry's leading fixture manufacturers.

Fax-On-Demand **Document # 1038**



The manufacturer accepts a 1/4" variance. There are variations on each tub and specifications are subject to change as we improve upon our product as required. The dimensions needed for site preparation www.aguaticwhirlpools.com 800,555,5324 and structure building should be measured from the tub; Aquatic Industries, Inc. assumes no responsibility for preparatory work,

Free Manuals Download Website

http://myh66.com

http://usermanuals.us

http://www.somanuals.com

http://www.4manuals.cc

http://www.manual-lib.com

http://www.404manual.com

http://www.luxmanual.com

http://aubethermostatmanual.com

Golf course search by state

http://golfingnear.com

Email search by domain

http://emailbydomain.com

Auto manuals search

http://auto.somanuals.com

TV manuals search

http://tv.somanuals.com