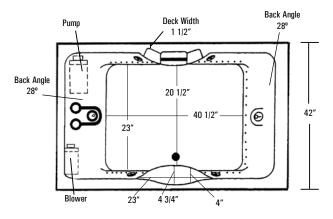
LUXEAIR 26



LUXEAIR SERIES MODEL # AI26LUX7242







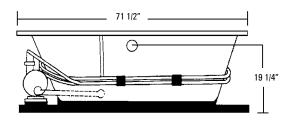


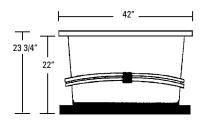


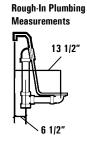




No alternate pump/blower locations available.







SPECIFICATIONS:

GENERAL SPECIFICATIONS:

Bathing Well

71 1/2" x 42" x 23 3/4" **Tub Size**

182 cm x 107 cm x 60 cm

40 1/2" long 20 1/2" wide

21 1/2" interior depth Shipping Weight 265 lbs. / 120 kg **Tub Weight Filled** 929 lbs. / 421 kg 182 lbs. / 83 kg Weight w/Equipment

Gallons to Overflow 90 gal. / 341 L

Gallons to Operate 1 bather: 71 gal. / 269 L

2 bathers: 52 gal. / 197 L

ELECTRICAL SPECIFICATIONS:

1.75 HP; 12 AMP; 110V Pump Inline Heater 1.5 kW: 12.5 AMP: 110V 1-15 AMP 2 pole, separate circuit Requirement

required protected with Class A GFC

1 HP; 10.5 AMP; 110V Blower

1-15 AMP 1 pole, separate circuit Requirement

required protected with Class A GFCI

This whirlpool will need to be hard wired to the breaker box. Three outlets will be supplied on the whirlpool.

STANDARD EQUIPMENT:

8 Hydrotherapy Jets including:

- 4 Full Size Pressure-Flo Hydrotherapy Jets
- 2 StressEaz Neck & Shoulder Therapy Jets
- 2 Recessed Rotary Massage Jets

Air Bath System:

- 55 Air Jets
- 1 HP Variable Speed Air Blower with 20-Minute Timer
- Electronic Control Panel
- 3 Massage Settings: Constant, Wave and Pulse
- Automatic Purge and Dry Cycle
- 600 Watt Air Heating System

Aquatic Quality Features:

- 1.75 HP Run-Dry Pump with 20-Minute Timer
- 1.5 kW Inline Maintenance Heater
- "Quiet Pad" Anti-Vibration Pump Mount for Quiet Pump Operation
- Color Matched Grab Bar
- 4 Arm Rests
- Slip Resistant Floor
- Pre-leveled ABS Support Base
- Heat-bent Rigid PVC Piping for Optimum Sanitary Conditions
- Durable, Easy to Clean, Lucite® Cast Acrylic Surface
- Available in 8 Standard No-Charge Colors

UL & IAPMO Listed, Factory Tested

Limited Lifetime Warranty

- **OPTIONAL EQUIPMENT:** · Chromatherapy LED Lighting
- Comfort Pillow Oval or Rectangle
- Jet Finish
 - Chrome, Polished Brass, Gold, Polished Nickel or Satin Nickel
- · Grah Bar
 - · White, Biscuit, Chrome, Polished Brass, Gold, Polished Nickel, Satin Nickel or Oil Rubbed Bronze
- · Lift & Turn Waste and Overflow
 - Chrome, Polished Brass, Gold, Polished Nickel, Satin Nickel or Oil Rubbed Bronze
- · Cable Drive Waste and Overflow
 - Chrome, Polished Brass, Gold, Polished Nickel, Satin Nickel, Oil Rubbed Bronze or Color Matched (Bone, White and Biscuit Only)
- · Hand Held Jet Chrome or Polished Brass
- Factory Installed Rigid ABS Tile Flange
- Color Matched Acrylic Skirt
- **Premium Colors**

All acrylic colors featured by Aquatic match the industry's leading fixture manufacturers.

Fax-On-Demand **Document # 1210**

36



The manufacturer accepts a 1/4" variance. There are variations on each tub and specifications are subject to change as we improve upon our product as required. The dimensions needed for site preparation and structure building should be measured from the tub; Aquatic Industries, Inc. assumes no responsibility for preparatory work. www.aguaticwhirlpools.com 800.555.5324

Free Manuals Download Website

http://myh66.com

http://usermanuals.us

http://www.somanuals.com

http://www.4manuals.cc

http://www.manual-lib.com

http://www.404manual.com

http://www.luxmanual.com

http://aubethermostatmanual.com

Golf course search by state

http://golfingnear.com

Email search by domain

http://emailbydomain.com

Auto manuals search

http://auto.somanuals.com

TV manuals search

http://tv.somanuals.com