

Page
1
2
3
4
5-8
9
10-12
13-15
16
17

Introduction

Thank you for puchasing the Waterproof Sound Case[™]. This product fits the following Apple[™] iPod[®] digital music players:

iPod[®]4thGen/photo 20GB/30GB/40GB/60GB

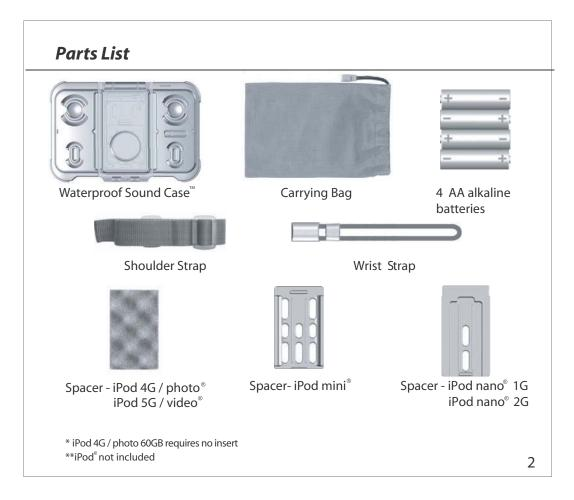
iPod[®] 5th Gen/video 30GB/60GB/80GB iPod[®] mini 4GB/6GB iPod[®] nano 1st Gen & 2nd Gen 1GB/2GB/4GB/8GB

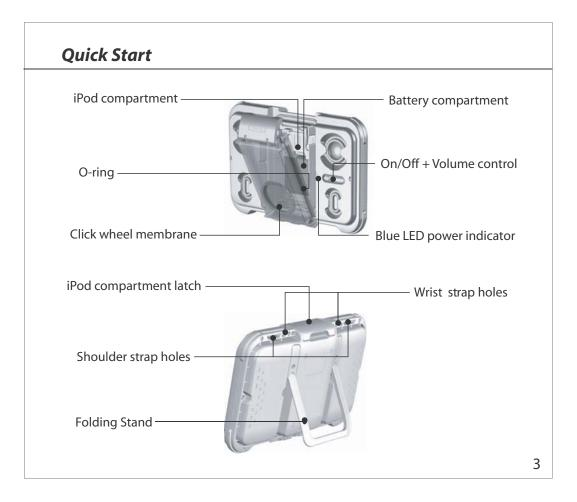


Designed to enhance your iPod experience, the Waterproof Sound Case gives you uninterrupted music in any environment. Its design will protect your iPod from sand, water and dust during usage. A tough polycarbonate body with rubber bumpers ensures shockproof protection. If used properly, the Waterproof Sound Case will provide you with iPod enjoyment for a very long time.

Copyright

*Apple $\ensuremath{^{^\circ}}\xspace$ and iPod $\ensuremath{^{^\circ}}\xspace$ are trademarks of Apple Computer, Inc. Registered in the U.S. and other countries





Safety Instructions

Please read and follow all safety and operating instructions before using this product. Retain this manual for future reference.

Please observe all warnings on the product and in the operating instructions.

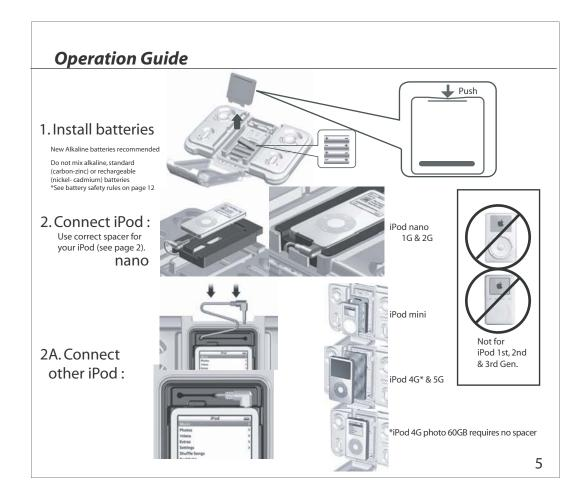
Do not take product apart for any reason. There are no user serviceable parts inside, and any attempt at modifying or repairing your unit will void the warranty. (See Warranty & Return Policy on page 13)

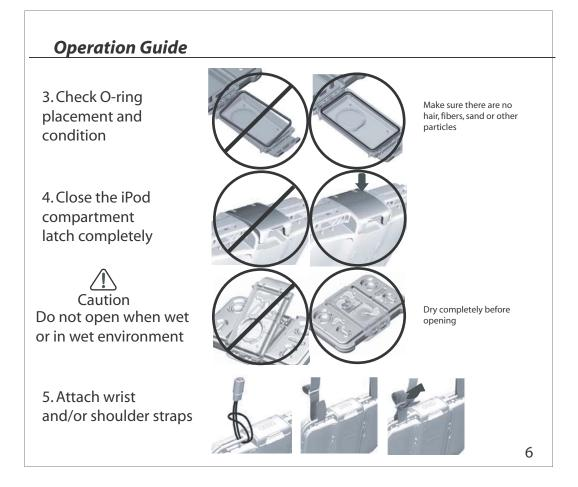
Do not apply excessive force to the controls, or put heavy objects on top of the speaker. Keep sharp objects away from speakers.

Protect from direct sunlight and excessive heat. Avoid using the product for long periods of time in hot tempertures. High temperture may damage contents or shorten the life of sealing components. Do not store in closed cars, etc.

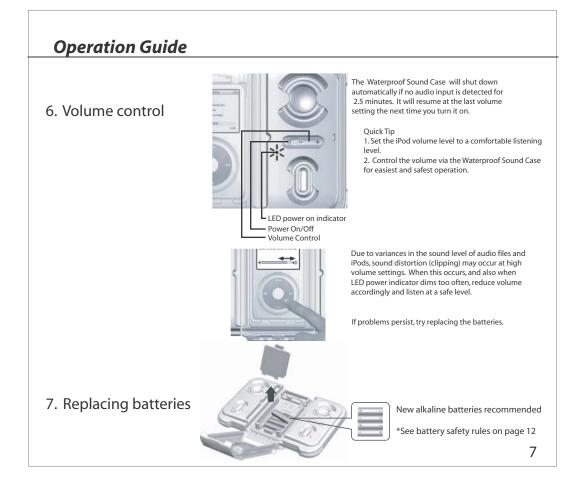
Make sure unit is dry before opening and removing or accessing iPod.

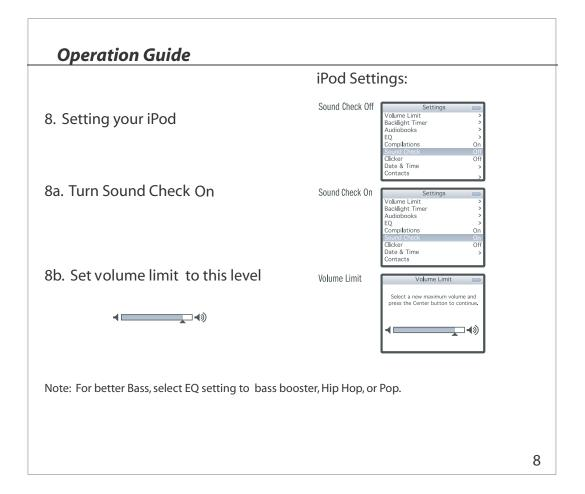
Although the product is waterproof, it is not designed for use underwater. **Do not submerge underwater.** Note: Failure to follow all safety intstructions may void your warranty.





Download from Www.Somanuals.com. All Manuals Search And Download.





<u>Problem</u>	Solution
No power	 Check if batteries are installed properly Batteries may be low. Replace with new batteries* Press power button (の) on the Waterproof Sound Case and iPod
No sound	 Check if the 3.5mm mini jack is plugged into iPod Check volume by pressing ⊕ volume button Check volume on iPod and adjust volume Check if the power is on () on the Waterproof Sound Case and iPod Batteries may be low. Replace with new batteries*
iPod doesn't fit in case	 Check if the correct iPod spacer is used for your iPod (See page 2) Make sure the 3.5mm mini jack and cord is not blocking the iPod Clear iPod compartment of any debris Make sure O-ring is properly fitted
Waterproof Sound Case emits noises, or distorted sounds	 Use iPod Settings on page 8 Replace with new batteries.
	on page 12 under Care and Maintenance. I the EGO helpline at (562) 903-9550 or (800) 747-2660 (within U.S. only)

Care and Maintenance

Put the unit in the provided protective carrying case during transportation.



Remove any debris (e.g. sand, dirt, hair) stuck to the sealing ring to avoid water leakage.

Use a damp cloth without any solvents to clean the exterior of unit. Please make sure that you have securely locked the iPod compartment to prevent water from entering the unit.



Care and Maintenance

Wipe the interior of the unit with a soft dry cloth. **Do not wash the interior with water.**

Do not use oil or chemicals during maintenance, as this will cause cause corrosion to the sealing ring.

Caution: Air Tightness

Significant change in altitude or temperature (e.g. during and after plane travel) may cause the unit to be sealed shu Greater force than normal may be required to open the unit. Open latchand pull gently to release pressure.

Speaker Jamming may also occur during pressure change. This may be fixed by opening the iPod compartment to release pressure. Do not open when wet or in wet environment. Dry completely before opening unit.





Care and Maintenance

Battery safety rules:

Batteries must be inserted with the correct polarity. Only batteries of the same or equivalent type should be used.

Do not mix old and new batteries.

Do not mix alkaline & rechargable batteries.

Remove old or exhausted batteries from unit.

Remove the batteries if the unit will be unused for long period of time.

Never throw batteries into a fire. Do not expose batteries to fire or other heat sources.

Low batteries may cause unit to emit noises or distorted sounds. If this happens, remove batteries and replace with new alkaline or fully charged rechargable batteries.

*Battery & Electronic Device Disposal: Spent or discharged batteries & electronic devices must be properly disposed of and recycled in compliance with all applicable laws. For detailed information, contact your local solid waste authority for authorized state and federal locations.





Warranty and Return Policy

Please register online at <u>www.atlantic-inc.com</u> or mail in your registration card

One Year Limited Warranty. Atlantic, Inc. warrants to the original purchaser that its products are free from defect in materials or workmanship for a period of one year, which starts with the date of original purchase. This warranty is void if the product has been damaged by accident, unreasonable use, neglect, improper service or other causes not arising out of defect in material or workmanship. This limited warranty applies to products purchased in the U.S. and Canada.

Warranty Disclaimer

This warranty does not cover damage to the product or any iPods or other electronic devices used with this product, caused by accidental damage, misuse, improper care, alteration or unauthorized repair and excludes claims for incidental or consequential loss. Atlantic is not liable for loss of use of the product or loss of data / files.

Warranty and Return Policy

Return Policy

During the One-year Limited Warranty period, a defective product can be replaced. Follow these instructions.

1) Return to retailer

2) For U.S. and Canada only: If the retailer's return period has been exceeded, call for the Ego Helpline for return instructions. (Please be ready to provide model & lot #'s)

EGO Helpline:

(Within U.S. & Canada) 562) 903-9550 or Toll Free (800) 747-2660 M-F, 8am-5pm, P.S.T.

3) A Return Merchandise Authorization (RMA) number for your return will be assigned.

4) RMA number must be clearly marked on four sides of package. A missing or unclear RMA number may result in a delay of your service.

5) Please ship the product postage paid. COD shipments cannot be accepted. Atlantic cannot assume responsibility for loss of damage during incoming shipment. For your protection, carefully package the shipment and insure it with the carrier.

-	your records:
	Model No
	Lot No
	Date of Purchase
	Location of purchase
mat	<u>ortant:</u> We recommend you keep all of your original packing erial and proof of purchase (store receipt), in the event you e to ship the product for service.
nav	
nav	

Specifications		
Amplifier output	3W x 2 (RMS)	
Frequency range	50- 20,000Hz	
Power supply	4 x AA (LR6) Blue LED power indicator, auto shut-down after 2.5 minutes without audio signal	
Speaker unit	Custom designed waterproof speakers with 45mm neodymium drivers	
Dimensions	9.8"(24.9 cm) L x 1.8"(4.6 cm) W x 6.5"(16.5 cm) H	
Weight	2.05lb / 0.93kg	
Playtime	Over 30 hours at medium to high volume (Alkaline & most rechargable batteries)	
*specifications subject to ch	ange without notice	16

FCC Compliance Statement

This device complies with Part 15 of the FCC Rules.

Operation is subject to the following conditions: (1) this device may not cause harmful interference, and (2) this device must accept any interference received, including interference that may cause undesired operation

Tested to Comply with FCC Standards

For Home or Office Use

Trade Name: EGO Waterproof Sound Case[™]



Contraction of the second seco	
All Rights Reserved	
Made in China	
R2.0 06101 # 25906033	18

Free Manuals Download Website <u>http://myh66.com</u> <u>http://usermanuals.us</u> <u>http://www.somanuals.com</u> <u>http://www.4manuals.cc</u> <u>http://www.4manuals.cc</u> <u>http://www.4manuals.cc</u> <u>http://www.4manuals.com</u> <u>http://www.404manual.com</u> <u>http://www.luxmanual.com</u> <u>http://aubethermostatmanual.com</u> Golf course search by state

http://golfingnear.com Email search by domain

http://emailbydomain.com Auto manuals search

http://auto.somanuals.com TV manuals search

http://tv.somanuals.com