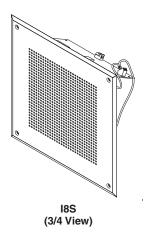
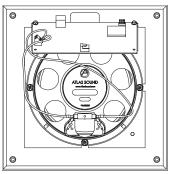
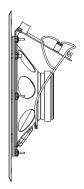


# INFORMACAST® IP COMPLIANT LOUDSPEAKER SYSTEM POWERED BY CISCO® POE NETWORK SWITCHES





I8S (Back View)



I8S (Side View)

## **FEATURES**

- Use with Berbee InformaCast® software, Cisco® POE networks & Cisco® IP Telephones to create extremely versatile paging and messaging systems
- Highly efficient 10oz dual cone loudspeaker system provides 94dB average SPL @ 1W/1M and is capable of 103dB @ 1 meter via the rated power of the internal IP addressable amplifier
- 105° dispersion in the 2kHz octave band (-6dB)
- Wide frequency response of 86Hz to 8kHz (-3dB) is perfect for speech and general messaging playback

## **APPLICATIONS**

The perfect choice for education, military/government, and large scale corporate applications, Berbee's InformaCast IP Broadcasting Solution revolutionizes communication, clock/bell and message playback functionality. It provides the capability to simultaneously send a multicast audio stream and text messages to any combination of Cisco IP phones, Atlas Sound IP speakers, and PCs. With the push of a single button on the phone or a single click from a PC, a user can send a live, recorded, or scheduled broadcast to one or more paging groups. With InformaCast compliant loudspeaker products from Atlas Sound, system designers and integrators will have the ability to deploy extremely large scale and complex paging systems over new or existing Cisco networks with the convenience of centralized administration by IT personnel.

Extreme cost savings can also be realized from the elimination of separate "stand alone" paging systems when InformaCast is utilized in education applications in conjunction with the model I8S speaker baffle system.

## **GENERAL DESCRIPTION**

Model I8S from Atlas Sound consists of a factory assembled loudspeaker/baffle with PCB amp/control board securely mounted to the rear of the baffle via concealed weld studs. The amp/control board is capable of producing 9 Watts RMS into the 8 Ohm loudspeaker with 9VDC minimum power provided by Cisco IEEE 802.3AF compliant POE switches. (local 12-18VDC PSUs may also be used instead of POE switches). Interconnection is via a board mounted female RJ-45 connector. The industry standard C10A loudspeaker used in the I8S is a dual cone 8" (205mm) loudspeaker with a 10oz (260g) ceramic magnet. It includes a curvelinear paper cone for lower harmonic distortion. The loudspeaker is also equipped with a full 1" (25mm) diameter copper voice coil with aluminum former for better heat dissipation. The 18 gauge construction of the metal baffle provides security and durability in commercial applications. The baffle is finished in neutral white electrostatic powder coat and is packaged with all necessary mounting screws.

## **ENCLOSURE IS NOT INCLUDED.** Available optional enclosures:

MODEL	DESCRIPTION
SEA-I8S	Surface mount, angled enclosure for I8S, neutral white finish
SEST-I8S	Surface mount, straight enclosure for I8S, neutral white finish
FEST-I8S	Flush mount straight enclosure for I8S, reclaimed powder coat finish

## Specifications subject to change without notice



1601 JACK MCKAY BLVD. / ENNIS, TEXAS 75119 U.S.A. TELEPHONE: (800) 876-3333 / FAX (800) 765-3435

AtlasSound.com

## ARCHITECT AND ENGINEER SPECIFICATIONS

Unit shall be Atlas Sound Model I8S. The loudspeaker system shall include factory assembled loudspeaker, IP addressable PCB amplifier/control and metal baffle. The loudspeaker shall have a 10oz (260g) ceramic magnet and a seamless cone. Frequency response range shall be 86Hz to 8kHz (-3dB). Sensitivity shall be 94dB average. Voice coil former shall be black anodized aluminum to help dissipate heat, have an impedance of 8 Ohms and a diameter of 1" (25mm). The IP addressable PCB amplifier/control shall be mounted to the rear of the loudspeaker baffle via concealed weld studs. The amplifier / control PCB shall be capable of producing 9 Watts RMS with a minimum of 9VDC power provided either locally or via Cisco IEEE 802.3AF

compliant POE switches. Interconnect shall be via female RJ-45 connector mounted to the PCB. All control functionality of the PCB amplifier shall be determined via software. The metal loudspeaker baffle overall dimensions shall be 11.5" (292mm) wide by 11.5" (292mm) tall. Baffle construction shall be of 18 gauge cold rolled steel. Finish shall be Atlas Sound neutral white electrostatic powder coat. Optional enclosures shall include models SEA-I8S surface mount angled enclosure for I8S - neutral white finish, SEST-I8S surface mount straight enclosure for I8S - neutral white finish and FEST-I8S flush mount straight enclosure for I8S - reclaimed powder coat finish.

Loudspeaker Specifications		
Speaker Size	8" (203mm)	
Power Handling	15W	
Sensitivity (SPL @ 1W/1M)	94dB	
Frequencey Response <sup>1</sup>	86Hz to 8kHz	
Dispersion <sup>2</sup>	52.5°	
Cone Material	Treated Paper	
Surround Material & Dampening	Dampened self-storage	
Flux Density	10,600 Gauss, 1.06 Tesla	
Magnet Weight	Nominal, 10oz (260g)	
Basket Material	Stamped, Plated 20 ga. CRS	
Voice Coil Diameter	1" (25mm)	
Voice Coil Material	Cooper	
Voice Coil Former Material	Black Anodized Aluminum	
Voice Coil Winding Width	0.225 (6mm)	
Top Plate Thickness	.239 (96mm)	
Weight	32oz (908g)	
Diameter &Depth	8.125 (206mm) Dia. & 2.875" (73mm) D	
Mounting Dimensions	7.625" (194mm) Bolt Circle	
1. Measured in reccomended enclosure 2. 3dB down point, 2 kHz octave band		

Microphone Specification			
Microphone Type	Omni directional subminiature electret Condenser		
Diameter	1/4" (6mm)		

Baffle Specifications		
Baffle material	18 gauge CRS	
Overall Width x Height	11.5" (292mm) Square	
Depth - Front of baffle to rear of speaker	4.21" (107mm)	
Depth - Rear of baffle to rear of speaker	4.07" (103mm)	
Color	White	

Amplifier/Controller Specifications			
Power Rating	9W RMS into $8\Omega$ load with 9VDC in		
Inputs	RJ-45 female on PCB accessable from rear of baffle		
Outputs	2 wire main ± terminated to loudspeaker		
Power Source	Cisco IEEE 802.3AF compliant POE network switches local 12-18VDC PSU		
Dimensions	4.25" (108mm) by 7.25" (184mm)		
Mounting	4 holes to weld studs on baffle (factory assembled)		
Network Control	Berbee Informacast on multicast enabled networks		

Specifications subject to change without notice



1601 JACK MCKAY BLVD. / ENNIS, TEXAS 75119 U.S.A. TELEPHONE: (800) 876-3333 / FAX (800) 765-3435

AtlasSound.com

Free Manuals Download Website

http://myh66.com

http://usermanuals.us

http://www.somanuals.com

http://www.4manuals.cc

http://www.manual-lib.com

http://www.404manual.com

http://www.luxmanual.com

http://aubethermostatmanual.com

Golf course search by state

http://golfingnear.com

Email search by domain

http://emailbydomain.com

Auto manuals search

http://auto.somanuals.com

TV manuals search

http://tv.somanuals.com