

Atlona 1 by 9 HDMI Amplifier over CAT5e/6

AT-HD19SS



User Manual

atlona.com

Download from Www.Somanuals.com. All Manuals Search And Download.

Toll free: 1-877-536-3976 Local: 1-408-962-0515



Table of Contents

	3
	3
	3
<u></u>	3
	4
	4
	4
	5
	5
· · · · · · · · · · · · · · · · · · ·	7
8	8



Introduction

The Atlona 1 by 9 HDMI Amplifier over CAT5e/6/7 is the perfect solution for those who want to display a single source on 9 or more displays using just a single Cat5e/6/7 cable for each display. The Atlona amplifier has 8 Cat5e/6/7 ports, one for each display and 1 HDMI loop out to be used for an in zone display or cascading with another AT-HD19SS. The AT-HD19SS is capable of 1080p or 1920x1200, 3D, as well as 2Channel and Mutli-channel audio.

Package Contents

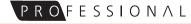
- 1 x AT-HD19SS unit
- 1 x Set of rack ears
- 1 x 5V DC power supply unit
- 1 x User manual

Features

- Extends source signal up to 40m (130ft) using a CAT5e/6/7 cable with optional receiver: AT-HDRS.
- Allows cascading with the use of additional AT-HD19SS amplifiers.
- Regenerates the HDMI signal for each connection to ensure the best quality signal
- Internal EDID and learning capability ensure compatibility with almost any source and display combination.
- 3D pass through
- Easy installation and set up
- HDCP compliant

Specifications

Bandwidth frequency 6.75 Gbps Input Ports 1 x HDMI **Output Ports** 1 x HDMI 8 x CAT5e/6/7 **Resolution outputs** Video: up to 1080p Vesa: up to 1920x1200 1.7x17.2x6.1 (inch) or 43x439x156 (mm) Dimensions (HxWxD) Weight 3.8lbs or 1.7kg Operating: 32°F to 104°F or 0°C to 40°C Temperature Storage: -4°F to 140°F or -20°C to 60°C Power consumption 13W



atlona.com



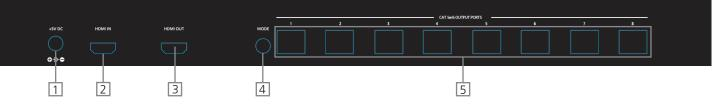
Panel Description

Front Panel



- 1. Green LED Will light up when receiving a signal from an HDMI (or DVI) source.
- 2. Red LED Will light up when receiving power.

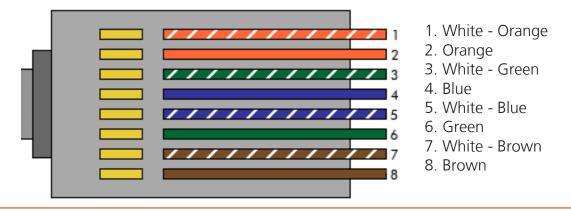
<u>Back Panel</u>



- 1. +5VDC: Connect included 5V DC power supply here
- 2. HDMI IN: Connect HDMI or DVI source here
- 3. HDMI OUT: Loop out for in zone display or cascading with another AT-HD19SS.
- 4. Mode: Change the setting to optimize EDID.
 - 0 = 1080p@60Hz, 24bit color, and up to 7.1ch output
 - 1 = 1080p@60Hz, 24bit color and 2Channel audio
 - 2 = 1080p@30Hz, 1080i@60Hz, 720p@60Hz, 24bit color and up to 7.1ch audio
 - 3 = 1080p@30Hz, 1080i@60Hz, 720p@60Hz, 24bit color and 2Channel audio
 - 4 = 1080p@60Hz, 36bit color and up to 7.1ch audio
 - 5 = 1080p@60Hz, 3D, 24bit color and 2Channel audio
 - 6 = 1080p@60Hz, 3D, 24bit color and 7.1ch audio
 - 7 = EDID Learning Mode Learns the display's EDID
 - Signal LED will blink for 10 seconds when learning EDID then go solid when complete
- 5. CAT5e/6/7 ports: Connect the CAT5e/6/7 to AT-HDRS to extend signal up to 130ft.

CAT5e/6/7 Cable

For the CAT5e/6/7 cables used in these products' set up, please be sure to use a 568B termination as pictured below.



atlona.com

P R O F E S S I O N A L



Connection and Installation





Safety Information

<u>Safeguards</u>



To reduce the risk of electric shock, do not expose this product to rain or moisture



If the wall plug does not fit into your local power socket, hire an electrician to replace your obsolete socket.



Do not modify the wall plug. Doing so will void the warranty and safety features.



This equipment should be installed near the socket outlet and the device should be easily accessible in the case it requires disconnection.

Precautions

FCC regulations state that any unauthorized changes or modifications to this equipment, not expressly approved by the manufacturer, could void the user's authority to operate this equipment.

Operate this product using only the included external power supply. Use of other power supplies could impair performance, damage the product, or cause fires.

In the event of an electrostatic discharge this device may automatically turn off. If this occurs, unplug the device and plug it back in.

Protect and route power cords so they will not be stepped on or pinched by anything placed on or against them. Be especially careful of plug-ins or cord exit points from this product.

Avoid excessive humidity, sudden temperature changes or temperature extremes.

Keep this product away from wet locations such as bathtubs, sinks, laundries, wet basements, fish tanks, and swimming pools.

Use only accessories recommended by Atlona to avoid fire, shock, or other hazards.

Unplug the product before cleaning. Use a damp cloth for cleaning and not cleaning fluid or aerosols. Such products could enter the unit and cause damage, fire, or electric shock. Some substances may also mar the finish of the product.

Never open, remove unit panels, or make any adjustments not described in this manual. Attempting to do so could expose you to dangerous electrical shock or other hazards. It may also cause damage to your AT-HD19SS. Opening the product will void the warranty.

Do not attempt to service the unit. Disconnect the product and contact your authorized Atlona reseller or contact Atlona directly.



Warranty

Atlona Technologies warrants that (a) its products (AT-HD19SS) will perform substantially in accordance with the accompanying written materials for a period of 3 years from the date of receipt and (b) that the product will be free from defects in materials and workmanship under normal use and service for a period of 3 years. In the event applicable law imposes any implied warranties, the implied warranty period is limited to 3 years from the date of receipt. Some jurisdictions do not allow such limitations on duration of an implied warranty, so the above limitation may not apply to customers that fall within those areas.

Customer Remedies

Atlona Technologies' and its suppliers' entire liability and Customer's exclusive remedy shall be, at Atlona Technologies' decision, either return of the price paid for the product, repair, or replacement of the product that does not meet this Limited Warranty and which is returned to Atlona Technologies with a copy of the Customer's receipt. This Limited Warranty is void if failure of the product has resulted from accident, abuse, misapplication, or natural occurrence. In example but not limited to: power surges (electrical storms, local power outage), dropping the product (or items on the product), contact with fluids, and physical misconduct (i.e. kicking or punching). Any replacement product will be warranted for the remainder of the original warranty period.

No other warranties

To the maximum extent permitted by applicable law, Atlona Technologies and its suppliers disclaim all other warranties, either expressed or implied, including, but not limited to, implied warranties of merchantability and fitness for a particular purpose, with regard to the product and any related written materials. This Limited Warranty gives customer specific legal rights. Customers may have other rights depending on the jurisdiction.

No liability for damages

To the maximum extent permitted by applicable law, in no event shall Atlona Technologies or its suppliers be liable for any damages arising out of the use of or inability to use this product, even if Atlona Technologies has been advised of the possibility of such damages. Such damages include but are not limited to: special, incidental, consequential, or indirect damages for personal injury, loss of business profits, business interruption, loss of business information, or any other pecuniary loss. Atlona Technologies' and its suppliers' entire liability under any provision of this agreement shall be limited to the amount actually paid by you for the product. Some Jurisdictions do not allow the exclusion or limitation of liability for consequential or incidental damage. The above limitations may not apply to you in such jurisdictional cases.

atlona.com

ΡΓΟΓΕΣΣΙΟΝΛΙ



Atlona Product Registration

Thank you for purchasing this Atlona product. - We hope you enjoy it and will take an extra few moments to register your new purchase.

Registration creates an ownership record if your product is lost or stolen and helps ensure you'll receive notification of performance issues and firmware updates.

At Atlona, we respect and protect your privacy, assuring you that your registration information is completely secure. Atlona product registration is completely voluntary and failure to register will not diminish your limited warranty rights.

To register go to: http://www.atlona.com/registration

Free Manuals Download Website <u>http://myh66.com</u> <u>http://usermanuals.us</u> <u>http://www.somanuals.com</u> <u>http://www.4manuals.cc</u> <u>http://www.4manuals.cc</u> <u>http://www.4manuals.cc</u> <u>http://www.4manuals.com</u> <u>http://www.404manual.com</u> <u>http://www.luxmanual.com</u> <u>http://aubethermostatmanual.com</u> Golf course search by state

http://golfingnear.com Email search by domain

http://emailbydomain.com Auto manuals search

http://auto.somanuals.com TV manuals search

http://tv.somanuals.com