



# Atlona HDBaseT-Lite Transmitter over Single CAT5e/6/7

AT-HDTX





# **User Manual**

Toll free: 1-877-536-3976

Local: 1-408-962-0515

atlona.com

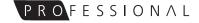




# Table of Contents

. Introduction	
. Package Contents	
8. Features	
. Specifications	
. Panel Descriptions	
a. Front Panel	
b. Rear Panel	
5. Captive Screw Connection	
•	6
8. Safety Information	<del>-</del>
,	8
,	۱ ۲

Toll free: 1-877-536-3976 Local: 1-408-962-0515





#### Introduction

Transmit up to 230ft (70m) of uninterrupted 1080p signal with the Atlona HDBaseT-Lite transmitter. With pass through support of 4Kx2K, 1920x1200, as well as Lossy & Lossless audio signals over a single CAT cable, the HDTX provides an affordable, high quality, solution for your audio/video needs

## **Package Contents**

- 1 x AT-HDTX
- 1 x 24V/1.25A DC Power Supply
- 1 x Female Captive Screw Connector
- 1 x Pair of wall/rack mount ears
- 1 x User Manual

#### **Features**

- Extends audio and visual content up to 230ft\* @ 1080p over a single CAT cable
- Supports 4Kx2K pass through
- Provides PoE (Power over Ethernet) to compatible receivers
- Lossy, and lossless multi-channel audio formats pass through (including Dolby TrueHD and DTS-HD Master Audio)
- Full 3D pass through
- HDCP compliant

## **Specifications**

Bandwidth frequency 10.2Gbps

1 x HDMI (female) Input Ports

1 x Mini USB

1 x Captive Screw (Power)

**Output Ports** 1 x RJ45

Video: up to 4Kx2K Resolution outputs

Vesa: up to 1920x1200

Distance 230ft @ 1080p over CAT6a/7

> 197ft @ 1080p over CAT5e/6 130ft @ 4Kx2K over CAT cable

Dimensions (HxWxD) 0.95 x 2.87 x 2.72 (inch) or 2.4 x 7.3 x 6.9 (mm)

0.187lbs or 0.085kg Weight

Operating: 32°F to 104°F or 0°C to 40°C Temperature

Storage: -4°F to 140°F or -20°C to 60°C

9.1W Power consumption

Toll free: 1-877-536-3976

Local: 1-408-962-0515

atlona.com



## **Panel Description**

#### Front Panel



- 1. Firmware Update Port: Use Mini USB to USB cable to connect to a Windows computer to update.
- 2. HDMI IN Port: Connect HDMI or DVI (with adapter) source here.
- 3. Yellow Link LED: Signal Indicator for the CAT5e/6/7 OUT port. LED will remain solid, unless there is an issue with the cable or signal, then it will blink.
- 4. Green Power LED: Power indicator. If plugged in light will remain solid. If LED starts blinking power is intermittent or there is a problem with the cable. If LED is off, no power is passing to the receiver (check your outlet or the power cable).

#### Back Panel



- 1. Power Port: Connect included captive screw connector and power adapter here.
- 2. CAT5e/6/7 OUT Port: Connect CAT5e/6/7 cable from here to a compatible receiver. **Ex.** *AT-HDRX* (recommended)

Toll free: 1-877-536-3976



## **Captive Screw**

Captive screw connectors are an added feature on the HD Extenders. The Captive screw connectors allow you to cut cables down to a suitable length, reducing cable clutter, and provides a more reliable connection.

#### **Connecting**

When connecting the cables to the female captive screw connector it is important that the wires be terminated correctly. The female captive screw connector (see picture A) has a contact plate at the top and must have the wires touching it for signal to pass. When wired correctly (see picture B) the signal will pass, incorrectly (see picture C) no signal will pass.

The captive screw connectors have a contact bar that is moved to compress the wire to the top contact plate. Use the screws at the top of the connector to compress the wire against the contact plate.



Turn the screws clockwise to raise the contact bar to the upper contact plate and hold the wires in place.





Turn the screws counter clockwise to lower the contact bar to release the wires.








For your convenience the cables do not come pre-terminated. The power cable (picture 1), will have wires exposed. Each wire is encased in a different colored cover. A female captive screw connector for power is included (see picture 2).





To ensure the power cable isn't too long, a captive screw connector has been included. The pin out (see picture 3) and the wire configuration (see picture 4 and 5) are shown below.









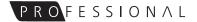
Toll free: 1-877-536-3976



## **Connection and Installation**



Toll free: 1-877-536-3976





## **Safety Information**

### <u>Safeguards</u>



To reduce the risk of electric shock, do not expose this product to rain or moisture



Do not modify the wall plug. Doing so will void the warranty and safety features.



If the wall plug does not fit into your local power socket, hire an electrician to replace your obsolete socket.



This equipment should be installed near the socket outlet and the device should be easily accessible in the case it requires disconnection.

#### **Precautions**

FCC regulations state that any unauthorized changes or modifications to this equipment, not expressly approved by the manufacturer, could void the user's authority to operate this equipment.

Operate this product using only the included external power supply. Use of other power supplies could impair performance, damage the product, or cause fires.

In the event of an electrostatic discharge this device may automatically turn off. If this occurs, unplug the device and plug it back in.

Protect and route power cords so they will not be stepped on or pinched by anything placed on or against them. Be especially careful of plug-ins or cord exit points from this product.

Avoid excessive humidity, sudden temperature changes or temperature extremes.

Keep this product away from wet locations such as bathtubs, sinks, laundries, wet basements, fish tanks, and swimming pools.

Use only accessories recommended by Atlona to avoid fire, shock, or other hazards.

Unplug the product before cleaning. Use a damp cloth for cleaning and not cleaning fluid or aerosols. Such products could enter the unit and cause damage, fire, or electric shock. Some substances may also mar the finish of the product.

Never open, remove unit panels, or make any adjustments not described in this manual. Attempting to do so could expose you to dangerous electrical shock or other hazards. It may also cause damage to your AT-HDTX. Opening the product will void the warranty.

Do not attempt to service the unit. Disconnect the product and contact your authorized Atlona reseller or contact Atlona directly.

Toll free: 1-877-536-3976

Local: 1-408-962-0515

atlona.com





## Warranty

## Limited Warranty

Atlona Technologies warrants that (a) its products (AT-HDTX) will perform substantially in accordance with the accompanying written materials for a period of 3 years from the date of receipt and (b) that the product will be free from defects in materials and workmanship under normal use and service for a period of 3 years. In the event applicable law imposes any implied warranties, the implied warranty period is limited to 3 years from the date of receipt. Some jurisdictions do not allow such limitations on duration of an implied warranty, so the above limitation may not apply to customers that fall within those areas.

## **Customer Remedies**

Atlona Technologies' and its suppliers' entire liability and Customer's exclusive remedy shall be, at Atlona Technologies' decision, either return of the price paid for the product, repair, or replacement of the product that does not meet this Limited Warranty and which is returned to Atlona Technologies with a copy of the Customer's receipt. This Limited Warranty is void if failure of the product has resulted from accident, abuse, misapplication, or natural occurrence. In example but not limited to: power surges (electrical storms, local power outage), dropping the product (or items on the product), contact with fluids, and physical misconduct (i.e. kicking or punching). Any replacement product will be warranted for the remainder of the original warranty period.

### No other warranties

To the maximum extent permitted by applicable law, Atlona Technologies and its suppliers disclaim all other warranties, either expressed or implied, including, but not limited to, implied warranties of merchantability and fitness for a particular purpose, with regard to the product and any related written materials. This Limited Warranty gives customer specific legal rights. Customers may have other rights depending on the jurisdiction.

## No liability for damages

To the maximum extent permitted by applicable law, in no event shall Atlona Technologies or its suppliers be liable for any damages arising out of the use of or inability to use this product, even if Atlona Technologies has been advised of the possibility of such damages. Such damages include but are not limited to: special, incidental, consequential, or indirect damages for personal injury, loss of business profits, business interruption, loss of business information, or any other pecuniary loss. Atlona Technologies' and its suppliers' entire liability under any provision of this agreement shall be limited to the amount actually paid by you for the product. Some Jurisdictions do not allow the exclusion or limitation of liability for consequential or incidental damage. The above limitations may not apply to you in such jurisdictional cases.

Toll free: 1-877-536-3976





## **Atlona Product Registration**

Thank you for purchasing this Atlona product. - We hope you enjoy it and will take an extra few moments to register your new purchase.

Registration creates an ownership record if your product is lost or stolen and helps ensure you'll receive notification of performance issues and firmware updates.

At Atlona we respect and protect your privacy, assuring you that your registration information is completely secure. Atlona product registration is completely voluntary and failure to register will not diminish your limited warranty rights.

To register go to: <a href="http://www.atlona.com/registration">http://www.atlona.com/registration</a>

Toll free: 1-877-536-3976

Download from Www.Somanuals.com. All Manuals Search And Download.

Local: 1-408-962-0515

Free Manuals Download Website

http://myh66.com

http://usermanuals.us

http://www.somanuals.com

http://www.4manuals.cc

http://www.manual-lib.com

http://www.404manual.com

http://www.luxmanual.com

http://aubethermostatmanual.com

Golf course search by state

http://golfingnear.com

Email search by domain

http://emailbydomain.com

Auto manuals search

http://auto.somanuals.com

TV manuals search

http://tv.somanuals.com