

# **7 AVR XMEGA**

8/16-bit High Performance Low Power Flash Microcontrollers

Atmel® introduces the XMEGA™ - a brand new AVR® microcontroller. With the same acclaimed characteristics as the established AVR devices, the XMEGA operates from just 1.6 volt with up to 32 MIPS at 32 MHz.

Time critical real-time and interrupt driven applications become safer, more responsive, and predictable with XMEGA. AVR XMEGA features a CPU independent Event System, DMA controller, and Multilevel Interrupt Controller. With multiple time bases, extreme communication bandwidth and special features like Cryptography support, XMEGA is number one for demanding 8- and 16-bit embedded applications. At the same time XMEGA's 2nd generation picoPower™ technology with only 100 nA sleep current is the best choice for battery operated and energy critical applications.

#### XMEGA features

- Innovative Event System for fast, CPU independent inter-peripheral communication
- ▶ 4-channel DMA Controller boosts MCU performance
- ▶ 100% predictable timing
- ► High-speed 12-bit ADC and DAC
- ► Fast AES and DES crypto engine
- ➤ 2nd generation of picoPower technology

AVR XMEGA microcontrollers are the perfect solution for a wide range of applications:

- Industrial control Climate control
- Hand-held battery
- Factory automation
- ZigBee®
- Power tools
- Sensors
- Motor control
- HVAC
- Wireless encryption
- Networking
- Metering
- Optical transceivers
- Medical applications
- Alarm systems
- White goods



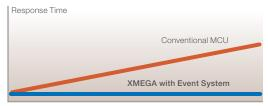
## The Complete Microcontroller - XMEGA

Atmel's AVR has grown to become the preferred MCU for demanding embedded projects<sup>[1]</sup>. With the brand new XMEGA operating from only 1.6 volts with speeds up to 32 MHz, designers now get even more performance and low power capabilities. With an impressive list of features and a drastically increased peripheral throughput, the CPU can spend less time handling peripherals and even more time in sleep mode.



#### **Event System**

Like a reflex in the human body, the innovative XMEGA Event System enables inter-peripheral communication without CPU or DMA usage. This ensures 100% predictable and short response time. Up to 8 simultaneous events or interrupt conditions in the peripherals can automatically start actions in other peripherals.



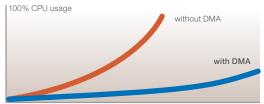
Application complexity

#### Real 12-bit ADC and DAC

For high analog accuracy the XMEGA features high-speed 12-bit analog peripherals. Capable of up to 2 Msps, XMEGA's ADCs deliver the fastest sample rate and most accurate result compared to conventional MCUs. Since XMEGA also features two 12-bit digital-to-analog converters (DAC) with up to 1 Msps and four advanced analog comparators, XMEGA microcontrollers have leading analog integration.

#### **DMA Controller**

A 4-channel DMA Controller enables fast, CPU independent data transfer that significantly boosts performance. The DMA Controller in XMEGA handles transfers between all combinations of data memories and peripherals. The AVR CPU register file and multiple bus layers ensures that



Communication rate

the data bus is always accessible for the XMEGA DMA Controller.

#### **Programmable Multilevel Interrupt Controller**

All peripherals have software selectable interrupt levels and different interrupt vectors. Important interrupts are executed immediately and tasks are prioritized with minimum latency.

#### **Performance Peripherals**

XMEGA is packed with new, improved peripherals including:

- multiple analog comparators
- several 16-bit Timer/Counters with 8 unique time bases
- multiple USARTs, TWIs and SPIs
- IrDA®
- Fast AES and DES crypto engine.

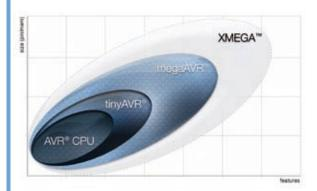
#### Second Generation picoPower

Atmel's picoPower technology have proven to be the industry leader in low power designs. With the 2<sup>nd</sup> generation picoPower technology, XMEGA MCUs run a Real-Time Counter, Watchdog Timer and Brown-out Detector with only 2 µA current consumption. The XMEGA also



incorporates true 1.6 volt operation and elements like dynamic clock switching, and frequency scaling for optimal power management.

# **XMEGA – Extreme Compatibility**



XMEGA uses the same instruction set as existing AVR products, and code can easily be reused. Compilers and development tools platforms are the same for all AVR microcontrollers.

All XMEGA family members are pin and 100% code compatible. Designers can easily reuse both source and binary code in all projects when different XMEGA devices are used. This significantly reduces development effort and time to market.

## The XMEGA Product Range

All XMEGA devices operate from 1.6 to 3.6 volts and up to 32 MHz. The first XMEGA devices range from 44 to 100 pins and from 16 to 384 KB of Flash memory.

Product lea	Stati	J5 (0)	A CONTRACTOR OF THE PROPERTY O		STES NA	O O NATIONAL PROPERTY OF THE P	Chart	TO CHE	10 10	(%)	SH THE	A Child	No. political po	Z.M	No. of Parties of the	S. S		Aug.	Court	Apriles Supposed in the Control of t
ATxmega64A1	ı	64	4	2	4	4	8	Υ	78	8	24	Υ	4	4	8	2x8	2x2	4	Υ	TQFP100, BGA100
ATxmega128A1	- 1	128	8	2	8	4	8	Υ	78	8	24	Υ	4	4	8	2x8	2x2	4	Υ	TQFP100, BGA100
ATxmega192A1	F	192	8	2	4	4	8	Υ	78	8	24	Υ	4	4	8	2x8	2x2	4	Υ	TQFP100, BGA100
ATxmega256A1	F	256	8	4	16	4	8	Υ	78	8	24	Υ	4	4	8	2x8	2x2	4	Υ	TQFP100, BGA100
ATxmega384A1	F	384	8	4	32	4	8	Υ	78	8	24	Υ	4	4	8	2x8	2x2	4	Υ	TQFP100, BGA100
ATxmega64A3	F	64	4	2	4	4	8	Υ	50	7	22	Υ	4	2	7	2x8	1x2	4	Υ	TQFP64, QFN/MLF64
ATxmega128A3	F	128	8	2	8	4	8	Υ	50	7	22	Υ	4	2	7	2x8	1x2	4	Υ	TQFP64, QFN/MLF64
ATxmega192A3	F	192	8	4	16	4	8	Υ	50	7	22	Υ	4	2	7	2x8	1x2	4	Υ	TQFP64, QFN/MLF64
ATxmega256A3	F	256	8	4	16	4	8	Υ	50	7	22	Υ	4	2	7	2x8	1x2	4	Υ	TQFP64, QFN/MLF64
ATxmega16A4	F	16	4	1	2	4	8	Υ	36	5	16	Υ	2	2	5	1x12	1x2	2	Υ	TQFP44, QFN/MLF44
ATxmega32A4	F	32	4	2	4	4	8	Υ	36	5	16	Υ	2	2	5	1x12	1x2	2	Υ	TQFP44, QFN/MLF44
ATxmega64A4	F	64	4	2	4	4	8	Υ	36	5	16	Υ	2	2	5	1x12	1x2	2	Υ	TQFP44, QFN/MLF44
ATxmega128A4	F	128	8	2	8	4	8	Υ	36	5	16	Υ	2	2	5	1x12	1x2	2	Υ	TQFP44, QFN/MLF44

a) All XMEGA devices have Event System channels, and temperature range from -40°C to +85°C. b) F: Future product, I: Device under Introduction.

Samples can be ordered from Atmel sales or distribution channels



c) 32MHz, 2MHz and 32kHz calibrated RC oscillators.
d) Pb-free packaging alternative, complies to the European Directive for Restriction of Hazardous Substances (RoHS directive). Also Halide free and fully Green.

# ANR MEGA

#### **EXTREME PERIPHERALS**



## **XMEGA** tools

XMEGA is supported by the easy-to-use tool chain already existing for AVR devices.

#### **AVR Studio**

Download the free AVR Studio<sup>®</sup> and start writing and debugging code instantly! The Integrated Development Environment provides an easy-to-use human interface for XMEGA development. AVR Studio includes a free simulator and assembler as well as the user fron-end for all Atmel AVR tools.

#### JTAGICE mkll

The JTAGICE mkll is a powerful development tool for On-Chip Debugging of all AVR micro-controllers with PDI, JTAG or debugWire interface.

#### **STK®600**

Together with AVR Studio the STK600 starter kit provides a complete programming and development system. All AVRs and future XMEGA parts are supported.

## **XMEGA Third Party Products**

IAR Embedded workbench for AVR also supports XMEGA. A free evaluation version is available from www.iar.com.

The Micrium uC OS-II real time kernel port for XMEGA and ATxmega128A1 is available from www.micrium.com.

XMEGA is also supported by the free WinAVR GCC compiler.

#### **XMEGA Documentation**

Complete device and module documentation is available from the XMEGA homepage. A comprehensive collection of free application examples and source code for all XMEGA peripherals facilitates development and reduce time to market.

Support center: http://support.atmel.no

# Get all about XMEGA here: www.atmel.com/xmega

Disclaimer: The information in this document is provided in connection with Atmel products. No license, express or implied, by estoppel or otherwise, to any intellectual property right is granted by this document or in connection with the sale of Atmel products. EXCEPT AS SET FORTH IN ATMEL'S TERMS AND CONDITIONS OF SALES LOCATED ON ATMEL'S WEB SITE, ATMEL ASSUMES NO LIABILITY WHATSOEVER AND DISCLAIMS ANY EXPRESS, MIRPLED WARRANTY OF MEDICATION TO ITS PRODUCTS INCLUDING, BUT NOT LIMITED TO, THE INTELPED WARRANTY OF MEDICATATION THE PROPOSE, OR NON-INFRINGEMENT. IN NO EVENT SHALL ATMEL BE LIABLE FOR ANY DIRECT, INDIRECT, CONSEQUENTIAL, PUNITIVE, SPECIAL OR INCIDENTAL DAMAGES INCLUDING, WITHOUT LIMITATION, DAMAGES FOR LOSS AND PROFITS, BUSINESS INTERPULPION, OR LOSS OF INFORMATION, AND INSIDED OF THE USE OR IN NABILITY TO USE THIS ATTABLE. HAS BEEN ADMISSED OF THE POSSIBILITY OF SUCH DAMAGES, Atmel makes no epresentations or warrantees with respect to the accuracy or completeness of the contents of this document and reserves the right to make changes to specifications and product descriptions at any time without notice. Atmel does not make any commitment to update the information contained herein. Unless specification, provided otherwise, Atmel products are not suitable for, and shall not be used in, automotive applications. Atmel's products are not intended, authorized, or warranteed for use as components in applications intended to support or sustain life.

## Headquarters

**Atmel Corporation** 

2325 Orchard Parkway San Jose, CA 95131, USA Tel: 1(408) 441-0311 Fax: 1(408) 487-2600

## International

Atmel Asia
Room 1219

Chinachem Golden Plaza 77 Mody Road Tsimhatsui East Kowloon Hong Kong Tel: (852) 2721-9778 Fax: (852) 2722-1369

#### Atmel Europe

Le Krebs 8, Rue Jean-Pierre Timbaud BP 309, 78054 Saint-Quentin-en-Yvelines Cedex France Tel: (33) 1-30-60-70-00 Fax: (33) 1-30-60-71-11

#### Atmel Japan

9F, Tonetsu Shinkawa Bldg. 1-24-8 Shinkawa Chuo-ku, Tokyo 104-0033 Japan

Tel: (81) 3-3523-3551 Fax: (81) 3-3523-7581

## Literature Requests

www.atmel.com/literature

#### Website

www.atmel.com

# © 2008 Atmel Corporation. All rights reserved.

Atmel®, logo and combinations thereof, AVR®, AVR Studio®, "Everywhere You Are®", STK® and others are registered trademarks, picoPower™ "XMEGA™ and others are trademarks of Atmel Corporation or its subsidiaries. Other terms and product names may be trademarks of others.

Rev.: 7925B-AVR-03/08/10M



Free Manuals Download Website

http://myh66.com

http://usermanuals.us

http://www.somanuals.com

http://www.4manuals.cc

http://www.manual-lib.com

http://www.404manual.com

http://www.luxmanual.com

http://aubethermostatmanual.com

Golf course search by state

http://golfingnear.com

Email search by domain

http://emailbydomain.com

Auto manuals search

http://auto.somanuals.com

TV manuals search

http://tv.somanuals.com