

# Installation Instructions Electric Heating Solid-State Relay



## **Application**

The RT850 Solid State Relay is designed to control a line-voltage resistive load from a 24 VAC control signal or from signal sources of 4 to 32 VDC. It can be used with fast-commuting thermostat (e.g. cycles of 15 seconds).

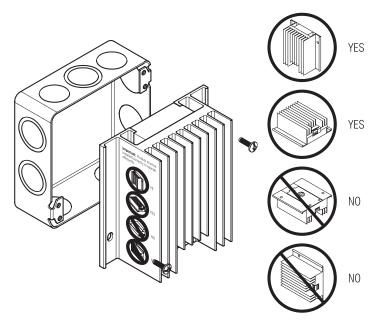
The RT850 is compatible with both mechanical and 2-wire or 3-wire electronic thermostats (with or without batteries).



#### Installation

The RT850 must be mounted on a 4" x 4" electrical box.

**WARNING:** The relay must be mounted so the heat sink fins are vertical or facing upwards. You should also provide space above the heat sink for warm air to escape. Disregarding this warning may result in improper operation of the relay. Refer to the diagram below for correct mounting guidelines.

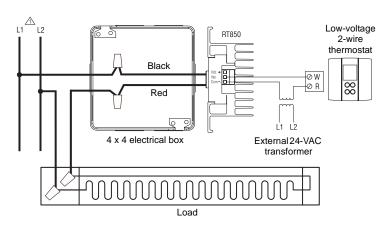


- All wiring must comply with national and local electrical code regulations.
- ▶ The installation should be carried out by an electrician.
- Disconnect power before the installation to prevent electrical shock.
- Perform the wiring as per figures 1 and 2.
- Secure the relay to the electrical box.
- Apply power to the heating system.
- Verify the installation by increasing the setpoint temperature at the thermostat to activate the relay (the LED on the relay should light up).



## **Typical Wiring Diagrams**

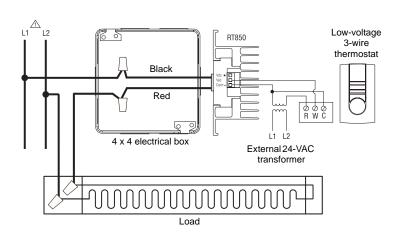
**WARNING:** In the following wiring diagrams, the relay is illustrated sideways for the purpose of showing the terminal wiring. Refer to installation section for proper positioning of the relay.



1

You must provide an overload protection and disconnect as required.

Figure 1: Connection to a 2-wire low voltage thermostat using a 24-VAC control signal



1

You must provide an overload protection and disconnect as required.

Figure 2: Connection to a 3-wire low voltage thermostat using a 24-VAC control signal



## **Electrical Specifications**

Voltage	100 to 347 VAC
Resistive load	23 A
Control signal (nominal)	AC: 24 V / 32 mA DC: 4 to 32 V / 16 mA
Guaranteed OFF signal	5 VAC 2 VDC

Ambient operating temp.: -4°F to 140°F (-20°C to 60°C) Ambient storage: -40°F to 175°F (-40°C to 80°C)

Humidity limits: 0 to 95% non-condensing

Net weight: 15.3 oz. (434 g) Terminal wire size: 12 AWG

Certification: բ(Սլ)սո



### **Technical Assistance**

If you have any questions on the product installation or operation, contact us at:

705 Montrichard Avenue Saint-Jean-sur-Richelieu, Quebec J2X 5K8 Canada

Tel.: (450) 358-4600 Toll-free: 1-800-831-AUBE Fax: (450) 358-4650

Email: aube.service@honeywell.com

For more information on our products, go to www.aubetech.com



### Warranty

AUBE warrants this product, excluding battery, to be free from defects in the workmanship or materials, under normal use and service, for a period of three (3) years from the date of purchase by the consumer. If at any time during the warranty period the product is determined to be defective or malfunctions, AUBE shall repair or replace it (at AUBE's option).

If the product is defective,

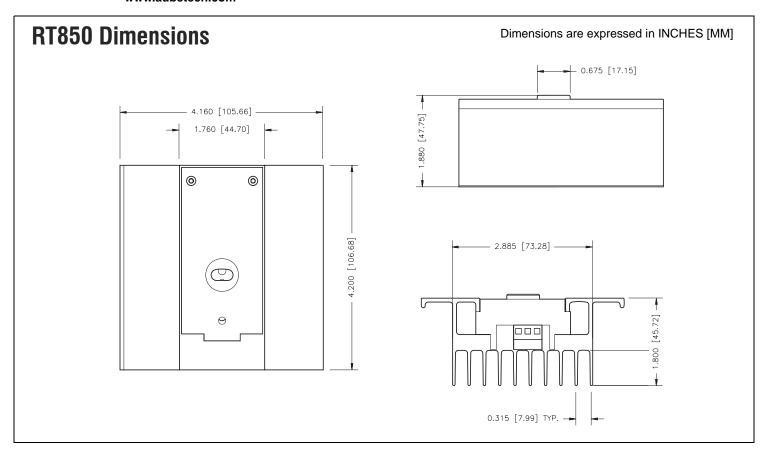
- return it, with a bill of sale or other dated proof of purchase, to the place from which you purchased it, or
- (ii) contact AUBE. AUBE will make the determination whether the product should be returned, or whether a replacement product can be sent to you.

This warranty does not cover removal or reinstallation costs. This warranty shall not apply if it is shown by AUBE that the defect or malfunction was caused by damage which occurred while the product was in the possession of a consumer.

AUBE's sole responsibility shall be to repair or replace the product within the terms stated above. AUBE SHALL NOT BE LIABLE FOR ANY LOSS OR DAMAGE OF ANY KIND, INCLUDING ANY INCIDENTAL OR CONSEQUENTIAL DAMAGES RESULTING, DIRECTLY OR INDIRECTLY, FROM ANY BREACH OF ANY WARRANTY, EXPRESS OR IMPLIED, OR ANY OTHER FAILURE OF THIS PRODUCT. Some provinces, states or regions do not allow the exclusion or limitation of incidental or consequential damages, so this limitation may not apply to you.

THIS WARRANTY IS THE ONLY EXPRESS WARRANTY AUBE MAKES ON THIS PRODUCT. THE DURATION OF ANY IMPLIED WARRANTIES, INCLUDING THE WARRANTIES OF MERCHANTABILITY AND FITNESS FOR A PARTICULAR PURPOSE, IS HEREBY LIMITED TO THE THREE-YEAR DURATION OF THIS WARRANTY. Some provinces, states or regions do not allow limitations on how long an implied warranty lasts, so the above limitation may not apply to you.

This warranty gives you specific legal rights, and you may have other rights which vary according to the province, state or region.



Free Manuals Download Website

http://myh66.com

http://usermanuals.us

http://www.somanuals.com

http://www.4manuals.cc

http://www.manual-lib.com

http://www.404manual.com

http://www.luxmanual.com

http://aubethermostatmanual.com

Golf course search by state

http://golfingnear.com

Email search by domain

http://emailbydomain.com

Auto manuals search

http://auto.somanuals.com

TV manuals search

http://tv.somanuals.com