

PB130-024T

Installation Instructions

24 V Low Voltage Power Base

Introduction

The PB130-024T power base is designed to power a TH13X Series control module. This low voltage power base can be used to drive a line voltage load using a relay or connect directly to equipment (such as a hot water system) using a 24 V signal.

Although the PB130-024T is compatible with most relays, it has been optimized for use with an Aube relay. Aube offers triac relays (SSR) such as the RT850 and RT850T (with built-in 24 V transformer), and electromechanical relays such as the RC840 and RC840T (with builtin 24 V transformer).

Installation Guidelines

Cut power to the heating system at the main power panel to avoid electrical shock. Installation should be carried out by an

- For a new installation, choose a location about 5 ft. (1.5 m) above the floor.
- The thermostat should be installed facing the heating system and on an inside wall.
- Avoid locations where there are air drafts (top of staircase, air outlet), dead air spots (behind a door), direct sunlight or concealed chimneys or stove pipes.

RT850T RFL AY -⊘ C WITH RUILT-IN $C \bigcirc$ W W Ø 0 24 V TRANSFORMER 0 R Ø S SFRVICE PB130-024T PANEL BLUE RED BI ACK BASEBOARD

Figure 2: Multiple units

Figure 1: Single unit

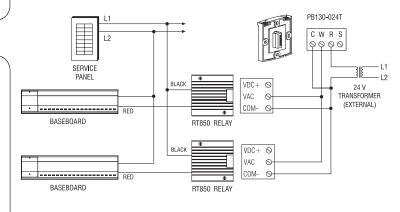
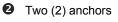


Figure 3: Single unit, relay inside baseboard

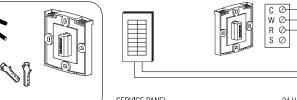
PB130-024T

Included Parts





Two (2) mounting screws

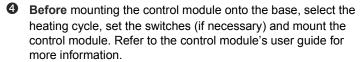


NOTE: The RC840T relay with built-in 24 V transformer is also available.

Installation Steps

Connect the base. See the typical wiring diagrams.

- a) Electric heating (figures 1, 2 and 3)
- Connect the base to the relay:
 - Use a relay with a built-in 24 V transformer or
 - Use a relay and an external 24 V transformer.
- · Connect the relay to the load (see relay's instructions).
- b) Hot water heating (figure 4)
- Connect the base to the 24 V valve of the water heating system.
- For a floor heating installation, connect the floor sensor between the S and R terminals.
- Push the excess wire into the wall and secure the base using the provided screws and wall anchors.



Once the control module is configured (switches) and installed, return power to the heating system.

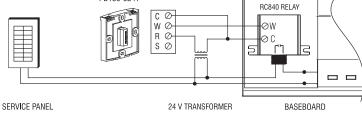


Figure 4: Connection to a water heating valve-

SERVICE PANEL PB130-024T w Ø-0 24 V TRANSFORMER WATER HEATING VALVE

AUBE TECHNOLOGIES INC. TWO (2) YEAR LIMITED WARRANTY

This product is guaranteed against workmanship defects for a two-year period following the initial date of purchase. During this period, AUBE Technologies Inc. will repair or replace, at our option and without charge, any defective product which has been used under normal conditions.

The warranty does not cover delivery costs and does not apply to products poorly installed or randomly damaged following installation. This warranty cancels and replaces any other manufacturer's express or implied warranty as well as any other company

AUBE Technologies Inc. cannot be held liable for related or random damages following the installation of this product. The defective product as well as the purchase invoice must be returned to the place of purchase or mailed, prepaid and insured, to the following address.

Technical Specifications

Maximum load: 0.5 A / 24 VAC

Operating temperature: 32°F to 122°F (0°C to 50°C)

Storage: -4°F to 122°F (-20°C to 50°C)

Size (H • W • D): 2.94 x 2.94 x 0.53 in. (74.6 x 74.6 x 13.3 mm)

Wire gauge: 14 to 22 AWG

If you have any questions concerning the PB130-024T low voltage power base, call our technical support team at:



Saint-Jean-sur-Richelieu



Quebec, Canada J2X 5K8

10 rue Ampère 95500 Gonesse France

Tel.: (450) 358-4600 Toll Free: 1-800-831-AUBE Fax: (450) 358-4650

33 (0) 1 34 07 99 00 33 (0) 1 34 07 99 19

Email: service@aubetech.com advaube@comintes.com For more information on our products, visit us at: www.aubetech.com

14/11/2003 400-130-002-B

-⊘lc

0 W

0 R

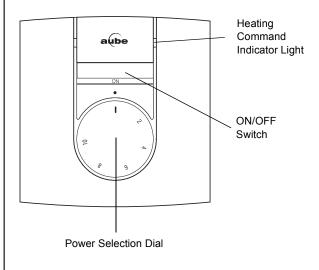
--⊘| s



Regulator TH131-R

User Guide

Control Module



Introduction

Thank you for choosing Aube's TH131-R regulator.

The TH131-R is specially designed to control an electric floor heating installation, a baseboard or a convector.

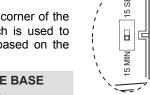
The TH131-R regulator operates like a dimmer switch to allow you to easily adjust the amount of power sent to your heating system.

This control module can be used with a line voltage power base (230 V European models) or a low voltage power base (24 V) combined with an electromechanical or triac



Configure the Switch

Located in the lower-right corner of the control module, this switch is used to select the heating cycle based on the power base.



230 V LINE VOLTAGE BASE **ALWAYS 15 minutes**

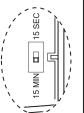
- 24 V LOW VOLTAGE BASE
 - 15 MIN

Use with a triac or electromechanical relay. Recommended for mechanical actuated system (water heating using a solenoid valve, etc.) or a fan-forced heater.

 15 SEC Use only for installations with SSR TRIAC relay. Recommended for electric heating (baseboards, convectors, etc.).

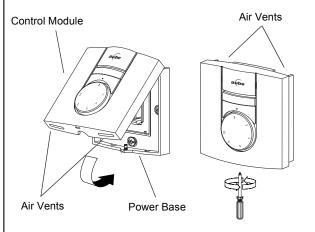
ON/OFF Switch

The TH131-R is equipped with an ON/OFF switch making it possible to turn off the regulator when its use is not required (e.g. summer).



Install the Control Module

Align the bracket tabs on the control module with the holes located on the power base and secure using the



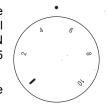
NOTE: Keep the regulator's air vents clean and free from obstructions.

NOTE: The screw cannot be removed completely.

Operation

The TH131-R regulator operates on perpetual 15-minute or 15-second heating cycles.

For example (15-minute cycles), if the dial is set halfway, the system will heat for 50% of the cycle; it will be ON for 7.5 minutes and OFF for 7.5 minutes.



Below is a detailed table of the cycle duration based on the dial's position:

Position and equivalent %	I 0%	2 20%	4 40%	6 60%	8 80%	10 100%
ON	0 min	3 min	6 min	9 min	12 min	15 min
OFF	15 min	12 min	9 min	6 min	3 min	0 min

NOTE: Depending on the power base used, the heating cycles can be 15 seconds or 15 minutes.

Technical Specifications

Model: TH131-R

Setting Range: from 0 to 100%

Storage: -4°F to 120°F (-20°C to 50°C) Heating cycles: 15-minute or 15-second

Size (H/W/D): 3,1 x 3,1 x 0,64 in. (78,9 x 78,9 x 16,3 mm)

Available Relays

Electric Heating Solid State Relay:

RT850 this model handles 100 to 347 V.

RT850T this model has a built-in 24 V transformer and is available in 240, 277 and 347 V.

Electric Heating Electromechanical Relays:

RC840 this model handles 120 to 347 V.

RC840T this model has a built-in 24 V transformer and is available in 240, 277 and 347 V.

Warranty

AUBE TECHNOLOGIES INC. TWO (2) YEAR LIMITED WARRANTY

This product is guaranteed against workmanship defects for a two-year period following the initial date of purchase.

During this period, AUBE Technologies Inc. will repair or replace, at our option and without charge, any defective product which has been used under normal conditions.

The warranty does not cover delivery costs and does not apply to products poorly installed or randomly damaged following installation.

This warranty cancels and replaces any other manufacturer's express or implied warranty as well as any other company commitment. AUBE Technologies Inc. cannot be held liable for related or random damages following the installation of this product.

The defective product as well as the purchase invoice must be returned to the place of purchase or mailed, prepaid and insured, to the nearest address.

Service

If you have any questions concerning the TH131-R regulator, call our technical support team at:







705 Montrichard Saint-Jean-sur-Richelieu (Quebec) Canada J2X 5K8

10 rue Ampère 95500 Gonesse France

Tel.: (450) 358-4600

33 (0) 1 34 07 99 00 33 (0) 1 34 07 99 19

(450) 358-4650

1-800-831-AUBE

service@aubetech.com

advaube@comintes.com

For more information on our products, visit us at www.aubetech.com

19/12/03 400-131-008-A

Free Manuals Download Website

http://myh66.com

http://usermanuals.us

http://www.somanuals.com

http://www.4manuals.cc

http://www.manual-lib.com

http://www.404manual.com

http://www.luxmanual.com

http://aubethermostatmanual.com

Golf course search by state

http://golfingnear.com

Email search by domain

http://emailbydomain.com

Auto manuals search

http://auto.somanuals.com

TV manuals search

http://tv.somanuals.com