
Auralex® pArtScience™ Products:






















AudioTile™ Shockwave™






SpaceArrays™

SpaceCouplers™

For additional Auralex® Total Sound Control® products
Visit www.Auralex.com





Installation Guidelines

Thank you for purchasing pArtScience™ SpaceArray™, the next generation of acoustical treatments from Auralex® Acoustics. Designed by Russ Berger, pArtScience SpaceArray diffusors evenly and randomly disperse sound waves to provide a consistent acoustical environment in any room. Unlike other high-end diffusors, the SpaceArray employs a quasi-random array using state of-the-art engineering techniques, and carefully selected, high-quality materials for superior sound diffusion.

- ★ Outstanding Performance: Eliminates flutter echoes and other acoustical anomalies without removing acoustical energy from the space.
- ★ Quasi-Random Array: Randomization of reflections evenly distributes sound in a space, taking the guesswork out of microphone placement and mixing. It just sounds better!
- Modular: 2' by 2' panels used in a variety of applications and placement options, including "T-Bar" grids.
- * Easy Installation: Strong and lightweight, can be mounted in minutes on the wall or ceiling.
- ★ Beautiful Solid Wood Construction: Widely used for musical instruments and decorative finishes for over 1000 years, Paulownia wood has one of the highest strength-to-weight ratios of any wood in the world.

Most spaces can benefit from the introduction of properly designed and located diffusion; only the quantity and placement varies. Diffusion has been successfully implemented in studios, control rooms, concert halls, gymnasiums, meeting rooms, sanctuaries, and more. The proper balance of diffusive and absorptive surfaces varies with room size and function, so your dealer or **Auralex** representative will be glad to assist you in choosing the proper type and quantity of diffusors and can advise you as to the best location for the devices in your particular space.

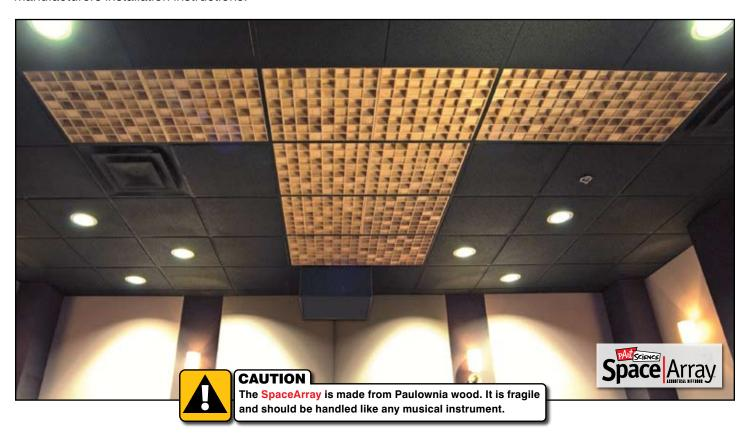
Feel free to contact an Auralex Application Specialist via email at appsupport@auralex.com or call 1-800-95-WEDGE. For best results, fill out a Personalized Room Analysis Form (http://www.auralex.com/pcf/) before calling so the application specialist can properly assist you.

Thank you for Purchasing Auralex® Total Sound Control® Products



SpaceArray[™] **Dropped Ceiling T-Bar Grid Mounting**

The **SpaceArray** drops into place easily in any 2'x2' ceiling grid system. To install a grid system, please refer to the manufacturers installation instructions.



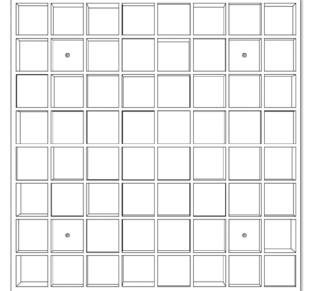
SpaceArray[™] **Wall Mounting**

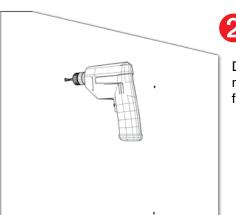
Wall Mounting Components:	
(4) Paulownia Wood Well Covers	(4) Foam Spacers

Tools Needed	
1	Drill
4	3" or 4" Wood Screws
1	Screwdriver
1	Carpenters Level

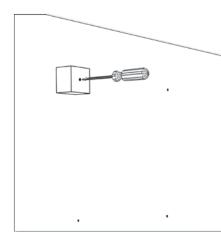


Position
SpaceArray in
desired location.
Use a level if
needed.
Mark the location
for pilot holes.





Drill pilot holes at marked location from Step 1.



Attach Foam Spacers to wall using screws.

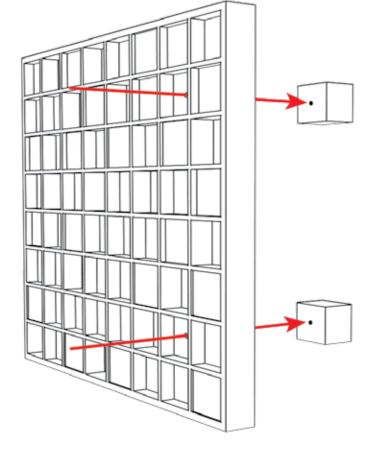
Caution: Do not overtighten.



Position SpaceArray in proper location over Foam Spacers.

Press firmly into place.







Insert Paulownia wood well covers to hide the screw holes.



TID

Do not force well cover into well. If necessary, sand the well cover edges to ensure a proper fit.







Free Manuals Download Website

http://myh66.com

http://usermanuals.us

http://www.somanuals.com

http://www.4manuals.cc

http://www.manual-lib.com

http://www.404manual.com

http://www.luxmanual.com

http://aubethermostatmanual.com

Golf course search by state

http://golfingnear.com

Email search by domain

http://emailbydomain.com

Auto manuals search

http://auto.somanuals.com

TV manuals search

http://tv.somanuals.com