



Whole Roasted Beef Tenderloin with Potatoes and Onion Soffrito

Beef Tenderloin

Ingredients: (2) 8 oz pcs of Beef Tenderloin

Kosher Salt/Black Pepper 1 tsp Extra Virgin Olive Oil

Directions: Preheat a medium cast iron skillet in

the IL Forno at 550°F. Season (2) 8 oz pieces of beef tenderloin with kosher salt & black pepper. Place 1 tsp extra virgin olive oil in cast iron

pan and place beef tenderloin in the skillet. Cook for 6 minutes and turn continuing process for 10 minutes. Desired temperature is medium. Once beef tenderloins have reached desired temperature allow to rest for 3 minutes.

Potatoes & Onions Sofrito

Ingredients: 1 cup Potatoes (diced)

Kosher Salt/Black Pepper 1 tsp Extra Virgin Olive Oil 1/2 cup Garlic Cloves

1 Large Onion (Sliced - 1/4 slices, then separated)

Preheat a medium skillet in the oven. Add in 1 cup of diced potatoes, ½ cup of garlic cloves, onions, and the Directions:

olive oil. Season with kosher salt and pepper. Bake in IL Forno for 25 minutes at 500°F. The potatoes should come

out brown and crisp and the onions should be caramelized.

Whole Chicken & Roasted Fingerling Potatoes & Garlic

Chicken

Ingredients: 3-4 lb Chicken Fryer

Kosher Salt/Black Pepper

Directions: Season with kosher salt & black pepper.

Place in an open roasting pan for 25-30 minutes at 500-550°F rotating through hot spots in the IL Forno until all juices

run clear.



Potatoes & Garlic

Ingredients: 1 cup Fingerling Potatoes

1/2 cup Garlic Cloves Kosher Salt/Black Pepper 1 tsp Extra Virgin Olive Oil

Directions: Preheat a medium skillet in oven. Add 1 cup fingerling potatoes and ½ cup garlic cloves with 1 tsp extra virgin olive oil.

Season with kosher salt & black pepper. Bake in IL Forno for 25 minutes at 500°F.

Artichoke & Blue Crab Dip, Tandoori Naan (flat bread)

Artichoke & Blue Crab Dip, Tandoori Naan

Ingredients: 6 oz Fresh Lump Crabmeat

1/2 tsp Sour Cream 1/4 tsp Fresh Oregano

1 tsp Seasoned Dry Bread Crumbs

1/4 tsp Dijon Mustard 1/2 tsp Olive Oil

½ tsp Ground Black Pepper 2 pcs Tandoori Naan (flat bread) 6 oz can Artichoke Hearts (chopped) 6 oz pkg Frozen Chopped Spinach ½ Tbsp Fresh Parsley Leaves (chopped)

2 Tbsp Grated Parmesan Cheese



Directions: In a medium-sized mixing bowl mix the following ingredients: 6 oz fresh lump crabmeat, ½ tsp sour cream, 1 tsp seasoned dry bread crumbs, ¼ tsp Dijon mustard, ¼ tsp fresh oregano, ½ tsp ground black pepper, ½ tsp olive oil, 6oz can artichoke hearts chopped, 6oz package frozen chopped spinach, thawed and well drained, ½ Tbsp chopped fresh parsley leaves, 2 Tbsp grated Parmesan.

> Preheat IL Forno to 500°F place crab & artichoke mixture in a clay pot and place in the oven for 15 minutes. With 3 minutes left place 2 pieces of Tandoori naan (flat bread) in the oven directly on the stone. Once crisp pull from oven and cut each into 4 pieces.

Seared Tuna Steak, Cucumber, Daikon & Enoki Mushroom Salad

Tuna Steak

Ingredients: (2) 7 oz Tuna Steaks

Kosher Salt/Black Pepper 1 tsp Extra Virgin Olive Oil

Directions: Preheat a medium cast iron skillet

> in the IL Forno at 550°F. Season (2) 7oz tuna steaks with kosher salt & black pepper. Place 1 tsp extra virgin olive oil in cast iron pan and place tuna steak in the skillet. Allow to cook for 2 minutes on each side and pull from IL Forno. Desired temperature is rare /

medium rare.



Cucumber, Daikon & Enoki Mushroom Salad

Ingredients: 1/2 cup Cucumber (peeled, seeded & chopped)

½ cup Daikon (peeled & shaved) 2 pkgs Enoki Mushrooms 3 Tbsp Rice Wine Vinegar Kosher Salt/Black Pepper

In a medium-sized mixing bowl add ½ cup peeled, seeded and chopped cucumber, ½ cup peeled and shaved Daikon, Directions:

2 packages Enoki mushrooms, 3 Tbsp rice wine vinegar, kosher salt & black pepper to taste.



Rack of Lamb, Three Bean Stew, Red Wine Sauce

Rack of Lamb

(2) 12oz pcs Domestic Lamb Rack Ingredients:

> Kosher Salt/Black Pepper 1 tsp Extra Virgin Olive Oil

Directions:

Preheat a medium cast iron skillet in the IL Forno at 550°F. Season (2) 12oz pcs of domestic lamb rack with kosher salt & black pepper. Place 1 tsp extra virgin olive oil in cast iron pan and place lamb racks in the skillet. Cook for 6 minutes and turn continuing process for 10 minutes. Desired temperature is medium. Once lamb racks have reached desired

temperature allow to rest for 3 minutes.



Three Bean Stew

Ingredients: 1 cup Great Northern Beans

1 Tbsp Extra Virgin Olive Oil

1/2 cup Garbanzo Beans Kosher Salt/Black Pepper 1/4 cup Peruvian Gigante Beans

Directions:

In a medium-sized mixing bowl add 1 cup Great Northern beans, ½ cup Garbanzo beans, ¼ cup Peruvian gigante beans, 1 Tbsp extra virgin olive oil, kosher salt & black pepper to taste. Put mixture in clay pot and place in

IL Forno at 500°F for 8 minutes.

Red Wine Sauce

Directions:

Ingredients: ¼ cup Shallots (finely chopped)

1 tsp Rosemary Leaves (minced)

1 tsp Chives (chopped)

1 cup Dry Red Wine (Pinot Noir) ½ tsp Thyme Leaves (minced)

1 cup Beef Broth

2 tsp Butter Salt/Pepper

In the same skillet sauté shallots until tender on medium heat. Add wine, herbs, and simmer briskly on medium high

stirring until the wine has boiled down to syrup. Add broth and continue to simmer until reduced to \(\frac{3}{4} \) cup. Add the butter and stir. Strain the sauce, discard the solids. Taste and season with salt and pepper as needed. Serve drizzled

over lamb.

Pacific Calamari, Tomatoes, Garlic, White Wine, Fresh Herbs

<u>Calamari</u>

Ingredients: 1 cup Calamari (shaved)

4 Tbsp Tomatoes (diced) 1 tsp Extra Virgin Olive Oil 1/2 bottle of Pinot Grigio

Fresh Herbs

Place 1 cup shaved calamari in pre-heated Directions:

skillet with 4 Tbsp diced tomatoes, 1 tsp extra virgin olive oil, 1/2 bottle of Pinot Grigio, & fresh herbs. Roast in IL Forno for

5 minutes at 500-550°F.



12oz Ribeye, French Bean Casserole, Herb Butter

Ribeye

Ingredients: 2 pcs Black Angus Ribeye

Kosher Salt/Black Pepper 1 tsp Extra Virgin Olive Oil

Directions: Preheat a medium cast iron, ribbed

grilling skillet in the IL Forno at 550°F. Season (2) 12oz pieces of Black Angus Ribeye with kosher salt & black pepper. Place a 1 tsp extra virgin olive oil in cast iron, ribbed pan and place ribeye in the skillet. Cook for 6 minutes and turn continuing process for 10 minutes. Desired temperature is medium. Once ribeye has reached desired temperature

allow to rest for 3 minutes.



French Bean Casserole

Ingredients: 1/2 lb Green Beans (blanched)

Kosher Salt/Black Pepper

½ cup Cream of Mushroom Soup 1 Onion (fried)

1/4 cup Bread Crumbs

Directions:

In a medium-sized mixing bowl add ½ lb green beans blanched, ½ cup cream of mushroom soup, ¼ cup of bread crumbs, kosher salt & black pepper to taste. Put mixture in clay pot and place in II Forno at 500°F for 8 minutes or until

golden brown. Garnish with fried onions.

Cornish Game Hen stuffed with Wild Rice

Cornish Game Hen

Ingredients: Standard Cornish Hen (2 lb)

Kosher Salt/Black Pepper

Season a standard 2 lb Cornish Hen with Directions:

> kosher salt & black pepper. Place in an open roasting pan for 20-25 minutes at 500-550°F rotating through hot spots in the IL Forno

until all juices run clear.



Wild Rice

Ingredients:

3 cups of Wild Rice (cooked, quality grades only not instant) 2 Tbsp Olive Oil 2 Cloves Crushed Garlic

4 oz Celery (finely chopped) 8 oz Chicken Broth

1/2 Red Onion 1 Egg (lightly beaten) 1 cup Bread Crumbs

1/2 tsp Salt 4 oz Melted Butter

Directions:

In medium fry pan heated to 500°F in the IL Forno place olive oil, and red onion, cook in pan for 3 minutes until onion turns transparent. Add in broth, celery, garlic and butter, bread crumbs, rice, egg, and salt to taste. Fold together, taste for flavor and adjust. Check for moisture, stuffing should ball together lightly. Stuff a lightly salted cavity with

stuffing.



Pork Rack, Roasted Root Vegetables, Natural Jus

Pork Rack

Ingredients: 1 Pork Rack (frenched)

Kosher Salt/Black Pepper 3 tsp Extra Virgin Olive Oil

Directions: Preheat a medium cast iron skillet

in the IL Forno at 550°F. Season 1 frenched pork rack with kosher salt & black pepper. Place 3 tsp extra virgin olive oil in cast iron pan and place rack in the skillet. Allow to cook for 40 minutes on each side and pull from oven (medium).

Roasted Root Vegetables

Ingredients: 1 cup Turnips

½ cup Beets

Kosher Salt/Black Pepper 1 tsp Extra Virgin Olive Oil

Directions: Add in 1 cup turnips and ½ cup of beets with 1 tsp extra virgin olive oil. Season with kosher salt & black pepper.

Cook for 25 minutes at 500°F.



Roasted Veal Tenderloin, Sweet Corn Polenta, Natural Jus

Veal Tenderloin

Ingredients: (2) 8 oz pcs of Veal Tenderloin

Kosher Salt/Black Pepper 1 tsp Extra Virgin Olive Oil

Directions: Preheat a medium cast iron, ribbed

grilling skillet in the IL Forno at 550°F. Season (2) 8 oz pcs of veal tenderloin with kosher salt & black pepper. Place 1 tsp extra virgin olive oil in cast iron, ribbed pan and place veal tenderloin in the skillet. Cook for 6 minutes and turn continuing process for 10 minutes. Desired temperature is medium. Once yeal tenderloins have reached desired temperature allow to rest for 3 minutes.



Sweet Corn Polenta

Ingredients: 1/4 cup Polenta

2 Tbsp Sweet Corn

½ cup Milk

Kosher Salt/Black Pepper

½ cup Chicken Broth

Directions: In a medium saucepan add ¼ cup of polenta, ½ cup milk, ½ cup chicken broth & 2 Tbsp sweet corn. Place saucepan in

IL Forno for 15-17 minutes at 500°F. Have the saucepan towards the front & stir continuously. Kosher salt & black

pepper to taste.

Oysters Cappello, Spinach, Goat Cheese & Piquillo Pepper



Spinach (chopped & blanched) Ingredients:

Piquillo Peppers (diced) Goat Cheese (crumbled) 1 tsp Extra Virgin Olive Oil

Kosher Salt

Cracked Black Pepper

Oysters



Directions:

In a mixing bowl add chopped blanched spinach, diced piquillo peppers and crumbled goat cheese with 1 tsp extra virgin olive oil, kosher salt & cracked black pepper. Open the oysters and cut the abductor muscle underneath. Drain liquid. Add 2 Tbsp of the mixture to the oyster covering it. Place on a sizzle pan and put in IL Forno

for 8 minutes at 500°F.

Steamed Mussels with Garlic, Italian Sausage & North Coast Schrimshaw Ale

Mussels

Ingredients: 1 cup Mussels

4 tsp Citrus Butter*

1/2 bottle North Coast Scrimshaw Pilsner

1 tsp Extra Virgin Olive Oil 1/2 cup Spicy Italian Sausage

1 Bay Leaf

2 Cloves Garlic (minced) 2 tsp Parsley (chopped)

Place one cup of mussels in a preheated Directions:

skillet with 4 tsp of citrus butter, 1 tsp extra virgin olive oil, 1/2 bottle of Pilsner, 1/2 cup of thinly sliced sausage, bay leaf (remove from dish after steaming), 2 tsp parsley, and minced garlic. Cover and steam for 5

minutes at 500-550°F.

Bread

Ingredients: 1 pc French Bread 2 tsp Butter

Take 1 piece of French bread and place in Directions: skillet with 2 tsp butter. Place towards the

front of IL Forno. Will crisp in 2 minutes at

500-550°F.



*Citrus Butter

Ingredients 2 tsp each of Lemon, Orange & Lime rinds (blanched


> quickly and dried) 2 sticks Butter (1/2 lb) 2 tsp each of Lemon, Lime & Orange Juice

Directions: Whisk to soften butter, add blanched zest, then mix

juices in slowly as whisking mixture. Chill. Suggestion, chill in plastic wrap lined ice cube tray, making portions to be used, use two for this recipe. Use what is needed and save the rest, great with any fish. Will last 5 days in

refrigerator.

Pork Tenderloin



Pork Tenderloin

Ingredients: 1-2 lbs Pork Tenderloin (Marinated or Dry Seasoned)

Extra Virgin Olive Oil

Pre-heat cast iron skillet in IL Forno at 525 to 600°F brushed with oil. Roast for 10-12 minutes turning every 2-3 Directions:

minutes.

Whole Roasted Quail, Heart of Palm, Straw Mushroom & Pepper Salad

Whole Roasted Quail

Ingredients: (2) 8 oz Quails (semi-boneless)

Kosher Salt/Black Pepper.

Season (2) 8 oz quails, semi boneless, Directions:

with kosher salt & black pepper. Place on preheated skillet for 6-8 minutes at 500-550°F rotating through hot spots in the IL

Forno until all juices run clear.



Heart of Palm, Straw Mushrooms & Pepper Salad

Ingredients: ½ cup Heart of Palm (chopped)

1 Tbsp Extra Virgin Olive Oil

1/2 cup Straw Mushrooms Kosher Salt/Black Pepper ½ cup Roasted Peppers

Directions: In a medium-sized mixing bowl add ½ cup chopped heart of palm, ½ cup straw mushrooms and ½ cup roasted

peppers, 1 Tbsp extra virgin olive oil, kosher salt & black pepper to taste.

Sea Bass Steak, Red Wine Vinaigrette

Sea Bass Steak

Ingredients: 8 oz Sea Bass Filet

Kosher Salt/Black Pepper

Directions: Season 8 oz portion of sea bass

> with kosher salt & black pepper. Place in IL Forno at 550°F in a medium preheated skillet. Sear sea bass filet for approx. 6 minutes each side or until golden on each side. Desired temperature is

medium.



Red Wine Vinaigrette

Ingredients: 1/2 cup Red Wine Vinegar

1 1/2 tsp Salt/Freshly ground pepper

1 cup Olive Oil

3 Tbsp Red Wine (drinking quality, Chianti can be used) 2 Tbsp fresh squeezed Lemon Juice 2 tsp Honey

Mix all ingredients except oil in a blender or whisk together aggressively. While mixing drizzle oil into the mixture Directions:

slowly causing a slight thickening or emulsion. Dress plate with the vinaignette and place fish in the center of the plate

dust with parsley and drizzle vinaigrette lightly over fish.

Oven Seared Scallops, Roasted Peppers, Lemon Thyme Dressing

Oven Seared Scallops

Ingredients: 5 - 10 Scallops

Kosher Salt/Black Pepper

Directions:

Season 5-10 scallops with kosher salt & black pepper and place in IL Forno at 550°F in a medium preheated skillet. Sear scallops in IL Forno for approximately 3 minutes each side or until golden on each

side.



Roasted Peppers

Ingredients: 1 Red Pepper 1 Yellow Pepper Extra Virgin Olive Oil Kosher Salt/Black Pepper

Directions: Rub 1 red pepper & 1 yellow pepper with extra virgin olive oil, kosher salt & black pepper. Place in preheat skillet in IL

Forno at 500°F and roast for 10 minutes continually turning until skins blister on all sides. Place blistered peppers in a

medium size mixing bowl and cover for 10 minutes. Once finished peel skin & seeds away from peppers.


Lemon Thyme Dressing

Ingredients: 1½ cups Olive Oil 2½ Tbsp Dijon Mustard Zest of one Lemon ¾ cup Canola Oil ½ tsp Salt ½ cup White Wine 1 tsp fresh ground Pepper 2½ Tbsp Thyme leaves 4 Tbsp fresh Lemon Juice

Directions: Heat oils together in sauce pan with thyme to just below bubbling. Remove from heat and let set for 15 minutes.

Mix in a medium bowl with a whisk or hand held mixer the following, mustard, black pepper, 1 tsp of lemon juice and the lemon zest. Begin whisking on slow drizzle ¼ cup oil then 1 tsp lemon juice until complete. Taste and cut with

white wine as needed. Taste for seasoning. Before plating bring back to temp whisking continuously.



Salmon Fillets

Salmon Fillets

Ingredients: 7-8 oz Salmon Fillets

Kosher Salt/Black Pepper Extra Virgin Olive Oil

Directions: Season salmon fillets with salt and pepper.

Pre-heat anodized aluminum sizzle platter at 525-600°F. Lightly oil sizzle platter and roast in IL Forno for 3 - 6 minutes, medium to well

done.



Roasted Lobster, Drawn Butter, Roasted Potato Salad

Roasted Lobster

Ingredients: (2) 10 oz Lobster Tails

Kosher Salt/Black Pepper 1 tsp Extra Virgin Olive Oil

1 Lemon

Directions: Preheat a medium cast iron skillet in the IL Forno at

550°F. Season (2) 10oz lobster tails with kosher salt & black pepper. Place a 1 tsp extra virgin olive oil in cast iron pan and place lobster tails in the skillet. Allow to cook for 8 minutes flesh side down and then turn continuing process for 4 minutes.

When finished squeeze with lemon.



Drawn Butter

Ingredients: 1/2 lb Unsalted Butter (softened)

Directions: In a small pan on medium heat bring the butter to a boil until the milk solids sink to the bottom of the pan. Ladle out the

clarified butter and keep warm until Lobster is ready

Roasted Potato Salad

Ingredients: 4 fresh leaves each of Thyme and Rosemary (chopped fine)

3 lbs of Russet Potatoes (cut into large dice with skin on)
1 tsp Salt 3 Tbsp White Wine Vinegar

2 tsp Dijon Mustard 12 tsp Olive Oil

1 cup Fresh Basil Leaves (torn into small strips)

½ cup Shallots (finely chopped) ½ tsp Fresh Ground Pepper 3 Garlic Cloves (chopped)

Directions: Mix to

Mix together 6 tsp oil, garlic, salt, pepper, thyme and rosemary. Toss potatoes in mix. Spread out on baking sheet and roast for 35 minutes at 400°F, watching and turning as needed. When potatoes are finished remove and put aside to cool. Take leftover drippings and pour into cup. Scrape pan for all the drippings. Add 8 tsp of olive oil. Wisk vinegar and mustard together in a small bowl. Slowly add oil and shallots. Pour over cooled potatoes, and toss, add salt and pepper to taste, and fold in the torn basil leaves. Allow flavors to mix at room temperature for about 1 hour. Plate

 $potatoes\ salad\ in\ a\ ring\ and\ dress\ the\ center\ with\ the\ lobster,\ dust\ with\ parsley\ and\ serve.$

Sizzling Shrimp, Lemon Tarragon Marinate, Piquillo Peppers



Shrimp

Ingredients: 1 lb large Shrimp

Kosher Salt/Black Pepper Tbsp Extra Virgin Olive Oil

Piquillo Peppers

Lemon-Tarragon Marinate

Directions: Preheat a medium-sized cast iron skillet in the IL Forno at 550°F. Season the shrimp with kosher salt & black pepper.

Pour 1 Tbsp of extra virgin olive oil in the preheated skillet adding the shrimp, the piquillo peppers & lemon tarragon marinate. Roast in oven for 4 minutes or until the shrimp is golden.

Leg o' Lamb, Basmati Rice, Peach Chutney

Boneless Lamb Leg

Ingredients: 3 - 4 lb Boneless Leg of Lamb

Kosher Salt/Black Pepper

Standard 3-4 lb boneless lamb leg Directions:

seasoned with kosher salt & black pepper. Place in an open roasting pan for 40-45 minutes in IL Forno at 475 - 525°F (this will produce medium) or until

desired temperature is attained.



Basmati Rice

Ingredients: 1 cup Basmati Rice 1 cup Chicken Stock

Place 1 cup basmati rice in small sauce pot w/1 cup chicken stock. Place in IL Forno towards the front. Cook for 20 Directions:

minutes at 450°F while continually stirring.

Peach Chutney

Ingredients: 1 tsp Mustard Seed (whole) 1 cup White Vinegar 6 cups Fresh Peaches*

1/4 tsp Red Chili Flakes 1 medium Red Onion (chopped fine) 1/4 cup Crystallized Ginger

1 clove Garlic (minced) 2 cups Sugar

Combine sugar and vinegar in pan bring to boil stir to dissolve sugar. Add remaining ingredients and simmer until Directions:

slightly thickened, 45 min to 1 hr, stir occasionally during the process. Should end up chunky with a syrup base, sweet and spicy. Well worth the effort. *You can substitute canned cling peaches, drain the liquid and cut the cook

time to 30 to 45 minutes.

Wood Roasted Clams, Citrus Butter, Crusty Bread

Clams

Ingredients: 1 cup Clams

4 tsp Citrus Butter* 1 tsp Extra Virgin Olive Oil Dash of Pinot Grigio

Fresh Herbs

Directions: Place 1 cup clams in preheated

> skillet with 4 tsp citrus butter, 1 tsp extra virgin olive oil, dash of Pinot Grigio & fresh herbs. Cover & steam for 5 minutes at

500-550°F.

Bread

Ingredients: 1 French Bread

2 tsp Butter

Directions: Take 1 piece of French bread

and place in skillet with 2 tsp butter. Place towards the front of IL Forno. Will crisp in 2

minutes at 500-550°.



*Citrus Butter

Ingredients 2 tsp each of Lemon, Orange & Lime rinds (blanch quickly & dry)

2 sticks Butter (1/2 lb)

2 tsp each of Lemon, Lime & Orange Juice

Directions: Whisk to soften butter, add blanched zest, then mix juices in slowly

as whisking mixture. Chill. Suggestion, chill in plastic wrap lined Ice cube tray, making portions to be used, use two for this recipe. Use what is needed and save the rest, great with any fish. Will last 5

days in refrigerator.

Whole Roasted Trout, Soft Goat Cheese Grits, Roasted Tomatoes

Wood Roasted Trout

Ingredients: 8 oz Trout

Kosher Salt/Black Pepper

Directions: Season 8oz. portion of trout with kosher salt

> & black pepper. Place on cedar plank and in IL Forno for 8 minutes at 500°F, turn from side to side for even color distribution.



Soft Goat Cheese Grits, Roasted Tomatoes

Ingredients: 1/4 cup Grits

2 Tbsp Goat Cheese (Chevré)

½ cup Milk


1/3 cup Canned, Crushed Tomatoes

½ cup Chicken Broth


In a medium saucepan add ¼ cup of grits, ½ cup milk, ½ cup chicken broth & 2 Tbsp goat cheese. Place saucepan in IL Directions:

Forno for 15-17 minutes at 500°F. Have the saucepan towards the front & stir continuously. Add in 1/3 cup of canned

crushed tomatoes and kosher salt & black pepper to taste.







Tuna Steaks
Ingredients: 6 - 7 oz Tuna Steak
Extra Virgin Olive Oil
Vocher Salt

Black Pepper

Pre-heat a lightly oiled black cast iron ribbed grilling skillet in IL Forno at $525-600^{\circ}F$. For medium rare, cook approximately 2-3 minutes - turning once. Season to taste. Directions:

New York Strip Steak

New York Strip Steak

Ingredients: 8 oz Steaks (Marinated or Dry

Seasoned)

Extra Virgin Olive Oil

Directions: Pre-heat black anodized

aluminum sizzle platter in IL Forno at 525-600°F. Lightly oil sizzle platter and roast steak for 3 - 4 minutes for medium and 5 -6 minutes for well done. For rare and medium rare, turn

once only.



Baked Pasta



Baked Pasta

Ingredients: Pasta


Herbs Seasoning Cheese Vegetables and/or

Pre-cooked Meat

Directions:

Pre-cook pasta al dente and hold. Layer or stir with herbs, seasoning, cheese, vegetables and/or pre-cooked meat. Place in a clay baking pot. Cover and bake at 525-600°F for about 7 minutes, remove top for 2 minutes to finish.

Hanger Steak, Corn on the Cob, Blue Cheese Sauce



Hanger Steak

Ingredients: (2) 8 oz Black Angus Hanger Steak

1 tsp Extra Virgin Olive Oil

Kosher Salt/Black Pepper

Directions: Preheat a medium cast iron skillet in the IL Forno at 550°F. Season (2) 8oz pcs of Black Angus hanger steak with

kosher salt & black pepper. Place a 1 tsp extra virgin olive oil in cast iron pan and place steak in the skillet. Cook for 6 minutes and turn continuing process for 10 minutes. Desired temperature is medium. Once hanger steaks have

reached desired temperature allow to rest for 3 minutes.

Corn on the Cob

Ingredients: 6 ears Sweet Corn 4 Tbsp Butter

1 Tbsp Extra Virgin Olive Oil Kosher Salt/Black Pepper

Directions: Preheat a cast iron skillet in the IL Forno at 500°F. Place 6 ears of sweet corn husk on in the preheated skillet. Throw 4

Tbsp butter and 1 Tbsp of extra virgin olive oil in the skillet. Cook for approx 6 minutes or until corn is tender. Season

with kosher salt & black pepper to taste.

Blue Cheese Sauce

Ingredients: 8 oz good Blue Cheese 3 Crushed Cloves Garlic 2 Tbsp good White Wine (drinking quality)

dash Red Pepper ½ cup Water

Directions: In a medium skillet combine cheese, garlic, wine, and red pepper melt over low heat. Frequently stir till cheese

melts. Remove from oven and keep warm. Cook steaks as listed above then remove steaks from skillet and keep warm. Add water to skillet and bring to a boil stirring constantly to loosen browned bits. Boil for 1 minute and then

pour over blue cheese mixture and stir lightly. Dress the plate or the steak with the sauce.

Cedar Plank Salmon Fillet, Baked Pasta, Roasted Pepper Sauce



Salmon Fillet

Ingredients: 8 oz Salmon Kosher Salt/Black Pepper

Directions: Season 8oz portion of salmon with kosher salt & black pepper. Place in IL Forno at 550°F on a damp cedar plank.

Sear salmon filet for approx. 4 minutes each side or until golden on each side. Desired temperature is medium.

Baked Pasta

Ingredients: Farfallie, Fusilli, or Penne Pasta 12oz

Vegetables of choice, suggestion, fresh or frozen Peas

Cheese-Fresh ground Romano Cheese, dust the plate before plating.

Fresh Basil, 6 fresh leaves chopped fine (chiffanade)

Directions: Steam peas until firm to the touch, drain and hold. Cook Pasta al dente. Layer or stir with herbs, seasoning, cheese,

vegetables and/or pre-cooked meat. Place in a clay baking pot. Cover and bake at 525-600°F for about 7 minutes,

remove top for 2 minutes to finish.

Roasted Pepper Sauce

Ingredients: 2 Green and 1 Red Bell Peppers

1/2 tsp Dry Basil

Ground Pepper (to taste)

1 cup good quality Tomato Sauce 5-8 drops Tabasco Sauce

Extra Virgin Olive Oil

3 Cloves Garlic 1/2 tsp Salt

Directions:

Roast bell peppers, rub with extra virgin olive oil, kosher salt, and black pepper. Place in pre-heated skillet in IL Forno at 500°F and roast for 10 minutes continually turning until skins are blisters on all sides. Place peppers in bowl and cover for 10 minutes. Clean all seeds and stems and peel peppers under cold water. Place peeled peppers in food processor and blend to a puree silky smooth (2 minutes or so). Combine ingredients and simmer for

20 minutes. Adjust for taste.

Pork Tenderloin, Baked Macaroni & Cheese



Pork Tenderloin

Ingredients: (2) 8 oz Kurobuta Pork Tenderloin Kosher Salt/Black Pepper 2 tsp Extra Virgin Olive Oil

Directions:

Preheat a medium cast iron skillet in the IL Forno at 550°F. Season (2) 8oz pcs of Kurobuta pork tenderloin with kosher salt & black pepper. Place 1 tsp extra virgin olive oil in cast Iron pan and place in the skillet. Cook for 6 minutes and then turn continuing process for 10 minutes. Desired temperature is medium. Once pork tenderloins have reached desired temperature allow to rest for 3 minutes.

Macaroni & Cheese

Ingredients: 5 Tbsp Unsalted Butter 4 cups (1 pound) Elbow Macaroni 4 cups Milk 1 Tbsp Brown Mustard

4 Cloves Garlic 2 Tbsp All-Purpose Flour 1/2 cup Grated Parmesan

2 cups Grated Cheddar (plus 1 cup in big chunks) Kosher Salt/ Freshly Ground Black Pepper

Directions:

Cook the macaroni in a large pot of boiling salted water until done, about 5 to 7 minutes. Drain and toss it with 2 tablespoons butter; set aside. Preheat the oven to 350°F. Coat a large baking dish with 1 Tbsp butter and set it aside. Put the milk into a saucepan and add the garlic and mustard. Warm over medium low heat until the milk starts to steam, about 10 minutes. Remove from the heat and let the flavors infuse while you make the roux. In a large pot over medium heat add 2 Tbsp butter and the flour. Cook, stirring, for about 2 to 3 minutes; don't let the roux color. Strain the infused milk onto the roux, whisking constantly to avoid lumps. Cook, stirring often, for about 5 minutes until the sauce is thick. Remove from the heat and add ½ the grated cheddar and ½ the parmesan; stir until it is melted and smooth. Taste and adjust seasoning with salt and pepper. Pour this over the macaroni, add the chunks of cheddar, and mix until well blended; put this into the prepared baking dish. Sprinkle the remaining cheddar and parmesan cheeses evenly over the top. Bake until the top is golden and crusty, about 25 to 30 minutes.



+1 (914) 576-0200 +1 (914) 576-0605 +1 (800) 431-2745 www.bakerspride.com info@bakerspride.com

Phone Fax US & Canada Web Address e-mail Address



BAKERS PRIDE OVEN CO., INC.

30 Pine Street New Rochelle, NY 10801 Free Manuals Download Website

http://myh66.com

http://usermanuals.us

http://www.somanuals.com

http://www.4manuals.cc

http://www.manual-lib.com

http://www.404manual.com

http://www.luxmanual.com

http://aubethermostatmanual.com

Golf course search by state

http://golfingnear.com

Email search by domain

http://emailbydomain.com

Auto manuals search

http://auto.somanuals.com

TV manuals search

http://tv.somanuals.com