

# SUPER DECK Y-DSP SERIES GAS DISPLAY OVENS



## **SPECIFICATIONS**

BAKERS PRIDE Y-DSP Display Ovens are ideal for display cooking and exhibition kitchens. These ovens are designed and engineered to be "built-in" behind brick, stone or tile applied directly to ovens exterior or finished and trimmed in brass, copper, stainless or powder-coated trim.

Ovens may be stacked two high. Oven exteriors are all heavy-gauge steel and are fully insulated up to 5" (127mm) thick for cooler outer temperatures and consistent interior temperatures.

Interior oven frame is constructed of 1/4" (6mm) heavy-duty angle iron frame, completely welded to form a single, unitized section. The oven body and lining are then welded to the framework.

Oven interiors are manufactured of high-heat resistant 16-gauge aluminized steel. Doors are fully insulated, spring balanced with natural black finish and custom wood handles.

Lintel plates support the masonry or tile for ease of installation. Standard features include dome top plus front and side skirts.

All models feature independent, operator-controlled top & bottom heat control dampers and micro slides for perfectly balanced results.

Y Series features a 300°-650° F (149°-343°C) throttling thermostat, 8" (203mm) interior deck height with 1 1/2" (38mm) thick hearth stone decks (steel decks optional) and are supported by a 1/4" (6mm) angle iron frame.

Combination gas control incorporates a manual gas valve, pilot safety and pressure regulator. Easily removable, slide-out, heavy-duty flame diverters distribute the burner flame uniformly in the burner chamber. A 3/4" (19mm) NPT gas connection is located on the left side and left rear of oven - operator/installer may choose.

Heavy-duty, 7-gauge hot rolled steel legs are standard and finished with durable Bakertone.

2 Year limited part and labor warranty standard.

Job	Item #	
-----	--------	--

# **GAS DECK OVENS**



☐ Model Y-	600-DSP	Single
☐ Model Y-	602-DSP	Double

Model	Y-800-DSP	Single
Model	Y-802-DSP	Double

### STANDARD FEATURES

	Y Series @	120,000 BTUH	per deck,	natural or	LP gas
--	------------	--------------	-----------	------------	--------

- □ 300°-650° F (149°-343°C) throttling thermostat
- ☐ Top & bottom heat control dampers & micro-slides
- ☐ Combination gas controls with valve, regulator & pilot safety
- Heavy-duty, slide-out flame diverters
- 8" (203mm) interior deck heights with 1 1/2" (38mm) thick hearth stone decks
- Black powder coated doors with custom hardwood handles or stainless doors with tubular steel handles
- Front or side mounted controls with large, hinged access cover door in black powder coat or stainless steel
- Dome top removable for field installations
- ☐ Front & side skirts
- Aluminized steel interiors
- Spring balanced, fully insulated doors
- Rear gas connections
- ☐ 7-Gauge legs
- Fully insulated throughout
- 2 Year limited part and labor warranty

### **OPTIONS & ACCESSORIES**

- Side-mounted controls
- ☐ Steel decks in lieu of hearth stone decks
- □ 150°-550° F (65°-288°C) thermostat
- Automatic oven starter
- Draft flue for direct vent (not available on CE units)
- ☐ Fire brick hearth decks (Y-600/602 only)
- ☐ Without dome and/or without skirts
- Set of 4 casters two with locks not for use with skirts

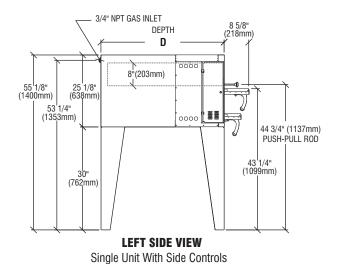
## **CERTIFICATIONS**





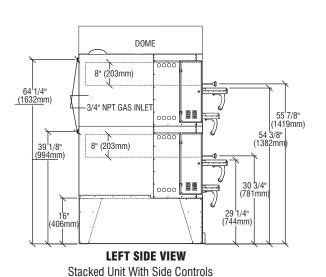


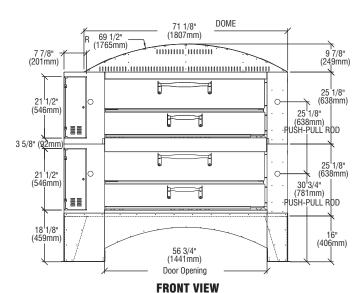




WIDTH C DECK B DECK (41mm) DECK (165mm) DECK A DECK (152mm) DECK (152mm) DECK (152mm) DECK (152mm) DECK A (152mm) DECK A (152mm) DECK A (152mm) DECK A (1658mm) DECK A DECK A DECK A DECK A (1658mm) DECK A D

**TOP VIEW** 





Stacked Unit With Front Controls

6" (152mm) 12" (305mm) For Direct Venting



### ALL DIMENSIONS NOMINAL

MUST BE SPECIFIED AT TIME OF ORDER
------------------------------------

SHIPPING INFORMATION									
Shipping Weight Carton Dimensions Crate Size									
Lbs.	Kilos	Wi Inches	dth mm	De Inches	pth mm	Hei Inches	ght mm	Cubic Feet	Cubic Meter
1385	626	31	787	53	1364	82	2083	76	2.4
1600	726	31	787	60	1365	86	2184	78	2.8
	Shipping	Shipping Weight Lbs. Kilos 1385 626	Shipping Weight  Lhs. Kilos Winches  1385 626 31	Shipping Weight           Lbs.         Kilos         Width Inches         mm           1385         626         31         787	Shipping Weight         Carton           Lbs.         Kiles         Inches         mm         Inches           1385         626         31         787         53	Shipping Weight         Carton Dimension           Lbs.         Kilos         Inches         Width mm         Inches         Deput mm           1385         626         31         787         53         1364	Shipping Weight         Carton Dimensions           Lbs.         Kilos         Inches         mm         Inches         □ □ □ □ □ □ □ □ □ □ □ □ □ □ □ □ □ □ □	Shipping Weight         Carton Dimensions           Lbs.         Killos         Width Inches         Imm         Depth Inches         Imm         Inches         mm         Inches         mm           1385         626         31         787         53         1364         82         2083	Shipping Weight         Carton Dimensions         Crate           Lbs.         Kilos         Inches         wimm         Inches         mm         Inches         mm         Inches         mm         Inches         mm         Cubic Feet           1385         626         31         787         53         1364         82         2083         76

Each oven ships separately

Hearth Decks and Legs ship in separate cartons

SPECIFICATIONS									
				Overall D	imensio	18			
Model	AxB		# Decks	C			D	Hei	ght*
wodei	AXD	mm		Inches	mm	Inches	mm	Inches	mm
Y-600-DSP	36 x 60	914 x 1524	1	78	1981	43	1092	55 1/8	1400
Y-602-DSP	36 x 60	914 x 1524	2	78	1981	43	1092	66 1/4	1683
Y-800-DSP	44 x 66	1118 x 1676	1	84	2134	51	1295	55 1/8	1400
Y-802-DSP	44 x 66	1118 x 1676	2	84	2134	51	1295	66 1/4	1683

<sup>\*</sup> Overall height excludes dome top

Model	ВТИН	KW	CONNECTION
Y-600-DSP	120,000	35.15	3/4"
Y-602-DSP	240,000	70.30	3/4"
Y-800-DSP	120,000	35.15	3/4"
Y-802-DSP	240,000	70.30	3/4"

MINIM	MINIMUM CLEARANCES						
	Noncombustibl Inches	e Construction mm	Combustible ( Inches	Construction mm			
Right	0	0	1	25			
Left	0	0	3	76			
Rear	2	51	3	76			

Free Manuals Download Website

http://myh66.com

http://usermanuals.us

http://www.somanuals.com

http://www.4manuals.cc

http://www.manual-lib.com

http://www.404manual.com

http://www.luxmanual.com

http://aubethermostatmanual.com

Golf course search by state

http://golfingnear.com

Email search by domain

http://emailbydomain.com

Auto manuals search

http://auto.somanuals.com

TV manuals search

http://tv.somanuals.com