

Please read these instructions

Congradulations! You have a state-of-the-art flat widescreen digital LED Backlight TV (ML2241/ ML2441/ML2442)/ LCD TV(MK2443) which should provide you the years of viewing pleasure. Please take a few minutes to read these quick start instructions through before installing and using

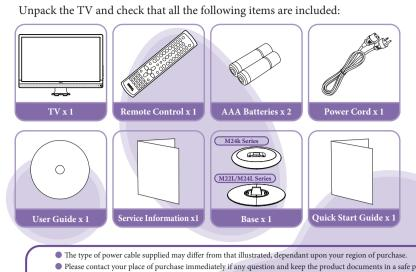
About Quick Start Quide This Quick Start Guide will provide you the introduction of various names and functions, and the

relative information of installation of your TV.

 About User Manual This LED Backlight TV (ML2241/ML2441/ML2442)/ LCD TV (MK2443) also includes the User Manual. It details the features and functions of the TV, and provides product specifications and troubleshooting information for your further assistance. The User Manual also describes how to customize the TV settings so that you can gain the best viewing experience possible to suit your

preference and viewing environment.


Check Package Contents

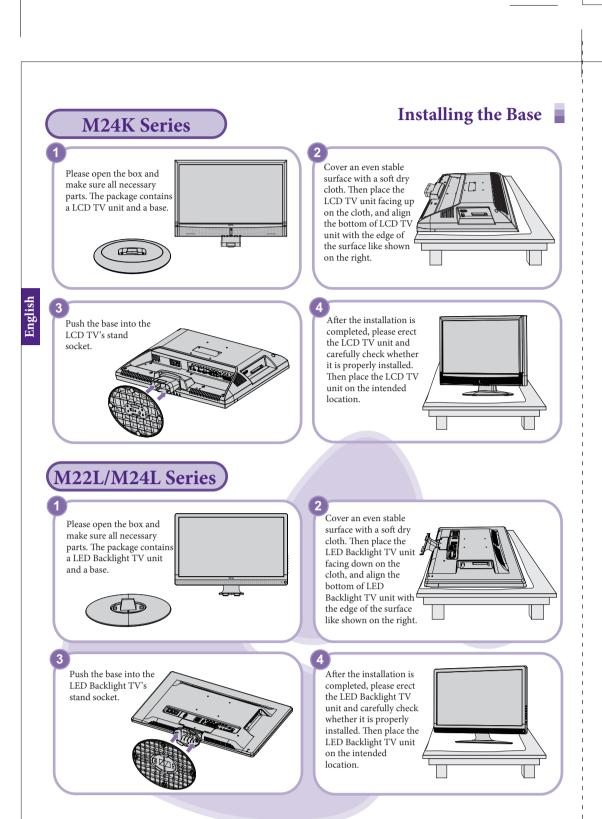


• Please contact your place of purchase immediately if any question and keep the product documents in a safe place for reference. Please dispose the packaging wisely: The chardboard carton can be recycled. Do not leave plastic bags within reach of young children or babies.

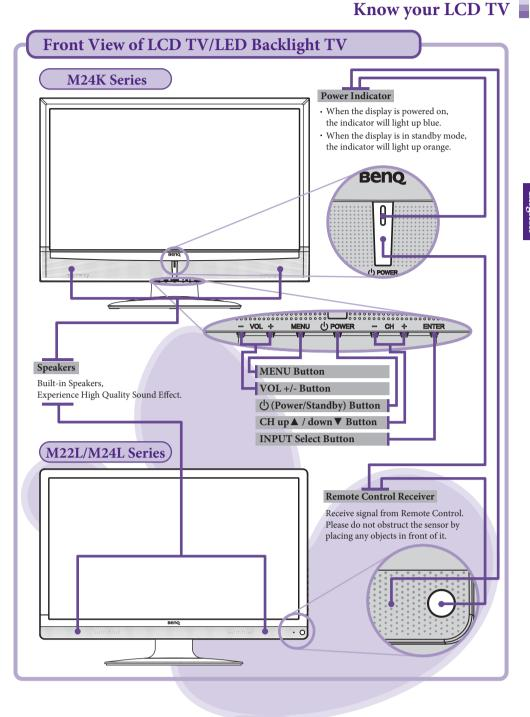
 $\blacksquare \ \, \text{If possible, please properly store all packaging materials to facilitate the delivery of \ this \ TV \ in the future of the property of the proper$ • Check that you have not left an accessory inside the packaging before discarding.


• For the primary safety, this TV should be handled with care to avoid damage to it or to persons which come into contact with it. All LCD screens have a very thin protective layer of glass which is liable to marking or scratching, and cracking if struck or pressured. The liquid crystal substrate is also liable to damage under excessive force or extreme temperatures. Please handle with • If you are installing using wall mount, please be noted that screw holes can withstsand the maximum torque of 20kgf-cm

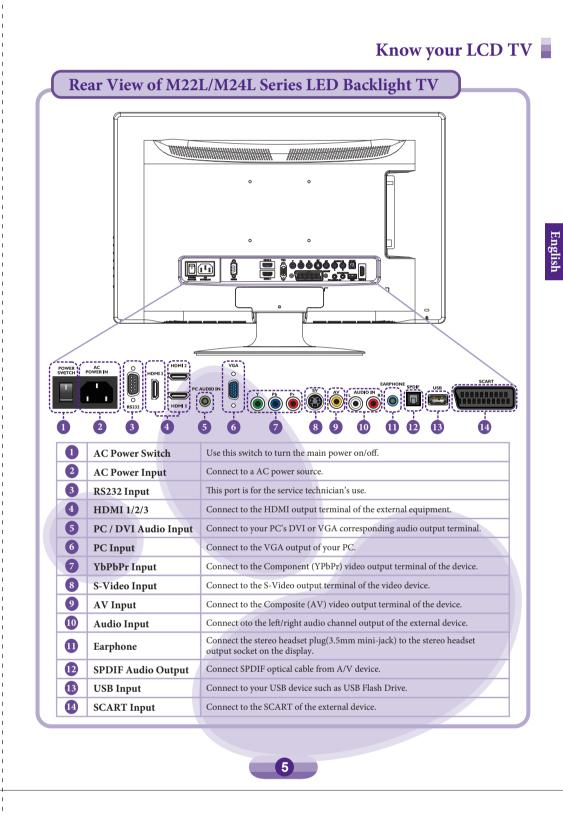


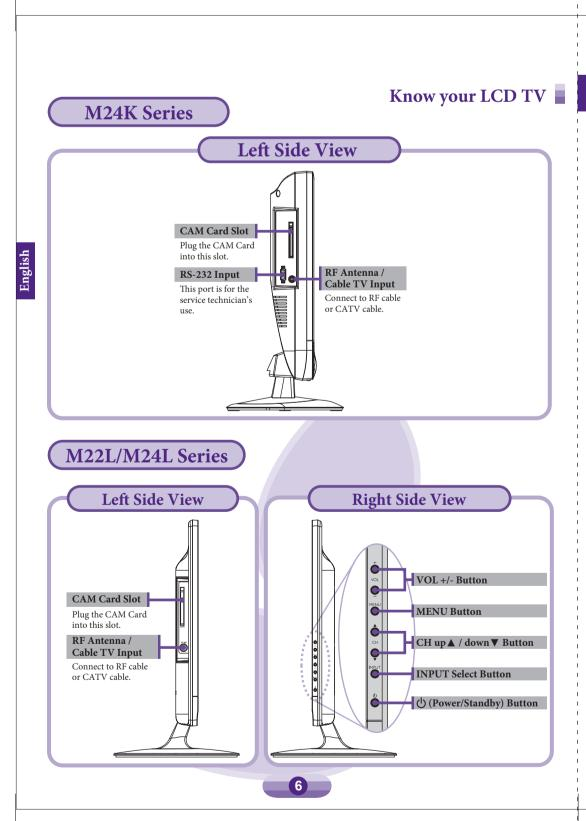



2











English

Connected External Audio/Video Device

The following table lists a variety of different terminals to connect an external audio/video

Free Manuals Download Website

http://myh66.com

http://usermanuals.us

http://www.somanuals.com

http://www.4manuals.cc

http://www.manual-lib.com

http://www.404manual.com

http://www.luxmanual.com

http://aubethermostatmanual.com

Golf course search by state

http://golfingnear.com

Email search by domain

http://emailbydomain.com

Auto manuals search

http://auto.somanuals.com

TV manuals search

http://tv.somanuals.com