BERTAZZONI PROFESSIONAL SERIES

30" DOUBLE OVEN FD30 PRO XE



The Bertazzoni traditions of engineering excellence, culinary expertise and Italian design come alive in the Professional Series wall ovens. The exceptional, energy-conscious performance of the Bertazzoni Professional Series wall ovens is enhanced by the intuitive and easy-to-use interface operated with ergonomic knobs and touch controls. With 10 functions, 7 shelf positions the new Bertazzoni wall oven is the perfect partner for the ultimate user experience in your kitchen.

LCD TOUCH INTERFACE




The intuitive interface with touch controls and knobs with a clear graphic display turns the oven into the perfect partner to your cooking skills.

DUAL DIAGONAL CONVECTION



Two large-blade fans positioned on the diagonal axis, a baffle and subsidiary air vents at the top and bottom of the oven cavity provide balanced airflow and even heat distribution.



HANDLE SOLUTION



Operate the soft-motion quadrupleglass door with the ergonomic steel PRO handle.

BERTAZZONI PROFESSIONAL SERIES

30" DOUBLE OVEN FD30 PRO XE

FUNCTIONS







BROILER



CONVECTION BROILER



CONVECTION BAKE



WARMING/ SABBATH MODE





BAKE



TURBO



DEHYDRATION/ DEFROSTING



PROOFING



SELF CLEAN

FEATURES

Interface	high resolution LCD display	
Controls	knobs & touch	
Door Hinge	soft motion	
Handle	solid metal	
Oven Door	quadruple glass	
Food probe	-	
Assistant	-	
Self-Clean	standard and eco	
Rack level per cavity	7	
Convection System	dual diagonal fans	
Convection powered cavities	2	
Telescopic slide out shelf	2	
Steel Racks	2	
ACCECCODIEC		

ACCESSORIES

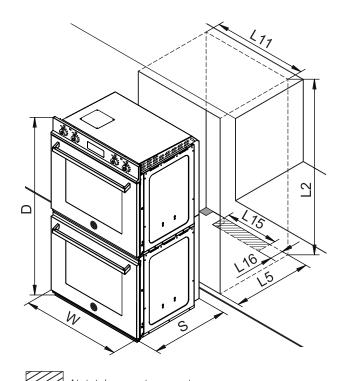
Telescopic glide shelf - 1 unit	code 901267
---------------------------------	-------------

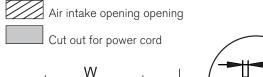
TECHNICAL SPECIFICATIONS

Fuel	electric 208-240 V/60Hz	
Functions	10	
Oven volume	4.1 ft ³	
Bake element	2100W	
Broil element	3400W	
Convection element	2x1650W	
Max Amp Usage	50 A	
Oven cavity HxWxD	17" ³ / ₄ × 24" ¹ / ₂ × 16" ³ / ₄	
Power rating	11000W	
Product weight	385 lbs	
Box weight	430 lbs	
Certification	CSA	
Warranty	2 years parts and labor	

BERTAZZONI PROFESSIONAL SERIES

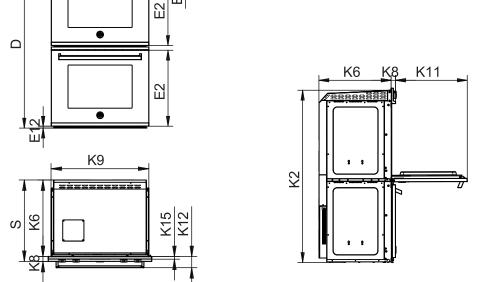
30" DOUBLE OVEN FD30 PRO XE

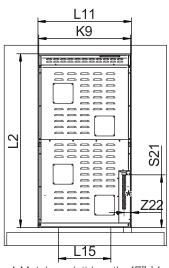




DIMENSIONS

Ref.	Description	Dimensions	
		Inches	mm
D	Oven height	53 1/4	1353
E2	Door height	23 1/4	590
E4	Control panel height	4 ³ / ₄	120
E12	Interior gap for door opening	5/8	15
K2	Chassis height	52 ⁵ / ₈	1337
K6	Chassis depth	22 1/16	560
K8	Max control panel depth	1 7/16	37
K9	Chassis width	28 1/8	715
K11	Open door dimension	22	556
K12	Frontal panel + handle dimension	3 1/4	83
K15	Min control panel depth	¹³ / ₁₆	20
L2	Cabinet cut out height	53	1346
L5	Cabinet depth	23 5/8	600
L11	Cabinet cut out width	28 1/2	724
L15	Air intake opening width	16	406
L16	Air intake opening depth	4	102
S	Oven depth	23 1/2	585
S21	Adjustable vertical exit	16 ¹/ ₈	410
W	Oven width	29 ¹³ / ₁₆	758
Z22	Adjustable horizontal exit	2 5/16	58





* Metal conduit length: 47" 1/4

INSTALLATION INSTRUCTIONS

Bertazzoni recommends to operate the appliance after it has been installed in a cabinet.

The kitchen cabinets shall be made of materials capable of withstanding temperatures at least 117°F (65°C) above room temperature in order to avoid possible damage to the cabinets during oven usage. The appliance must be installed into cabinetry and be supported from underneath. The air intake opening at the bottom of the door must be left unobstructed.

For a flush mount installation the surrounding cabinets doors should have the same thickness as the oven control panel (13/16" for all PRO models).



Free Manuals Download Website

http://myh66.com

http://usermanuals.us

http://www.somanuals.com

http://www.4manuals.cc

http://www.manual-lib.com

http://www.404manual.com

http://www.luxmanual.com

http://aubethermostatmanual.com

Golf course search by state

http://golfingnear.com

Email search by domain

http://emailbydomain.com

Auto manuals search

http://auto.somanuals.com

TV manuals search

http://tv.somanuals.com