

## SG3240E AND SG3240G CONVEYOR OVEN REPLACEMENT PARTS LIST



## **EFFECTIVE JUNE 26, 2001**

BLODGETT OVEN COMPANY, 50 Lakeside Avenue, Burlington, Vermont 05401 USA Telephone: (802) 860-3700 (800) 331-5842 Fax: (802) 860-3732 www.blodgett.com

Superseding All Previous Parts Lists. The Company reserves the right to make substitution in the event that items specified are not available. ERRORS: Descriptive and/or typographic errors are subject to correction.

www.blodgett.com

Download from Www.Somanuals.com. All Manuals Search And Download.

IMPORTANT: When ordering parts, please provide the model, gas type and serial number of the oven. The identification plate is located on the left side of the oven on the control tunnel.

# SG3240E & G

June 26, 2001

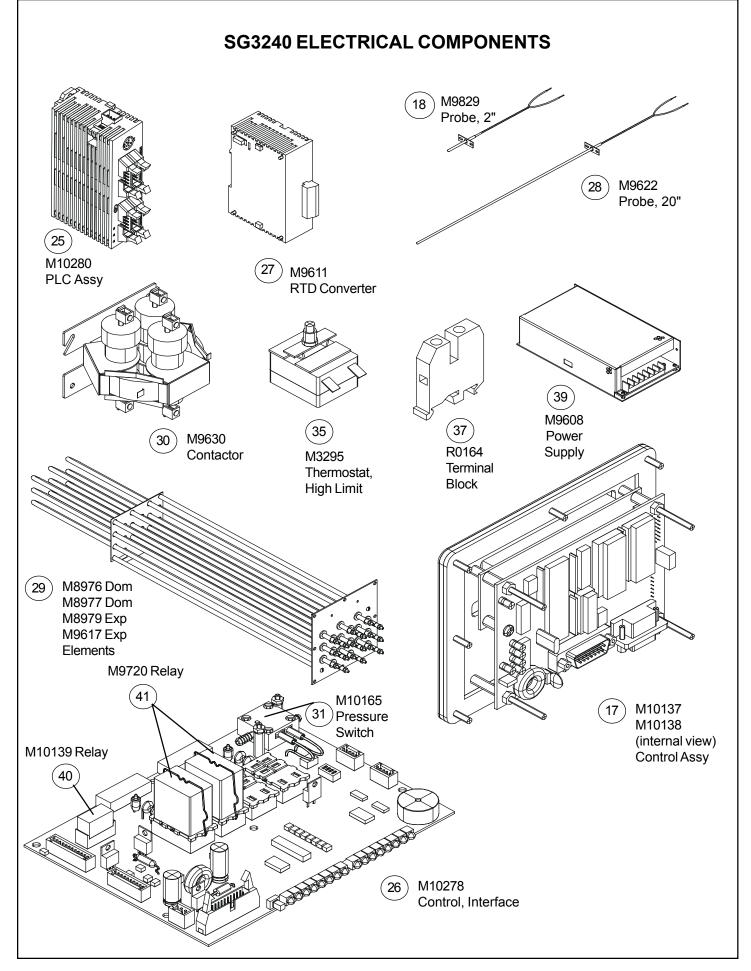
$\checkmark$	ASAP Distributor Required Stocking Parts
	AGAI Distributor required otooking raits

- Doors Are Not Returnable
  - Item Is Too Large For UPS

	FLEC	TRICAL COMPONENTS	2
		TRICAL COMPONENTS	
Ref		<b>-</b>	
No.	No.	Description	1
17	☑ M10137	Controller Manual Lovan (Danlages M0557)	1
17 17	☑ M10137 ☑ M10138	Controller, Manual Lexan (Replaces M9557) Controller, Menu Lexan (Replaces M9558)	
25	☑ M10280	Control, PLC	
26	☑ <u>M10278</u>	Interface Board	,
	NOTE:	The M10278 has the pressure switch	
		mounted on it. Do not purchase M10165	
		pressure switch if you are purchasing M10278.	
27	☑ M9611	RTD Converter	1
	M8991	Probe Well Assy.	
28	☑ M9622	Probe, RTD, 20", 100 ohm (Bake Chamber)	
35	🗹 M3295	Thermostat, High Limit (Manual Reset)	3
	M0152	Switch, Emergency Stop	
	M3296	Knob, Emergency Stop Switch	
	M3297	(Mushroom Shape) Nameplate, Emergency Stop	
	☑ M9836	Remote Cable Assy., 10 Foot	
	☑ M9837	Remote Cable Assy., 50 Foot	
	M10153	Remote Control Power Circuit Board	
		(integral controls)	
	M10151	Remote Control Power Circuit Board	
	M10030	(housing - remote controls) Conversion Kit, Integral to Remote Mounted	
	10110030	Conversion Kit, integral to Remote Mounted	
	M10031	Conversion Kit, Integral to Remote Mounted	
		Controls, w/50 ft cable	
	☑ M9609	Axial Fan, 7", 24V DC	
	☑ M9616	Axial Fan, 4", 24V DC	
41	☑ M9720	Relay, Convection Blower, 2 Pole 24V DC	
40	☑ M10139 ☑ M9722	Relay, Heat, 1 Pole 24V DC Harness, PLC to Interface Board	
	M9723	Harness, Display	
	M9910	Cord Set, 250V, 1 pole	
		(Gas ovens only, US/CAN)	
29	☑ M8976	Element Assy., 208V 3 Phase, 3 Wire	
29	☑ M8977	Element Assy., 240V 3 Phase, 3 Wire	
	M10524 M10525	Element, Individual, 208V, 3 Phase, 3 Wire Element, Individual, 240V, 3 Phase, 3 Wire	
30	⊠ M9630	Contactor, 100Amp, 24V DC	
		(Electric Ovens Only)	
	M9877	Wire, 6 ga, White, 8" (for M9630)	
	M9878	Wire, 6 ga, White, 12" (for M9630)	
39	☑ M9608	Power Supply	
	M10111	Adapter Plate, Incoming Power	
	M10112	(Gas Ovens Only) Adapter Plate, Incoming Power	
	WITCHZ	(Electric Ovens Only)	
		(	

#### ELECTRICAL COMPONENTS-CONT'D.

#### Ref. Part No. No. Description M9732 Harness, Control (Electric Ovens Low Volt) M9733 Harness, Blower (Electric Ovens High Volt) M9734 Harness, Interface Board to Motor Control M9838 Harness, Blower (Gas Ovens High Volt) Harness, Control (Gas Ovens Low Volt) M9842 Fuse Holder (Qty 2) (NOT for CE) ☑ M0158 ☑ M4988 Fuse 5AMP, Class G (Qty 2) (NOT for CE) ☑ M3714 Terminal Block, 3 Pole (for 3 phase, 3 wire ovens) (Electric Ovens Only, Qty 1 per oven) 37 🗹 R0164 Terminal Block Qty 2 per oven, ALL gas ovens ☑ R0166 Ground Block Qty 1 per oven used w/R0164 R1580 End Stop, Terminal Block (Qty 1) used w/R0164



3

#### **CONVEYOR COMPONENTS**

Ref. No.	Part No.	Description
2	M9628	Belt, Wire S/S 32" (Complete) (Total Length 13.5 FT)
	21926	(Total Length 13.5 FT) (Total Length13.5 FT)
	23112	Belt, Wire S/S 15.75" TB (Per Foot)
12	M4132	(Total Length 13.5 FT) Tensioner Assy., Qty 2
	M2389	(only for single belt non-folding belts) Spring, Belt Tensioner, Qty 2
	M6763	(only for folding belts) Tensioner Sleeve Assy, Qty 2
	M9907	(only fior folding belts) Pin, cotterless hitch (to locate conveyor)
	1019907	Before 12/01/99 or S.N. 120199BQ001S/ 120199BP001S
	M10109	Pin, spring loaded (to locate conveyor) After 12/01/99 or S.N. 120199BQ001S/
		120199BP001S
	21152	Drive Chain
	M0112	Masterlink (for Drive Chain)
	M10155	Chain Guard Replacement Kit, SB
		(Replaces M9701/M9702)
	NOTE:	TB Ovens use M8890 Access Panel Assy
		for ChainGuard Replacements.
32	☑ M9658	Motor, Conveyor Drive
33	☑ M9659	Control, Drive Motor
	M0122	Bushing, Conveyor Drive, Qty 4
	☑ M0110	Sprocket, Conveyor Drive, 15 tooth (Qty 1)
	M1865	Sprocket, Motor Drive, 15 tooth (Qty 1 SB) (Qty 2 TB)
	☑ M0108	Sprocket, Conveyor Belt (Qty 14)
	M9679	Bracket, Motor Mount (Qty 1)
	M9689	Bracket, Motor Mount (TB)
5	M8811	Support Angle, Conveyor (2 per oven)
3	M9583	Conveyor Assy, Drive SB
4	M9584	Conveyor Assy, Idle SB
	M7438	Conveyor Shaft, Idle SB
	M10017	Rack Assy, Conveyor, Drive Side TB
	M10018	Rack Assy, Conveyor, Idle Side TB
1	M8871	Conveyor Assy, Folding SB
	M10015	Conveyor Assy, Folding, TB

### GAS BURNER COMPONENTS

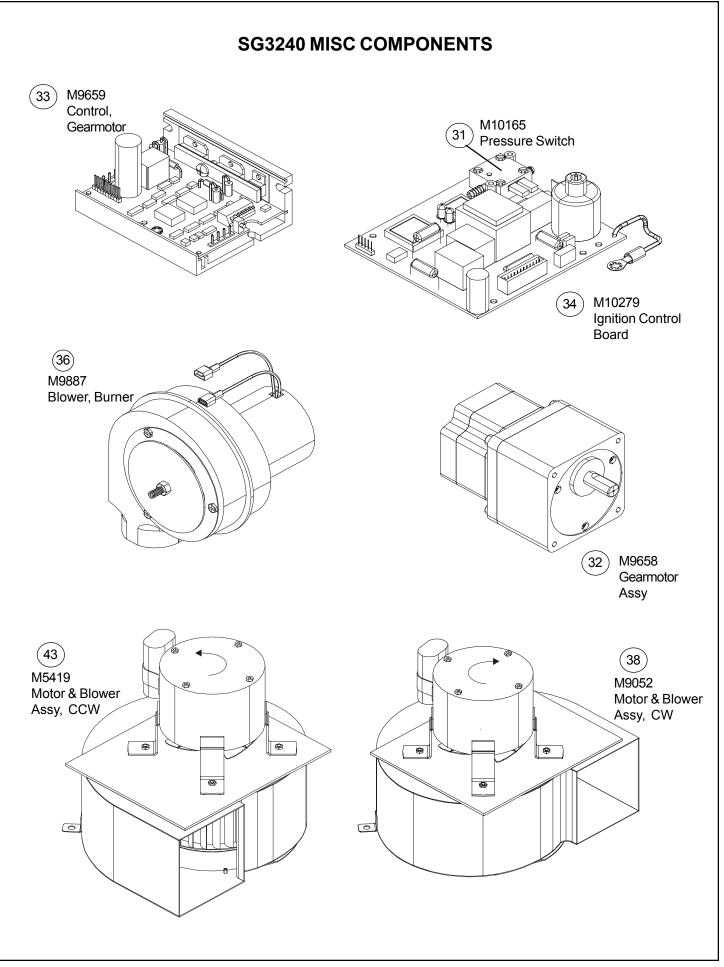
Ref No.	•	Part No.	Description
		M9748	Burner Assy., Complete
34	$\checkmark$	M10279	Ignition Control Board, Programmable
31	_	M10165	Pressure Switch Kit
	[	NOTE:	The M10165 is mounted on the M10279,
			Ignition Control and M10048, Interface Board.
			Do not purchase M10165 ifyou are purchasing
			M10279 or M10278.
	•	M8835	Flame Tube Support Assy, outer
86	V	M9887	Combustion Blower & Motor Assy

## GAS BURNER COMPONENTS-CONT'D.

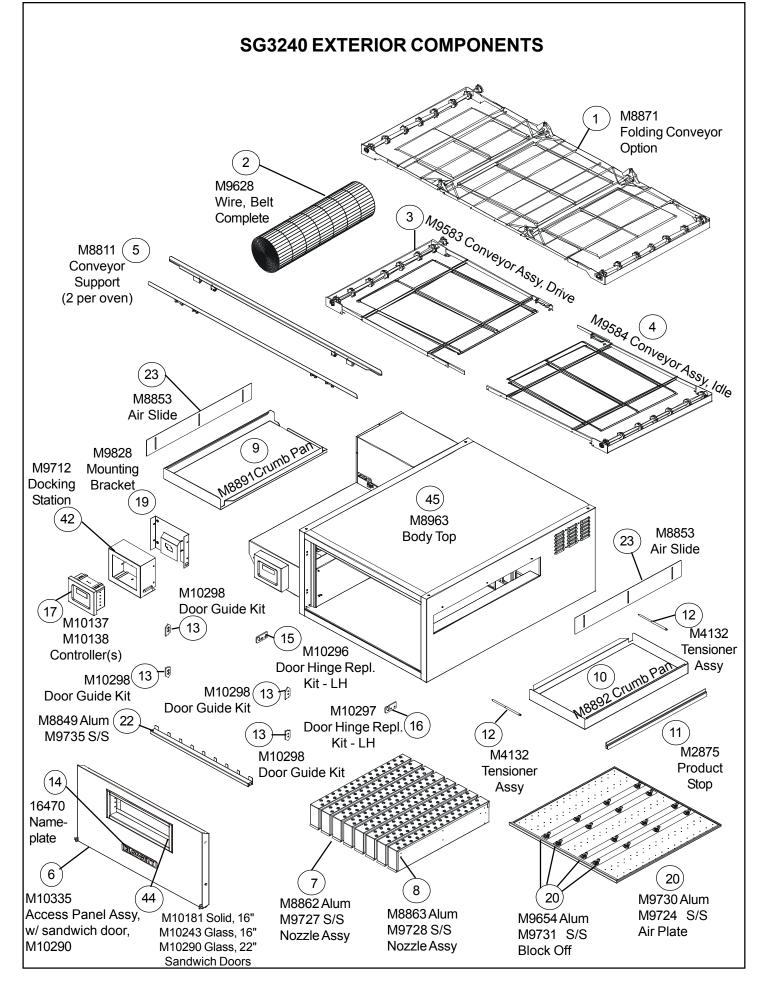
Ref. No.	Part No.	Description
지 고 고 고	M10182 M10184 M0415 M2690 M0697 M4371 M4370 M8999 See Note	Pilot Burner & Ignitor Assy, Nat Pilot Burner & Ignitor Assy, LP Flame Sensor Probe Orifice, Pilot LP Orifice, Pilot Nat Orifice, Main Burner LP Orifice, Main Burner Nat Gas Valve, Nat Gas Valve, LP
[	NOTE:	For LP gas order M8999 & M5292
	M5291 M5292 M8919 M9674 M9705 M0248 21225 M8924	Conversion Kit, LP to Nat Conversion Kit, Nat to LP Flame Tube Assy Elbow, 1/2", 45°, black iron Pressure Tubing, polyurethane (30") Pilot Tubing, .79' Elbow, 1/4T x 1/8 npt (goes on valve) Plate, Block Off (Gas Pipe Slot)

## CONVECTION COMPONENTS

Ref. No.	Part No.	Description
	M5419	Motor, Blower CCW
	1 M9052	Motor, Blower CW
18 🗹	1 M9829	Probe, RTD, 2" blower compartment
	M10201	Insulation Kit, Blower Housing
7	M8862	Nozzle Assy, Aluminum
		(1 hole in back) 4 per oven
8	M8863	Nozzle Assy, Aluminum
		(2 holes in back) 4 per oven
7	M9727	Nozzle Assy, S/S
		(1 hole in back) 4 per oven
8	M9728	Nozzle Assy, S/S
		(2 holes in back) 4 per oven
22	M8849	Support Bar, Nozzles, Aluminum
22	M9735	Support Bar, Nozzles, S/S
21	M9724	Air Plate, Aluminum
21	M9730	Air Plate, S/S
20	M9654	Block Off Strips, Aluminum
20	M9731	Block Off Strips, S/S



5



Download from Www.Somanuals.com. All Manuals Search And Download.

6

#### JUNE 26, 2001

#### **EXTERIOR COMPONENTS**

Ref. No.	Part No.	Description
6 ♦	M10335	Front Access Panel Assy w/sandwich door All units
	NOTE:	M10335 comes with bottom gasket, front
		access panel, glass door 22", and slotted
		pivot plates L&R. If you are upgrading <b>to</b> a
		22" Sandwich door from a 17" Sandwich door
		you must purchase this whole assy to
		convert your oven.
15	M10296	Door Hinge Repl. Kit LH Replaces M9825
16	M10297	Door Hinge Repl. Kit RH Replaces M9826
13	M10298	Door Guides Repl. Kit
		Replaces M9823 & M9824
	M0010	Upper left/right, Lower left/right Gasket, Bottom (for front access panel door)
44	M8910 M10181	Sandwich Door Assy, 17"x 5" Solid, w/handle
44		Ovens before 08/15/00
44	M10243	Sandwich Door Assy, 17"x 5" Glass, w/handle
	10110210	Ovens before 08/15/00
	M10290	Sandwich Door Assy, Glass, w/handle 22"
		Ovens after 08/15/00
	NOTE:	If you currently have a 17" sandwich door
		(Ovens before 08/15/00) and want to convert
		to a 22" sandwich door you must order
	M10100	M10335 Front Access Panel Assy to convert.
	M10128	Handle Kit, 16 1/2" For M10181 & M10243 Ovens before 08/15/00
	M4275	Handle Kit, 22" For M10290
	101-1270	Ovens after 08/15/00
	M8890	Access Panel Assy, (Elec. Box Door)
	M9614	Access Cover, Rear of elec. box (4 holes)
		(Units before 01/01/2000)
19	M9828	Bracket, Mounting, remote control
42	M9712	Docking Station, for remote control assys
11	M2875	Product Stop
14	16470	Nameplate, Blodgett, 10"
	16677	Speed Nut, Qty 3 per oven used w/16470
	M4222 M9948	Product Extension, 10" Product Extension, 15"
	21390	Legs, 17-1/4" w/ Casters (Dbl Oven)
	21000	(Set of 4)
	21391	Legs, 23-1/4" w/ Casters (Sgl Oven)
		(Set of 4)
	M9844	Chimney Kit, dbl
	M9845	Chimney Kit, tpl
	M9846	Chimney Kit, sgl
	M3828	Pins, Stacking
	M10200	Stacking Trim Kit, Complete
		Contains oven body trim, electrical box trim & heat shield
	M9979	A neat shield Heat Shield Kit
	M9706	Lexan Decal, for Controller
	21826	Installation Hose, 36"
	21242	Installation Hose, 48"
	-	· -

#### **EXCLUSIVE TO EXPORT**

Ref. No.		Part No.	Description
		M8869	Body Back, Lower
		M8870	Body Back, Upper
45		M8963	Body Top
9		M8891	Crumb Pan, Drive, Sld
10		M8892	Crumb Pan, Idle, Sld
		M8893	Crumb Pan, Drive, w/holes
~~		M8894	Crumb Pan, Idle, w/holes
23		M8853	Slide, Air Adjustable
~~		M7132	Thumb Screws, for M8853
29	M	M8979	Element Assy., 415/240V 3 Phase, 4 Wire Gen Exp, CE
29	$\checkmark$	M9617	Element Assy., 400/230V 3 Phase, 4 Wire Gen Exp, CE
		M10526	Element, Individual, 415/240V,
		10110020	3 Phase, 4 Wire Gen Exp, CE
		M10527	Element, Individual, 400/230V
		IIII OOLI	3 Phase, 4 Wire Gen Exp, CE
	☑	M10184	Pilot Burner & Ignitor Assy., LP
		M10182	Pilot Burner & Ignitor Assy., Nat
		M10191	Gas Conversion Kit, Nat to LP/But
			Gen Exp & CE except France & Belgium
		M10190	Gas Conversion Kit, LP/But to Nat
			Gen Exp & CE except France & Belgium
	$\checkmark$	M10462	Gas Conversion Kit, Nat to LP/But CE
			France and Belgium only
		M10316	Gas Conversion Kit, LP to Nat Japan Only
		M10317	Gas Conversion Kit, Nat to LP Japan Only
	$\checkmark$	M3167	Fuseholder CE, Gen Exp
	$\checkmark$	M8592	Fuse, 5 Amp, 5x20mm CE, Gen Exp
		M4542	Terminal Block, DIN rail mounted
			(for 3 phase, 4 wire ovens)
			(Qty 4 per oven)
		R0164	Terminal Block, DIN Rail mounted
		D0466	(Qty 2 per oven, gas ovens)
		R0166	Ground Block, DIN Rail mounted
		D1500	(Qty 1 per oven) used w/M4542
		R1580	End Stop, DIN Rail mounted
		M9477	DIN Rail
			NOTEO

NOTES:

BLODGETT OVEN COMPANY, 50 Lakeside Avenue, Burlington, Vermont 05401 USA Telephone: (802) 860-3700 (800) 331-5842 Fax: (802) 860-3732 Maytag Foodservice Division Free Manuals Download Website <u>http://myh66.com</u> <u>http://usermanuals.us</u> <u>http://www.somanuals.com</u> <u>http://www.4manuals.cc</u> <u>http://www.4manuals.cc</u> <u>http://www.4manuals.cc</u> <u>http://www.4manuals.com</u> <u>http://www.404manual.com</u> <u>http://www.luxmanual.com</u> <u>http://aubethermostatmanual.com</u> Golf course search by state

http://golfingnear.com Email search by domain

http://emailbydomain.com Auto manuals search

http://auto.somanuals.com TV manuals search

http://tv.somanuals.com