$N \cdot E \cdot A \cdot R$ owner's guide

MODELS A2, A6, A8, & VARIATIONS

A-SERIES ENVIRONMENT-PROOF INDOOR/OUTDOOR LOUDSPEAKERS



NEAR A-SERIES ENVIRONMENT-PROOF INDOOR/OUTDOOR LOUDSPEAKERS


BRACKET INSTALLATION







90-DEGREE ADJOINING SURFACES (secure both ends)



CANTED

A6 and A8 models are too heavy for this type of mounting

WARNING: Mounting brackets must be secured in accordance with local codes. If in doubt, consult a professional contractor to determine the integrity of the structure to which the bracket will be attached. When required, a user-supplied safety strap can be secured to the back of the speaker cabinet using the threaded brass insert and supplied screw.

MULTIPLE SPEAKERS AND SOUND COVERAGE

Placement is critical when the goal is smooth, even sound coverage of an area. Horizontal and vertical dispersion usually vary with 2-way speakers, so installation orientation should be consistent. Models A6 and A8 deliver about 110 and 100 degrees of horizontal sound coverage, respectively, while the coaxial A2 provides about 90 degrees. Too great a distance between any 2 speakers will create a dead spot in the coverage. When in doubt, use more speakers to ensure adequate coverage.

OTHER FACTORS TO CONSIDER

Distance is not the only factor affecting sound intensity. Others that should be considered in the planning phase are adjacent surface reinforcement and environmental effects such as temperature extremes and humidity (mainly in outdoor installations).

LOW FREQUENCY OUTPUT

Bass output level depends on a speaker's location. The more reflecting surfaces in proximity to the speakers (walls, ceilings, floors), the greater the bass output. Therefore, speakers mounted in free space (e.g., hanging from an overhead support) will produce comparatively less bass output.

UNDERPOWERING VS. OVERPOWERING

Most speaker damage is caused by amplifiers with too little power. An overdriven amp sends clipping distortion to the speakers. Clipping is usually audible; it may vary from a harsh sound to a fuzzy or blurry sound. If you hear clipping at loud volume levels, turn down the volume until the distortion is no longer present. Damage caused by operating the speakers at distorted volume levels is not covered by the warranty.

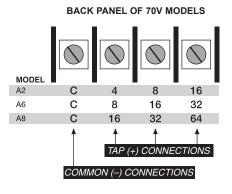
PAINTING

The speaker cabinet and grille can be painted with a thin coat of spray paint. Remove the grille and mask the speaker assembly so that only the cabinet gets painted. Then, if desired, spray the grille lightly to avoid plugging the holes.

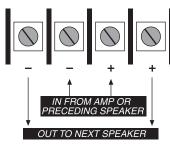
MAINTENANCE

None required. Speaker cabinets can be wiped clean with a soft, damp cloth.

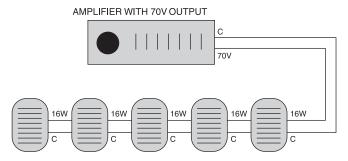
BACK-PANEL CONNECTIONS



BACK PANEL OF 8Ω MODELS



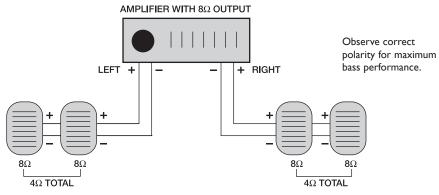
EXAMPLE OF 70V SYSTEM CONFIGURATION



5 SPEAKERS CONNECTED IN PARALLEL USING 16W TAPS

NOTE: The total number of speakers multiplied by the tap value cannot exceed the output power (in watts) of the 70V amplifier. The above example shows 5 speakers. Using the 16W taps, you need an amplifier with at least $(5) \times (16) = 80$ W. A good rule of thumb is to select an amplifier with 20% greater power; in this case, an amplifier that delivers about 100W.

EXAMPLE OF 8Ω SYSTEM CONFIGURATION



2 SPEAKERS PER CHANNEL CONNECTED IN PARALLEL

Download from Www.Somanuals.com. All Manuals Search And Download.

SPECIFICATIONS

MODEL NUMBER	A2 / A2T	A6 / A6T	A8 / A8T
LF Driver	6" MDT	6" MDT	8" MDT
HF Driver	½" Polycarbonate	1" Titanium	1" Titanium
Freq. Response (-10 dB)*	55 Hz to 20 kHz	50 Hz to 20 kHz	45 Hz to 20 kHz
Impedance	8-ohm / 70V	8-ohm / 70V	8-ohm / 70V
Power Handling (8-ohm/70V)	100W / 16W	150W / 32W	175W / 64W
Sensitivity (1M/1W, 8-ohm)	88 dBspl	89 dBspl	91 dBspl
Additional Taps (70V)	8W, 4W	16W, 8W	32W, 16W
Dispersion Angles	Horiz 90° Vert 90°	Horiz 110° Vert 45° (up), 35° (down)	Horiz 100° Vert 45° (up), 35° (down)
Speaker Dimensions	9" dia. x 8" D	71/8" W x 137/16" H x 711/16" D	10 ¹ / ₄ " W x 17 ⁷ / ₈ " H x 10 ⁷ / ₈ " D
Product Weight	8 lb. / 10 lb.	11 lb./ 12 lb.	18 lb. / 20 lb.
Terminations	Gold-Plated, Rust Proof Barrier Strip		
Cabinet Color	Black, Green, White		

^{*}Half-Space Response

NEAR TECHNOLOGIES

NEAR® A-Series Armadillo® loudspeakers feature NEAR's unique technologies that improve sound quality and operating reliability. All models feature NEAR's MDT (Metal Diaphragm Technology) and MLS (Magnetic Liquid Suspension).

Unique MDT™ (Metal Diaphragm Technology):

- · High rigidity and low mass of metal versus traditional papers and plastics
- Extremely stable cone structure over long periods of time
- · Fast transmission of sound through the diaphragm means low energy storage
- Special anodizing process creates a ceramic coating for increased stiffness
- · Efficient heat-sinking of voice coils under long-term, high-power situations

Patented MLS™ (Magnetic Liquid Suspension):

- · Voice coil is constantly centered for lower distortion
- · Voice coil is more efficiently heat-sinked by fluid instead of air
- · Greater linearity is accomplished because the mechanical spider is eliminated
- · Constant lubrication of the gap prevents oxidation from outdoor use



Ramsey, NJ 07446 U.S.A.
201-934-8500 • Fax 201-934-9832
e-mail: nearspeakers@bogen.com • www.nearspeakers.com

Specifications are subject to change without notice. ©2000 Bogen Communications, Inc.

Download from Www.Somanuals.com. All Manuals Search And Download.

Free Manuals Download Website

http://myh66.com

http://usermanuals.us

http://www.somanuals.com

http://www.4manuals.cc

http://www.manual-lib.com

http://www.404manual.com

http://www.luxmanual.com

http://aubethermostatmanual.com

Golf course search by state

http://golfingnear.com

Email search by domain

http://emailbydomain.com

Auto manuals search

http://auto.somanuals.com

TV manuals search

http://tv.somanuals.com