BookEndz[®] Owner's Manual

DOCKING STATION FOR THE APPLE® 17" MacBook Pro®

Download from Www.Somanuals.com. All Manuals Search 2009 OlympicControls Corp.

THANK YOU

Thank you for purchasing the **BookEndz**[®] Dock for your MacBook Pro[®] Computer. The purpose of the **BookEndz**[®] Dock is to eliminate the hassles, headaches, wear & tear, and delays that arise from having to plug in all of your peripheral cables each time you want to use them. Once the cables are plugged into the dock, all you need to do is slide in your **BookEndz**[®] Dock and you are connected to everything at once.

Prior to using you new **BookEndz**[®] Dock, take a few minutes to read through this manual. It contains important information regarding the use of your new **BookEndz**[®] Dock.

TABLE OF CONTENTS

Installing Your New BookEndz [®] Dock	4
17" MacBook Pro [®] - Features & Ports	5
BookEndz [®] Dock - Features & Connectors Top View	6
BookEndz [®] Dock - Features & Ports Front View /Rear View	7
Docking and Undocking Your BookEndz ® Dock	8
Limited Warranty	9
Product Registration	10


INSTALLING YOUR NEW BookEndz® DOCK

- 1. Place the **BookEndz** Dock on the flat surface on which it will be used and plug all of your external devices into the **BookEndz** Docking Station (video monitor, network, modem, etc.).
- 2. Shut down the MacBook Pro and close the LCD screen.
- 3. Move the release handle to the vertical position. Place the MacBook Pro on to the BookEndz Dock. Make sure that the ports of the MacBook Pro align with the connectors of the BookEndz Dock. Once those ports are lined up push left hand side of Docking Station into the ports on the laptop.
- 4.Restart your MacBook Pro and allow your peripheral devices to bootup.
- 5. To travel with your MacBook Pro, shut down your MacBook Pro and all external devices and close the LCD screen. It is not necessary to unplug them from the dock. Move the release handle to the vertical position. The **BookEndz** Dock will gently undock from your MacBook
- 6. Refer to page 8 for more details on docking and undocking.
- 7. This Docking Station comes with an AC/DC power adaptor to power the USB Hub included in the BookEndz Docking Station.
- Download from Www.Somanuals.com. All Manuals Search And Download.

4

THE 17" MacBook Pro FEATURES & PORTS

Your 17" MacBook Pro has eight side panel ports and features as shown:

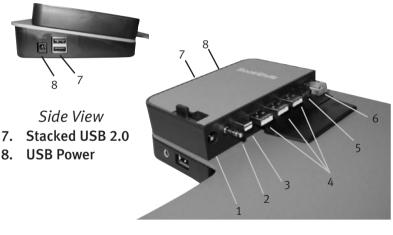


- 1. MagSafe Power
- 2. Gigabit Ethernet
- 3. Firewire 800

- 4. USB's 2.0
- 5. Mini Display Port
- 6. Audio In
- 7. Audio Out

BookEndz[®] DOCK FEATURES & CONNECTORS Top View


The connectors shown below mate with those on your MacBook Pro and allow you to easily dock and undock with your external devices.



- 1. Headphone Out
- 2. Audio In
- 3. Mini Display Port 6. Gigabit Ethernet
- 4. USB 2.0
 - 5. Firewire 800

BookEndz[®] DOCK FEATURES & PORTS

Plug all of your peripherals into the ports shown below on the rear of your **BookEndz** Dock. Be sure all peripherals are turned off prior to connecting them to your **BookEndz** Dock.



DOCKING AND UNDOCKING YOUR BookEndz® DOCK

Docking your **BookEndz** Dock into the MacBook Pro is simple, quick, and easy. With your MacBook Pro shutdown (not asleep), position the dock on the flat surface you intend to use it on. Align the connectors on the **BookEndz** Dock, with the ports on the MacBook Pro, and gently push the **BookEndz** Dock until docking is complete.

To undock, shutdown the MacBook Pro and move the release handle to the vertical position. The **BookEndz** Dock will gently undock from your MacBook Pro .



LIMITED WARRANTY

OlympicControls Corp. ("Manufacturer") warrants this **BookEndz**[®] product to be free from defects caused by faulty materials or poor workmanship for a period of one year from the date of shipment to the initial user of the product. This liability of manufacturer under this warranty is limited to replacement or repair at its option.

The foregoing warranty is subject to the following conditions that must be met:

- a) Manufacturer is promptly notified in writing within ten (10) days after the discovery of such defect, and
- b) The defective unit is returned to Manufacturer, freight prepaid, within ten (10) days of the discovery of such defect, and
- c) Manufacturer's examination of such units shall disclose to its reasonable satisfaction that such defects exist and have not been caused by misuse, neglect, improper installation, repair, alteration or accident caused by parties other than manufacturer.

Manufacturer's products are not authorized for use as critical components in life support devices or systems which are intended for surgical implant into the body to sustain life. A critical component is any component of a life support device or system whose failure to perform can be reasonably expected to cause the failure of the life support device or system or to affect its safety and effectiveness.

This warranty is the only warranty made to any person by OlympicControls Corp. and is in lieu of all other express warranties. IMPLIED WARRANTIES OF MERCHANTABILITY AND FITNESS FOR A PARTICULAR PURPOSE ARE HEREBY DISCLAIMED. The remedies set forth in this warranty shall be the exclusive remedies available to any person for breach of this warranty. Under no circumstances shall Manufacturer be liable to any person for incidental or consequential damages, whether arising out of breach of warranty or other contract, negligence, strict liability or other tort, or otherwise.

No waiver or modification of the Warranty or any of its terms shall bind OlympicControls Corp. unless in writing and signed by an officer of OlympicControls Corp.

Apple and MacBook are registered trademarks of Apple Computer Inc. **BookEndz**[®] is a registered trademark of OlympicControls Corp. All other product names are trademarks or registered trademarks of their respective holders.

Features and specifications are subject to change without notice.

BookEndz Product Registration

\Box Mr. \Box Ms. \Box Mrs.	
First Name	
Last Name	
Company	
Address	
City	
Telephone Number	
Fax Number	
Email Address	
Where Purchased	
Purchase Date	
Model Number	
Serial Number	

Please Fax to 1-847-742-5686 Or email sales@bookendzdocks.com

Docking Stations for Apple Computers

BookEndz®

1250 Crispin Drive Elgin, Illinois 60123 USA

Toll Free: 888-622-1199 Phone: 847-742-3566 Fax: 847-742-5686

E-mail: Sales@BookEndzdocks.com www.BookEndzdocks.com

Pub. No. BE-10341

BookEndz is protected by US Patent #5,186,646 and produced by OlympicControls Corporation rownload from Www.Somanuals.com. All Manuals Search And Download Free Manuals Download Website <u>http://myh66.com</u> <u>http://usermanuals.us</u> <u>http://www.somanuals.com</u> <u>http://www.4manuals.cc</u> <u>http://www.4manuals.cc</u> <u>http://www.4manuals.cc</u> <u>http://www.4manuals.com</u> <u>http://www.404manual.com</u> <u>http://www.luxmanual.com</u> <u>http://aubethermostatmanual.com</u> Golf course search by state

http://golfingnear.com Email search by domain

http://emailbydomain.com Auto manuals search

http://auto.somanuals.com TV manuals search

http://tv.somanuals.com