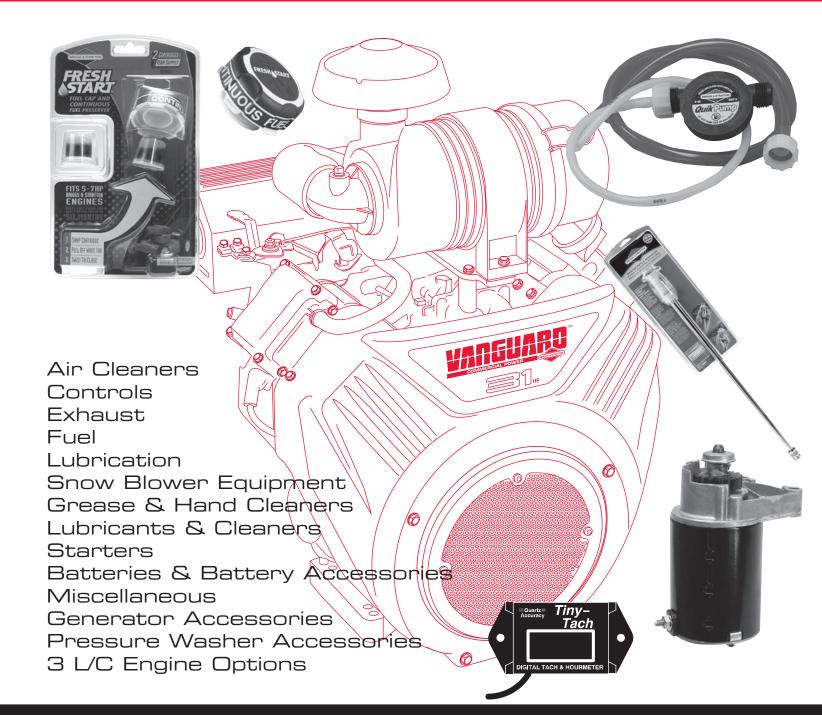


## BRIGGS&STRATTON Accessories Catalog



Download from Www.Somanuals.com. All Manuals Search And Download.

# TABLE OF CONTENTS

## **AIR CLEANERS**

DUAL ELEMENT AIR CLEANER KITS
REMOTE AIR INTAKE KITS1
TWO STAGE CENTRIFUGAL AIR CLEANER

## CONTROLS

THROTTLE CONTROLS
REMOTE THROTTLE CONTROL BRACKET4
REMOTE CHOKE ADAPTER

## **EXHAUST**

STANDARD MUFFLER DEFLECTORS, STANDARD MUFFLER LOCKNUTS & EXHAUST ELBOWS	
Models 60000, 80000, 90000 & 110000	
128400 & Vanguard™ 1184009	
Intek™ Models 110600, 111600, 121400,	
121600, 126600	
12D400.       11         Model 130000.       12         Models 133400 & 138400       13         Models 170000, 185400 & 190000       13         Model 190000.       14         Model 20A400, 20B400, 20C400, 20D400, 20E400, 20F400, 20G400, 201400, 202400, 20E400, 20F400, 20F	
203400, 204400, 205400, 206400, 207400	
21B900, 212700, 212900	
320000       19         Model 280000       20         Models 28AH00, 28CH00, 31G700 & 28N700       21         Models 28P700, 28Q700, 311700 & 312700       22         Vanguard™ Models 290000, 300000 & 350000       23         Vanguard™ Models 290000, 300000 & 350000       24         Vanguard™ Models 290000, 300000, 350000       25	

Vanguard™ Models 380400, 380700, 381400	
& 381700	26
Models 400000, 420000, Intek™ 405700,	
406700, 407700, 445700, 446700	27
Vanguard <sup>™</sup> Models 540000 & 543400	28

## FUEL

FUEL TANKS FOR REMOTE MOUNTING	9
FUEL SHUT-OFF VALVES, IN-LINE FUEL FILTERS 29	9
FUEL STRAINERS, FUEL GAUGES	)
FUEL LINES, FUEL CLAMPS	)
FUEL CANS, FUEL STABILIZERS, & FRESH START <sup>™</sup> 31	1
FUEL CANS, FUEL CONTAINER SUMMARY	2

## LUBRICATION

OIL, GEAR LUBE
OIL GARD® KITS, EXTENDED OIL FILL KITS
DIPSTICKS, VALVE COVER OIL FILL
OIL MINDERS, OIL FILTER ADAPTER,
OIL DRIP TRAY
REMOTE MOUNTING OIL FILTER KITS
OIL DRAIN PLUGS & FITTINGS
OIL PRESSURE SWITCH, OIL DRAIN VALVE
AND HOSE

## **SNOW BLOWER EQUIPMENT**

BLOCK HEATERS	5
---------------	---

## **GREASE & HAND CLEANERS**

THREAD COMPOUND AND ANTI-SEIZE
LUBRICANT, GREASE GUN KIT & REFILL,
HAND CLEANERS

## **LUBRICANTS & CLEANERS**

## **STARTERS**

12 AND 120 VOLT ELECTRIC STARTER KITS	9
120 AND 230 VOLT ELECTRIC STARTER	
KITS, IGNITION SWITCHES 4	0
STARTER PANELS, STARTER SOLENOID4	1
REWIND STARTER GUARDS & HANDLE 4	1
ROPE GUIDE, SPARK PLUG SHIELD4	2
DEBRIS GUARDS	2

# TABLE OF CONTENTS

## 

## **MISCELLANEOUS**

AMMETER & HOUR METER, DIGITAL TACHOMETER 44
STUB SHAFT KITS
STUB SHAFT & ALIGNMENT PIN COMBINATIONS 45
FIX-A-THREAD KITS, AEROSOL SPRAY PAINT
MAINTENANCE MINDER™, NORAM™
REDUCTION GEAR BOXES
ADAPTER PLATE, SPACER KIT, SPARK
PLUGS, TIRE SEALANT, OIL PUMP KIT48

## **BRIGGS & STRATTON POWER PRODUCTS GENERATOR ACCESSORIES**

STORAGE KITS, WHEEL KITS, FUEL GAUGES	. 49
12-VOLT BATTERY CHARGE CABLES	. 49
WEATHERGUARD KIT, TRANSFER SWITCH	. 50
GENERATOR ACCESSORY MATRIX	. 50

## **BRIGGS & STRATTON POWER PRODUCTS** PRESSURE WASHER ACCESSORIES

WASHES, DEGREASER, BRUSHES, WAND,	
HOSES	1

SPRAY TIP, WANDS, SPRAY NOZZLE, SIPHON	
NOSE & FILTER, BRUSH KIT, WATER BROOM	52
POWER WASHER ACCESSORY MATRIX CHART	53
EXTENSION, BRUSH, QUICK CONNECTS,	
ADAPTERS, PUMP SAVER, QUICK CONNECTS,	
CLEANING KIT	53

## **3L/C ENGINE OPTIONS**

ELECTRICAL CONNECTORS, FAN MOTOR KIT	55
FUEL FILTER	55
STARTER RELAY, DIGITAL TACHOMETER AND	
HOURMETER, TRANSDUCER, TINY TACH	
ADAPTER, RESERVE TANK FOR RADIATOR	56
3 CYLINDER VANGUARD™ LIQUID COOLED	57

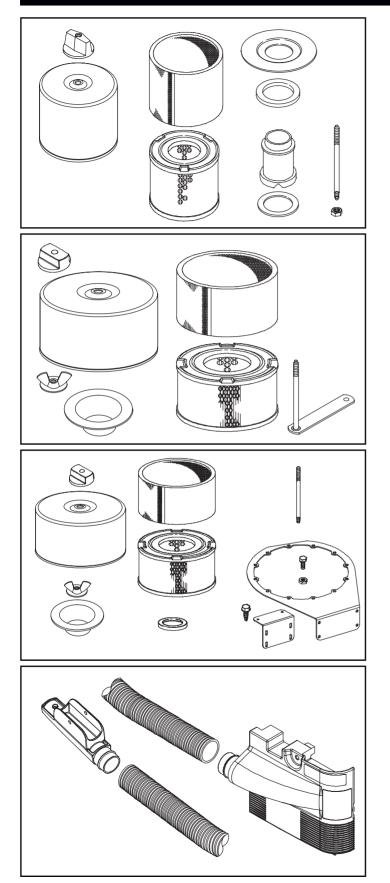
## MANUALS/CD'S

Technical Manuals, Troubleshooting	
Guides & Parts Catalogs58	

# NOTES

- **CAUTION:** Outlets on muffler deflectors must not point towards fuel tank, carburetor or air cleaner.
  - Spark arresters are U.S. Forest Service approved.
  - Muffler guards, labeled TUV in the illustrations, have passed European Safety Standards.
  - Where part numbers of individual fasteners are shown, they must be ordered separately.
  - See IPLs for other date codes, mounting hardware, P/Ns and specific parts replacement Information.
  - Because Briggs & Stratton engines power a wide range of equipment, space limitations or interference may prevent using an accessory on an application. Check equipment for potential interference before ordering any accessory.

# **AIR CLEANERS**



## **DUAL ELEMENT AIR CLEANER KITS**

Extends service intervals. Combines proven features of automotive type paper cartridge and Oil-Foam pre-cleaner for longer life.

<u>Part No</u> .	<u>Models</u>
393766	2 and 3 HP horizontal crankshaft engines with 2-piece flo-jet carburetors only and 2 through 5 HP horizontal and vertical crankshaft engines equipped with Vacu- Jet and Pulsa-Jet carburetors with oil foam air cleaners only.

<u>Part No.</u> 393459

## **Models**

7 and 8 HP horizontal crankshaft engines with 2-piece flo-jet carburetors only.

Part No.	
399644	

## **Models**

10 and 11 HP vertical crankshaft engines with 1-piece flo-jet carburetors (pre world class carburetors only) Features larger capacity automotive type paper cartridge and Oil-Foam pre-cleaner for extended life.

Note: Stud in this kit has a #10-32 UNF-2A thread.

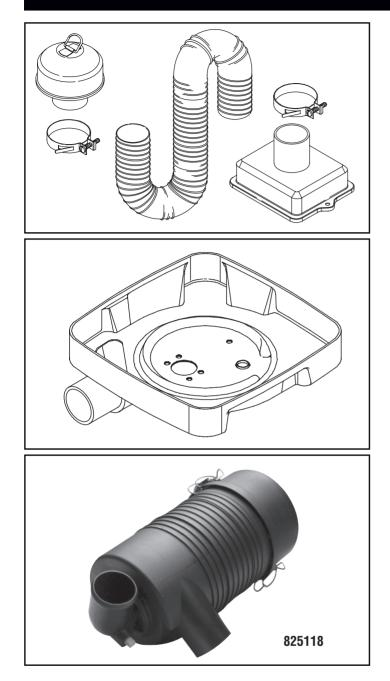
## **REMOTE AIR INTAKE KITS**

<u>Part No.</u>
498204*

Models Kit for Quantum® power engines (including mounting hardware). Mount intake head at a remote location, e.g., handle bar. (Does not include air cleaner element)

\*Do not use these remote air intake kits on engines built after code date 95073100.

# **AIR CLEANERS**



## **REMOTE AIR INTAKE KITS**

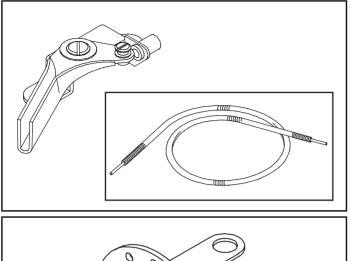
<u>Part No.</u> 492206	equipped with	orizontal crankshaft engines n air cleaner design as t hood at a remote location.
<u>Part No.</u>	<u>Quantity</u>	Description
494345	1	Tubing kit (3 ft/.9m hose and 2 hose clamps, part number 94489)
492178	1	Air cleaner cover
492179	1	Hood
<i>Part No.</i> 690909*	<u>Models</u> Air cleaner base for Models 294400, 303400 and 350400 Vanguard™ V-Twin engine remote air cleaner. (Remote parts not supplied by Briggs & Stratton.)	

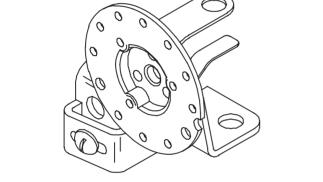
\*Do not use these remote air intake kits on engines built after code date 95073100.

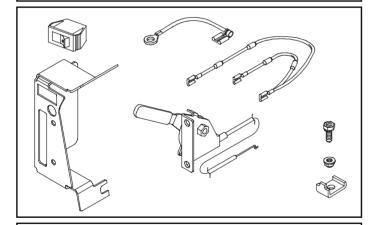
## **TWO STAGE CENTRIFUGAL AIR CLEANERS**

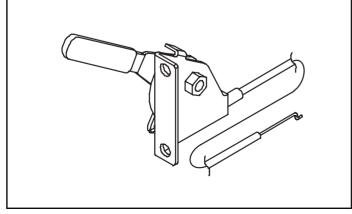
<u>Part No.</u>	<u>Description</u>
825117	Housing & filter assembly, straight end, for <b>2 &amp; 3 cylinder L/C engines</b>
825118	Housing & filter assembly, 90 degree end, for <b>2 &amp; 3 cylinder L/C engines</b>
820263	Filter only for assemblies 825117 and 825118
809670	Housing & filter assembly for <b>31 HP</b> (540000) air-cooled V-Twin
841497	Filter for 809670
821136	Safety filter for 809670

# CONTROLS









## **THROTTLE CONTROLS**

<u>Part No.</u>	<u>Description</u>
691028	Speed control
	level assembly

Order control wire and wire casing (inset) separately.

Part No.	<b>Description</b>	<u>Length</u>
691026	Control wire	78 inches
691025	Wire casing	72 inches
93907	Control wire	100 feet
93908	Wire casing	50 feet

Disc type throttle control allows for remote speed operation.

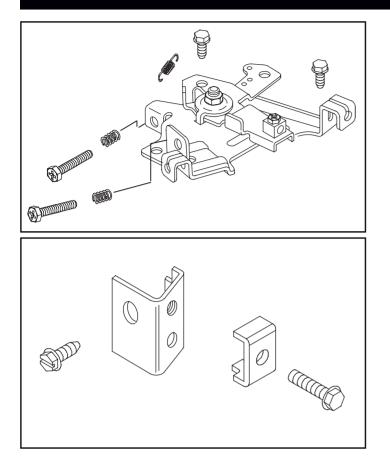
<u>Part No.</u>	Models (horizontal crankshaft and 2-piece flo-jet carburetor)
290062	80000 and 130000 with float feed carburetor
291460	170000, 190000, 200000 and 2300002
299361	220000, 240000, 250000, 300000 and 320000

Part No.Models494052Throttle control for Vanguard™ V-Twin<br/>horizontal crankshaft models. Includes<br/>panel, lever, control wire, rocker switch,<br/>decal and mounting hardware.

Speed control lever assembly for Vanguard<sup>™</sup> V-Twin horizontal crankshaft models.

Part No.	<u>Models</u>
692541	Lever-Control (Used with control lever and/or wire with a "Z" formed end).
692105	Lever-Control (Cable wire with an "L" formed end).

# CONTROLS



## **REMOTE THROTTLE CONTROL BRACKET**

<u>Part No.</u> 715295

 <u>Models</u> Remote throttle control bracket for Vanguard<sup>™</sup> Model 115400 (control cable not supplied by Briggs & Stratton).

## **REMOTE CHOKE ADAPTER**

Part No. Models

497201 Remote choke adapter kit for 170000, 190000, 220000 & 250000 Industrial Plus™ engines. It includes a choke cable bracket, self-tapping screw, casing clamp and screw.

## STANDARD MUFFLER DEFLECTORS

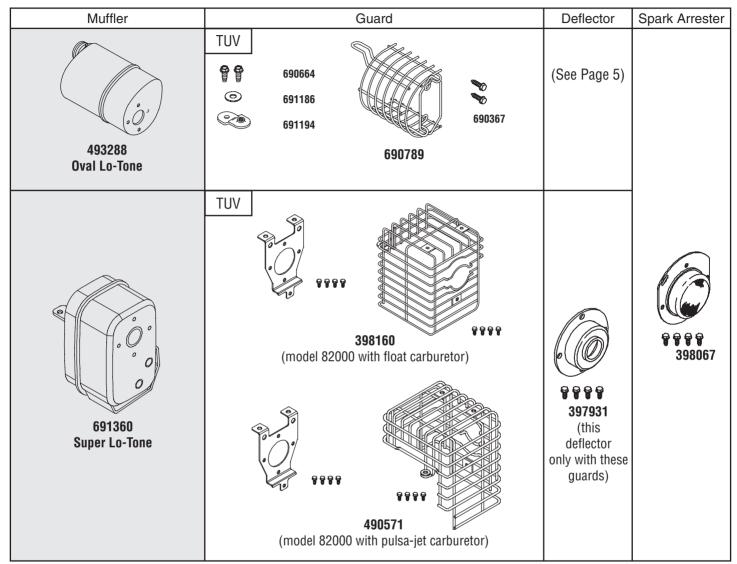
Engine Medels	Side out	CO PPPP Direct out	Reference to the second	Reference to the second	Side out
Engine Models	Deflector	Deflector	Deflector	Deflector	Deflector
60000, 80000, 90000 100000, 110000, 120000	393760	397931	None	396548	393756
85400, 110400, 111400, 115400, 117400, 120400, 121400, 123400, 138400, 185400	393757	395700	393758	None	None
*130000, 170000, 190000	393757	395700	393758	None	None
220000, 230000, 235400, 240000, 245400, 250000, 280000, 290000, 300000, 311700, 320000, 350000, 380000, 400000, 420000	393761	396903	397630	None	None

\*Shallow side out deflector 494423 required with some model 130000 guards (see page 10). Deflectors will not fit over spark arrester.

## **STANDARD MUFFLER LOCKNUTS & EXHAUST ELBOWS**

Engine Models	National Pipe	<u></u>	Ø		45 Љ	90 Љ
	Thread	Locknut	45Љ	90Љ	Street Elbow	Street Elbow
60000, 80000,	1/2" (13 mm)	691720	None	None	None	91812 (60000 only)
90000, 110000	1/2 (10 1111)	091720	None	None	690291	91943
100000, 130000, 170000, 190000 400000, 420000	3/4" (19 mm)	690453	None	692835	94089	94092
220000, 230000, 240000, 250000, 280000, 320000	1" (25 mm)	691808	91415	91296	None	690281

## MODELS 60000, 80000, 90000 & 110000 HORIZONTAL CRANKSHAFT (1/2" OR 13 MM NPT)

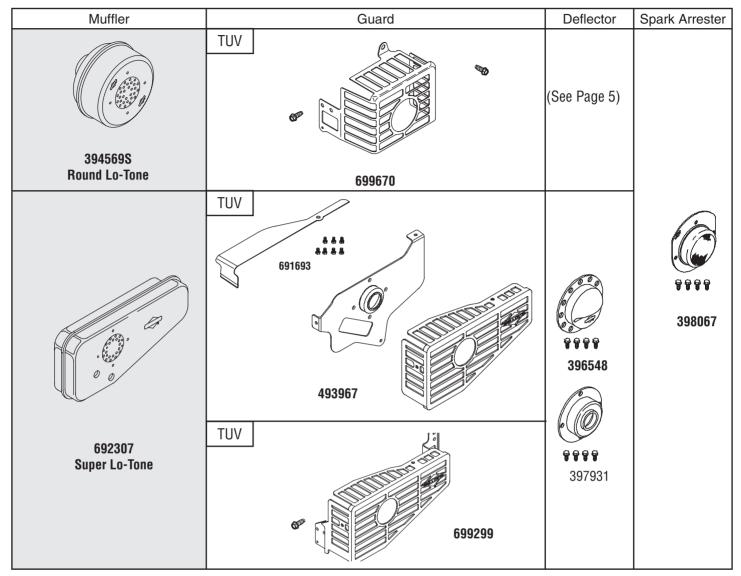


## VANGUARD™ MODELS 85400, 115400 & 117400 HORIZONTAL CRANKSHAFT

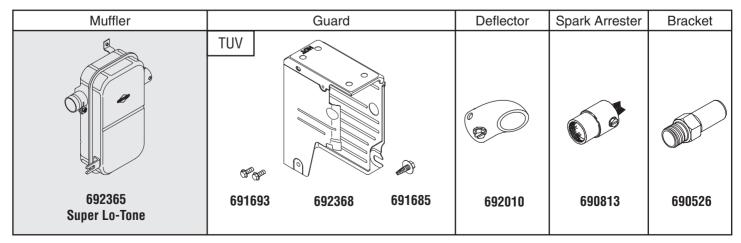
Muffler	Guard	Deflector	Spark Arrester	Bracket
	710074	•	02. 	
715487 Lo-Tone	710332	715230	715491	715287

Note: Muffler brackets are for optional use on high vibration applications.

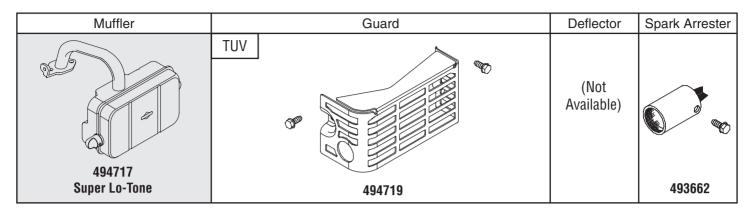
## MODELS 90000, 10A900 & 110000 VERTICAL CRANKSHAFT (1/2" OR 13 MM NPT)



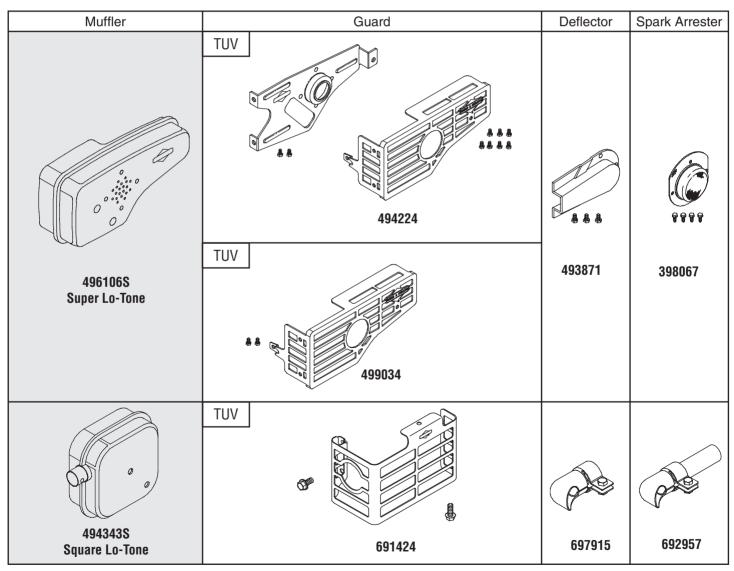
## MODEL 93400 HORIZONTAL CRANKSHAFT



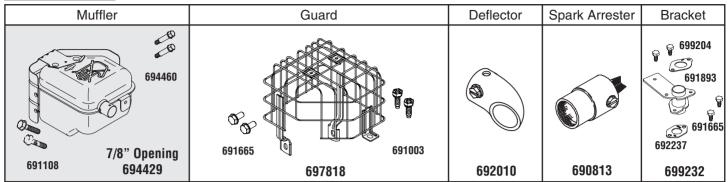
## MODEL 99700 VERTICAL CRANKSHAFT



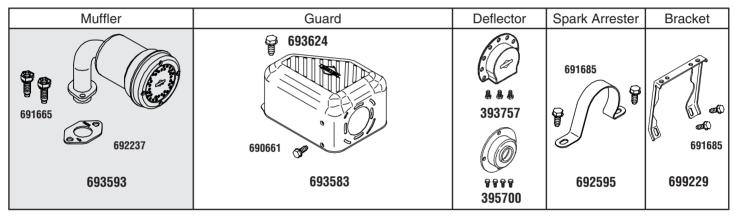
## QUANTUM® MODELS 100000 & 120000 VERTICAL CRANKSHAFT



## INTEK™ MODELS 110400, 111400, 121400 & 123400 (SINGLE CYLINDER) HORIZONTAL CRANKSHAFT



## INTEK™ MODELS 110400, 111400, 120400 & 121400 AFTER DATE CODE 98071900 & 123400 (SINGLE CYLINDER) HORIZONTAL CRANKSHAFT



## VANGUARD™ MODEL 118400 (SINGLE CYLINDER) HORIZONTAL CRANKSHAFT

Note: Muffler brackets are for optional use on high vibration applications.

Muffler	Guard	Deflector	Spark Arrester	Bracket
<b>711239</b>	711243 insulator 711241	(not available)	(not available)	715861 710099

## INTEK™ MODELS 121400, 123400, 124400, 126400, 127400 & 128400 (SINGLE CYLINDER) HORIZONTAL CRANKSHAFT

Muffler	Guard	Deflector	Spark Arrester	Bracket
699231 1-3/8" Opening	(not available)	697816	697817	(not available)

## INTEK™ MODELS 121400 (SINGLE CYLINDER) HORIZONTAL CRANKSHAFT (BEFORE DATE CODE 98072000)

Muffler	Guard	Deflector	Spark Arrester	Bracket
	(not available)		(not available)	
692580		393757		692548

## INTEK™ MODELS 110600 & 126600 (SINGLE CYLINDER) VERTICAL CRANKSHAFT

Muffler	Guard	Deflector	Spark Arrester	Bracket
694248 Muffler (Used After Code Date 99030700). Note: 692275 Muffler (Used Before Code Date 99030800).	691466 Muffler Guard (Used After Code Date 99030700). Note: 692984 Muffler Guard (Used Before Code Date 99030800).	497682 697915	<b>398067</b>	(not available)

## INTEK™ MODELS 111600 & 121600 VERTICAL CRANKSHAFT

Muffler	Guard	Deflector	Spark Arrester	Bracket
		A	A	(not available)
699769	695593	397931	692957	

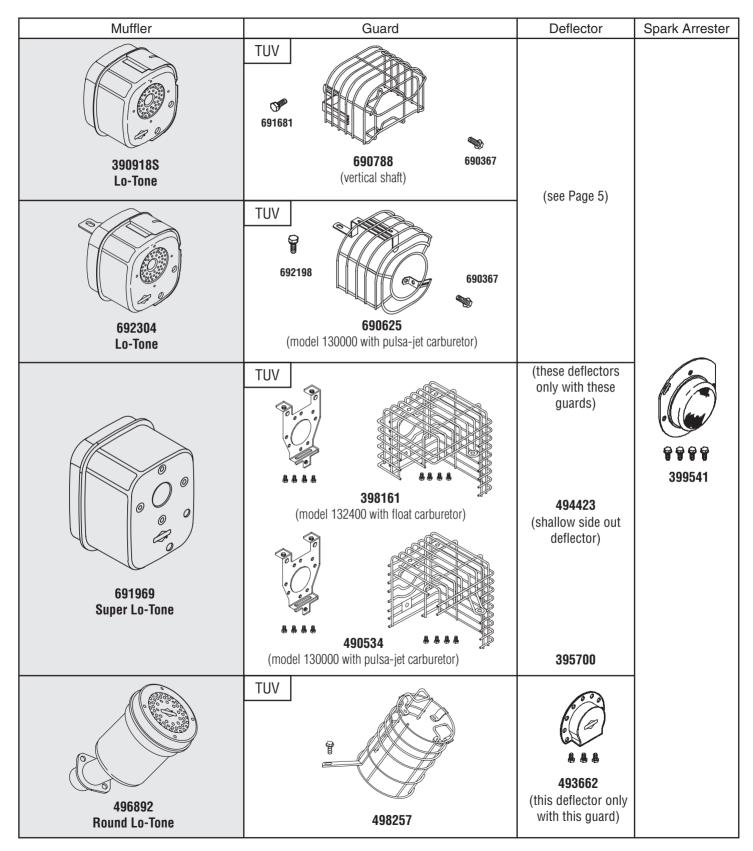
## INTEK™ MODELS 111600 & 121600 VERTICAL CRANKSHAFT (CONTINUED)

Muffler	Guard	Deflector	Spark Arrester	Bracket
692276	692984	396548 396548 497682	(not available)	(not available)
694248	(not available)	(not available)	692957	(not available)

## NTEK™ MODELS 12A400, 12B400, 12C400 & 12D400 (SINGLE CYLINDER SNOW ENGINE) HORIZONTAL CRANKSHAFT

Muffler	Guard	Adapter	Spark Arrester	Bracket
	(not available)	691665 692237 692237 692837 691893	(not available)	691685
699511		699232		695734

## MODEL 130000 HORIZONTAL & VERTICAL CRANKSHAFT (3/4" OR 19 MM NPT)



## MODEL 133400 HORIZONTAL CRANKSHAFT

Muffler	Guard	Deflector	Spark Arrester	Adapter
	TUV 891693	8 <sup>44</sup>		691689 691689 690812 690812
692006 Super Lo-Tone	690811 (691432 for Type No. 0700)	692010	690813	692237

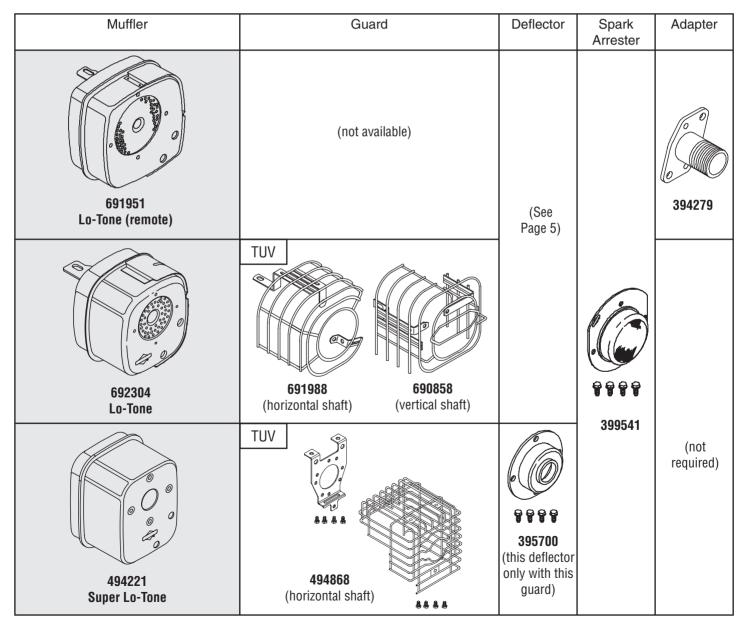
## VANGUARD™ MODEL 138400 HORIZONTAL CRANKSHAFT

Muffler	Guard	Deflector	Spark Arrester	Bracket
715487 Lo-Tone	P       P       P         710074       Image: Comparison of the second s	<b>715230</b> (Also see Page 6)	<b>OCCCCCCCCCCCCC</b>	715287

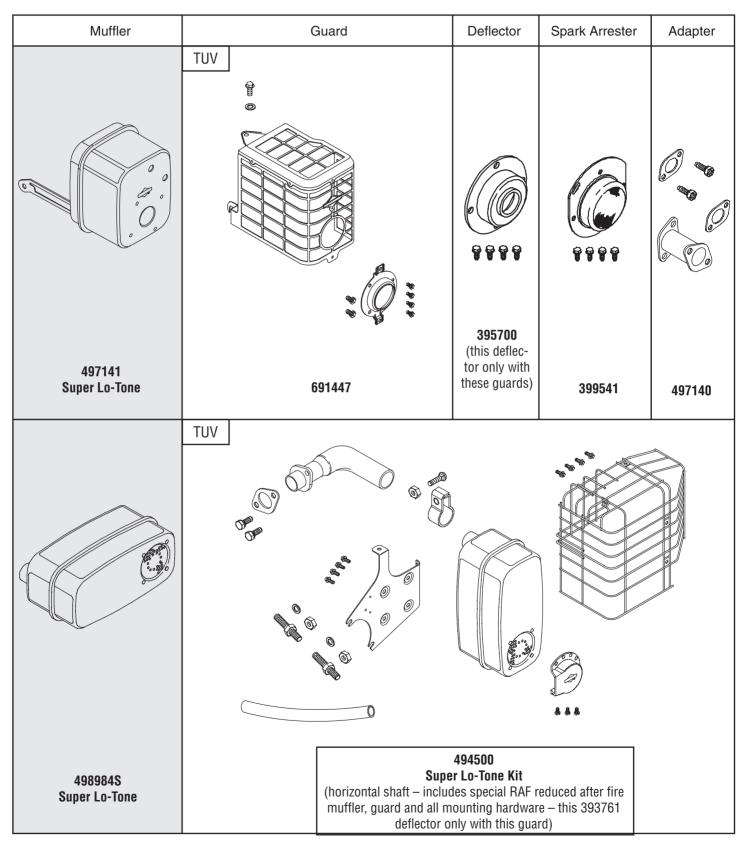
## MODEL 185400 HORIZONTAL CRANKSHAFT

Muffler	Guard	Deflector	Spark Arrester	Bracket
715487 Lo-Tone	<b>P P P</b> 710074 710332	<b>715230</b> (Also see Page 6)	0 0 0 0 0 0 0 0 0 0 0 0 0 0 0 0 0 0 0	715287

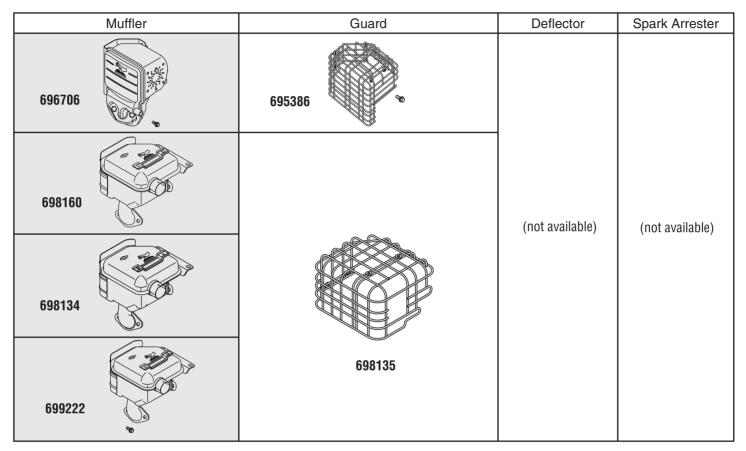
## MODELS 170000 & 190000 HORIZONTAL & VERTICAL CRANKSHAFT (3/4" OR 19 MM NPT)



## MODEL 190000 HORIZONTAL CRANKSHAFT (3/4" OR 19 MM NPT)



## INTEK™ MODELS 20A400, 20B400, 20C400, 20D400, 20E400, 20F400 & 20G400 HORIZONTAL CRANKSHAFT



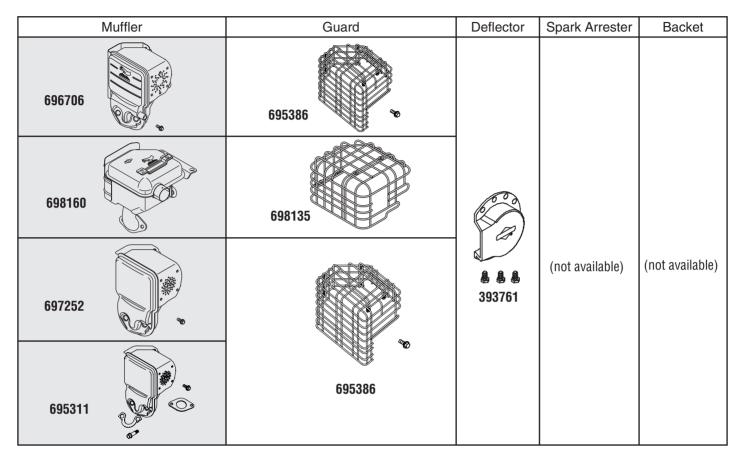
# INTEK™ MODELS 201400, 202400, 203400, 204400, 205400, 206400 & 207400 (SINGLE CYLINDER) HORIZONTAL CRANKSHAFT; ALL AFTER DATE CODE 020120XX

Muffler	Guard	Deflector	Spark Arrester
697252	695386	<b>&amp; &amp; &amp;</b> 393761	9999 392390

# INTEK™ MODELS 201400, 202400, 203400, 204400, 205400, 206400 & 207400 (SINGLE CYLINDER) HORIZONTAL CRANKSHAFT; ALL BEFORE DATE CODE 020121

Muffler	Guard	Deflector	Spark Arrester
695311	695386	<b>&amp; &amp; &amp;</b> 393761	8 8 9 9 8 8 9 9 392390

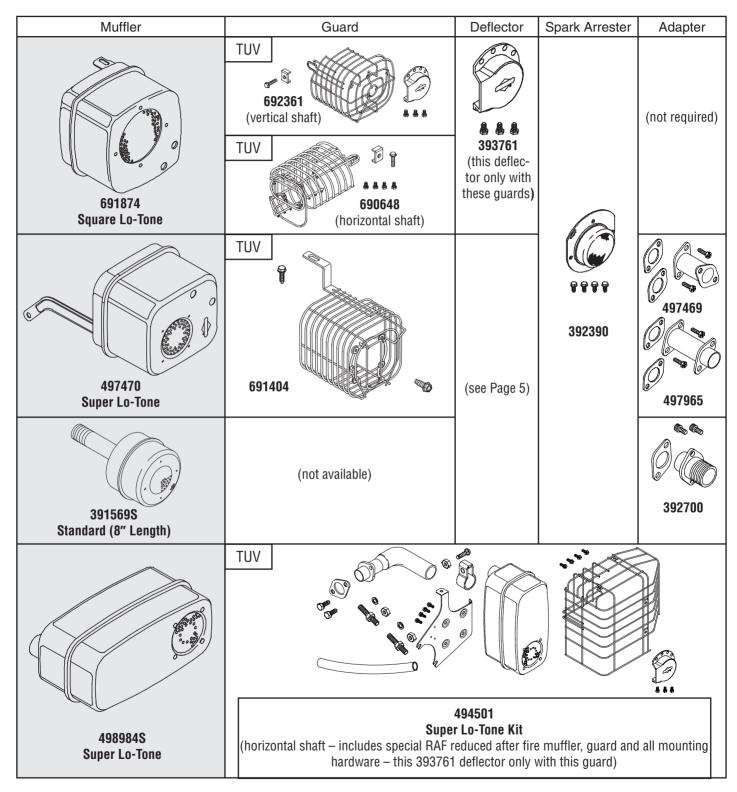
## MODELS 21A400 & 210400 HOIZONTAL CRANKSHAFT



## MODELS 21A800, 21A900, 21B900, 212700 AND 212900 VERTICAL CRANKSHAFT

	Guard	Deflector	Spark Arrester	Bracket
697048 697349 697349 498984	(not available)	20100101	(not available)	698941 697346 (not available)

## MODELS 220000 & 250000 HORIZONTAL & VERTICAL CRANKSHAFT (1" OR 25 MM NPT)



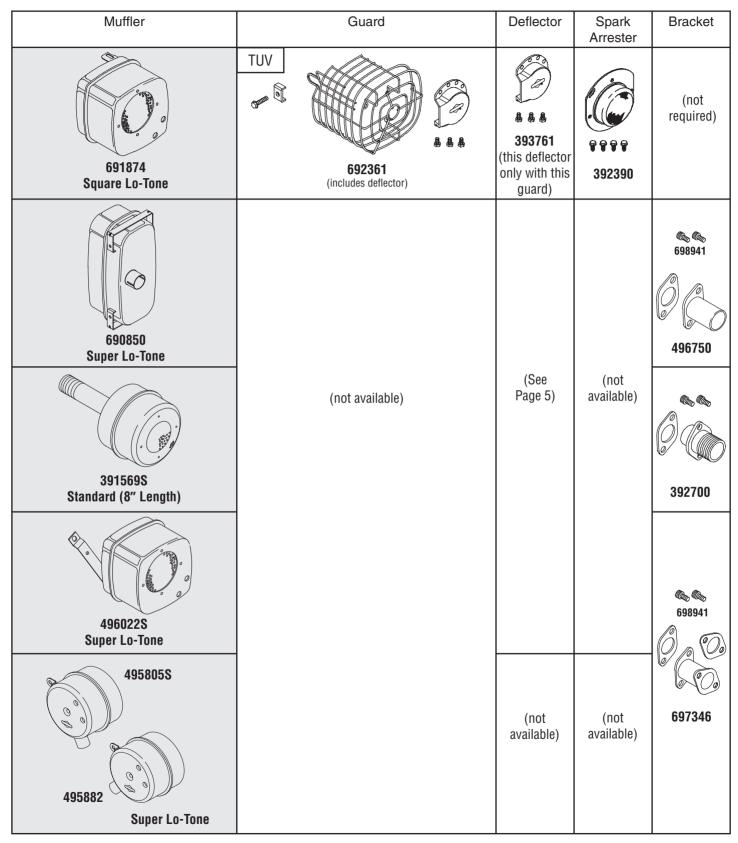
## MODELS 230000, 240000 & 320000 (CAST IRON) HORIZONTAL CRANKSHAFT (1" OR 25 MM NPT)

Muffler	Guard	Deflector	Spark Arrester	Adapter
399635 Square Lo-Tone (remote)				9 9 9 9 9 9 9 9 9 9 9 9 9 9 9 9 9 9 9
299477S Standard (7" Length)	(not available)	(See Page 5)	<b>8 9 9</b> 392390	•••
				392700
393232S Standard (11" Length)				

## VANGUARD™ MODELS 235400 & 245400 HORIZONTAL CRANKSHAFT

Muffler	Guard	Deflector	Spark Arrester	Bracket
715894 Lo-Tone	P P P P         710074         Image: Constraint of the second sec	(not available)	<b>8999</b> <b>392390</b>	Ø 715422

## MODEL 280000 L-HEAD VERTICAL CRANKSHAFT (1" OR 25 MM NPT)



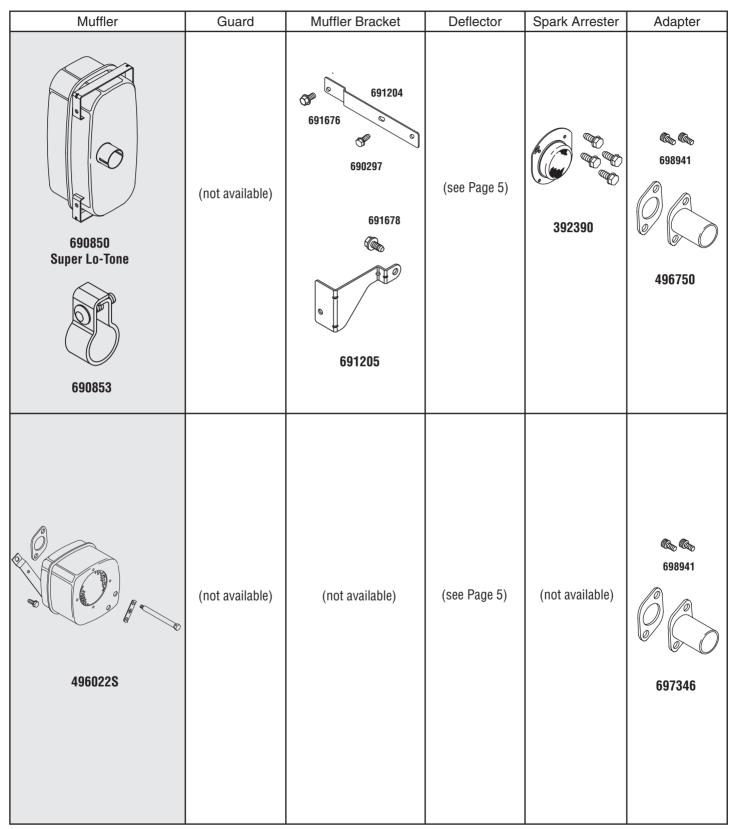
## MODELS 28AH00, 28CH00 & 31G700 OHV VERTICAL CRANKSHAFT

Muffler	Guard	Muffler Bracket	Deflector	Spark Arrester	Adapter
696706	(not available)	(not available)	393761	(not available)	می می () () () () () () () () () () () () ()

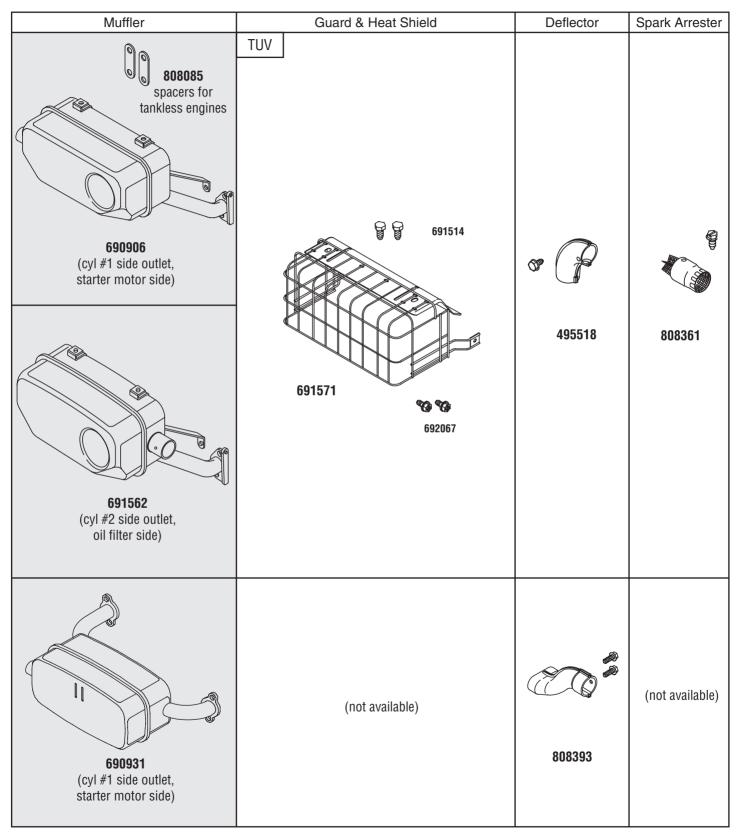
## MODEL 28N700 OHV VERTICAL CRANKSHAFT

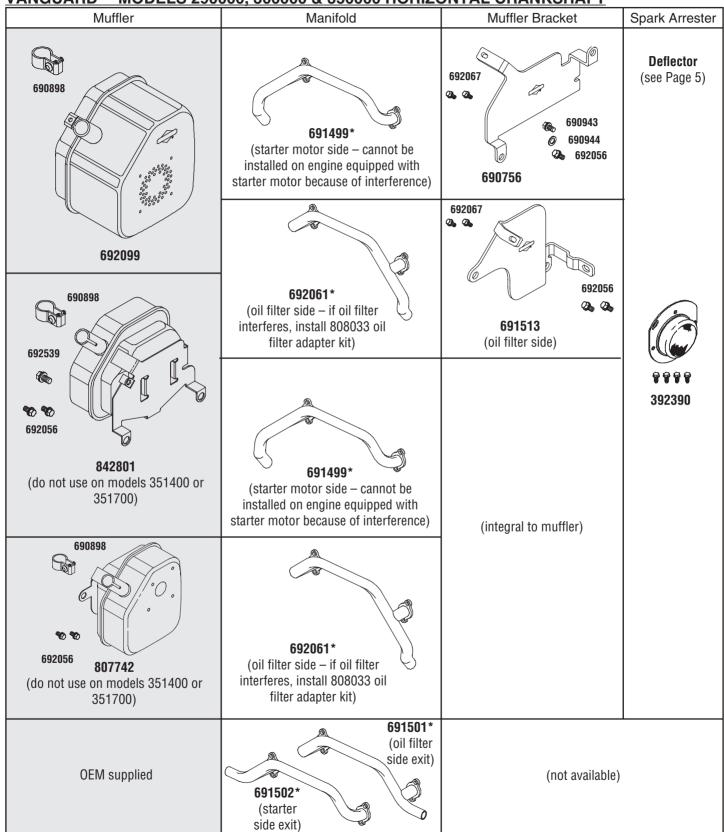
Muffler	Guard	Muffler Bracket	Deflector	Spark Arrester	Adapter
498984S	(not available)	(not available)	393761	0 0 0 0 0 0 0 0 0 0 0 0 0 0 0	(not available)
496022S	(not available)	(not available)	393761	<b>8 8 8 8</b> 392390	<b>697346</b>
495882	(not available)	(not available)	(not available)	(not available)	<ul> <li>697346</li> </ul>
495805S	(not available)	(not available)	(not available)	(not available)	<b>697346</b>

## MODELS 28P700, 28Q700, 311700 & 312700 OHV VERTICAL CRANKSHAFT (1" OR 25 MM NPT)



## VANGUARD™ MODELS 290000, 300000 & 350000 HORIZONTAL CRANKSHAFT

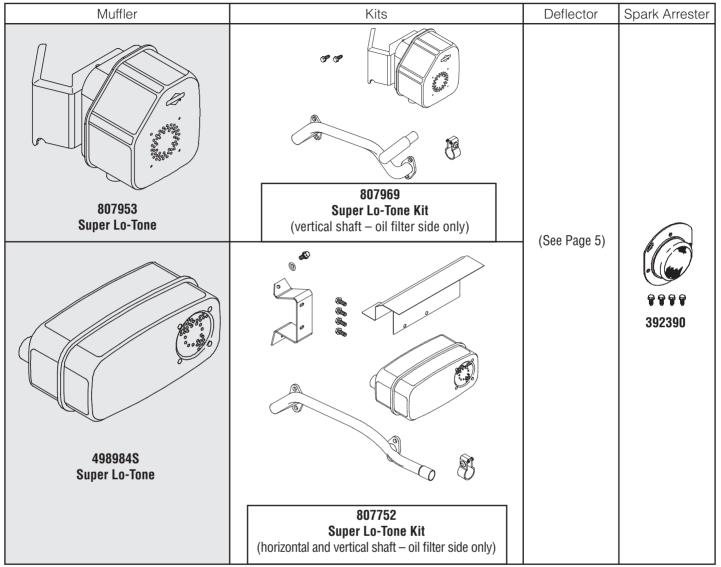




VANGUARD™ MODELS 290000, 300000 & 350000 HORIZONTAL CRANKSHAFT

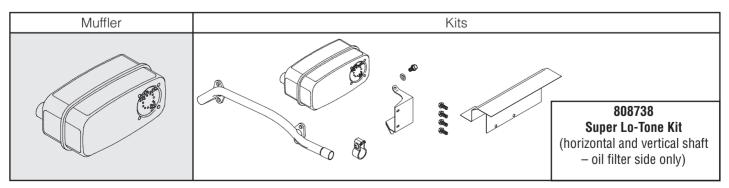
\*Note: Manifolds on this page require (2) 691613 gaskets and (4) 691902 mounting screws. No guards are available.

## VANGUARD™ MODELS 290000, 300000 & 350000 HORIZONTAL & VERTICAL CRANKSHAFT



Note: Manifolds on this page require (2) 691613 gaskets and (4) 691902 mounting screws.

## VANGUARD™ MODELS 380000 VERTICAL & HORIZONTAL CRANKSHAFT



## VANGUARD™ MODELS 380400 & 381400 HORIZONTAL CRANKSHAFT

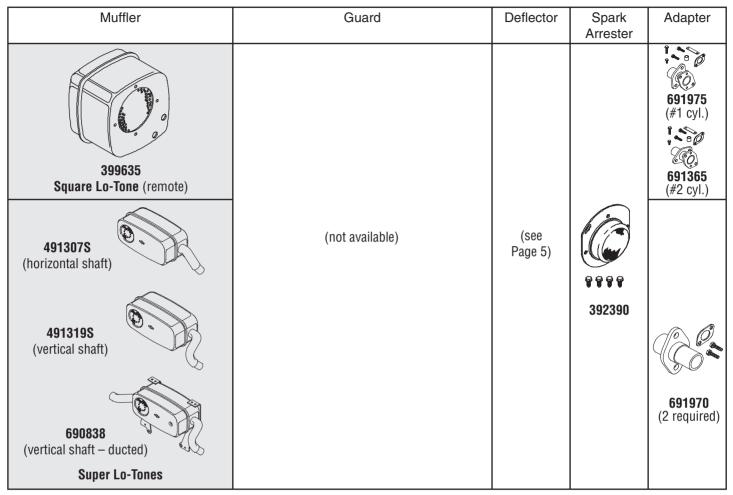
Muffler	Guard	Deflector	Spark Arrester	Bracket
691902 691902 691902 691902 691902 691902 691902 691902 691902 691902 691902 691902 691902 691902 691902 691902 691902	(not available)	(not available)	(not available)	(Integral to muffler)
691902 806425 (oil filter side exit)	(not available)	(not available)	(not available)	(Integral to muffler)
806425 808911 (center outlet exit)	(not available)	(not available)	(not available)	(Integral to muffler)

Muffler	Manifold	Deflector	Spark Arrester	Bracket
OEM supplied	808909	(not	(not	(not
	(starter motor side exit)	available)	available)	available)
OEM supplied	808908	(not	(not	(not
	(oil filter side exit)	available)	available)	available)

## VANGUARD™ MODELS 380700 & 381700 VERTICAL CRANKSHAFT

Muffler	Manifold	Deflector	Spark Arrester	Bracket
		(not available)	(not available)	(not available)
498984S	808916			

## MODELS 400000 & 420000 VERTICAL & HORIZONTAL CRANKSHAFT (3/4" OR 19 MM NPT)



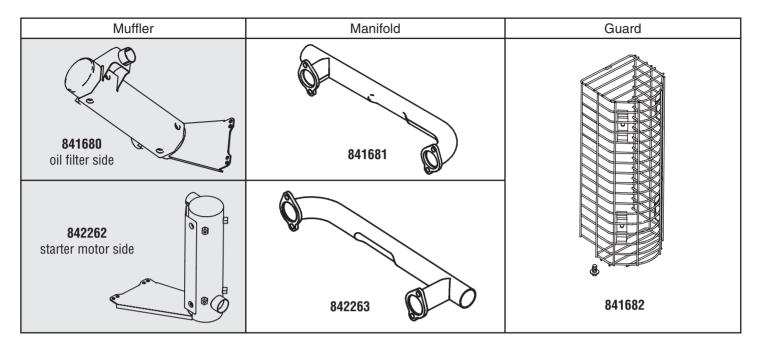
## INTEK™ MODELS 405700, 406700 & 407700 VERTICAL CRANKSHAFT

Muffler	Guard	Deflector	Spark Arrester	Bracket
692120 OO	(not available)	(not available)	(not available)	(Integral to muffler)

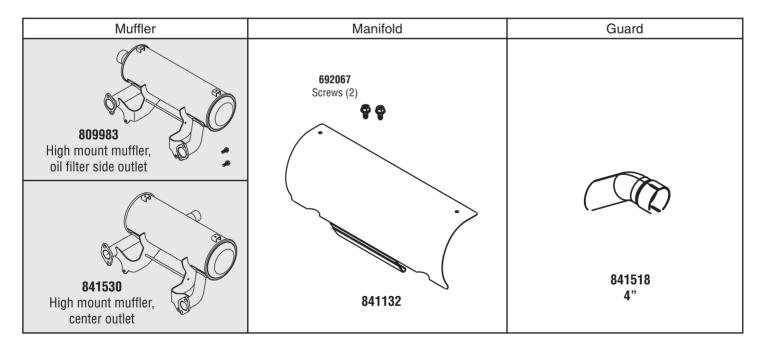
## INTEK™ MODELS 445700 & 446700 VERTICAL CRANKSHAFT

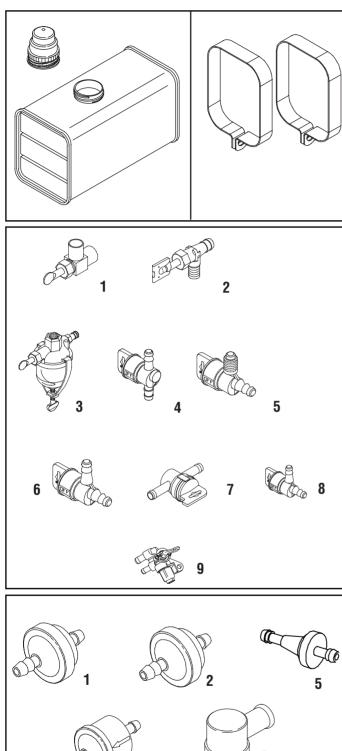
Muffler	Guard	ard Deflector Spark Arrester		Bracket
696226	(not available)	(not available)	(not available)	(not available)

## VANGUARD™ MODEL 540000 LOW MOUNT MUFFLER



## VANGUARD™ MODEL 543400





3

## FUEL TANKS FOR REMOTE MOUNTING

Fuel Tank	Fuel Tank	Mounting Straps			
<u>Capacity</u>	<u>and Cap</u>	(2 Required)			
4 qt. (3.8 L)	290816 (metal)	291367			
	or 691993 (plastic)				
6 qt. (5.7 L)	291488 (metal)	691937			
(H 6.2", W 5.4	l5", L 10.75")				
8 qt. (7.5 L)	292415 (metal)	691937			
(H 6.2", W 5.45", L 14.37")					
leter Cap fuel shutoff velves/alampa and connectors					

Note: See fuel shutoff valves/clamps and connectors below.

## **FUEL SHUT-OFF VALVES**

	I OII VALV	
<u>Ref. No.</u>	Part No.	<b>Description</b>
1	692302	Fuel tank outlet/shut-off
		valve
2	492649	Fuel shut-off valve
3	690612	Fuel filter/shut-off valve
		assembly for metal tank
4	698183	In-line fuel shut-off valve
5	698182	MAX engine fuel shut-off
		valve
6	698181	Quantum® Power engine
		fuel shut-off valve
7	692008	Fuel shut-off valve for
		V-Twin engines with
		9-quart fuel tanks
8	698180	Fuel shut-off valve used
		on select Intek™ models
9	715027	Fuel shut-off valve for 4,
		5.5 & 9 HP Vanguard™
		engines

# 

|--|

<b>Ref. No.</b> 1	<b>Part No.</b> 298090S
2	394358S
3	691035
4	808116S
5	694485
6	695666

#### **Description** 150 micron (red) – for

gravity feed fuel systems 75 micron (white) – for engines with fuel pumps 40 micron – for engines with fuel pumps 40 micron – for V-Twin engines with 9-quart fuel tanks 75 micron – fuel filter for engines with fuel pumps 30 micron filter–premium fuel filter for selected engines with fuel pump



FUEL LINE 23" (1/2" OD x 1/4" ID) cut to fit Part No. 296004



## TYGON<sup>™</sup> BULK FUEL LINE Part No.

695540 Fuel line 3/32" ID, 50 ft. 695541 Fuel line 1/8" ID, 50 ft. 695542 Fuel line .080" ID, 50 ft.



**FUEL LINE DISPLAY PACK** Bulk 25' (1/2" OD x 1/4" ID) cut to fit 499742 Refill for display pack (25') <u>Part No.</u> 395051



FUEL LINE CLAMPS Part No. 691038 Black ID .460" 95162S Green ID .490"



**FUEL LINE** 3.5 & 5 HP Industrial Plus™ (molded) **Part No.** 495218



**FUEL LINE CLAMP** Use with 715125 Vanguard<sup>™</sup> fuel line ID 13.2 MM *Part No.* 710067



0

## FUEL LINE

- Part No.
   Description

   715125
   4, 6, 7.5 & 9 HP

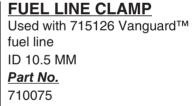
   Vanguard™ (tank to shut-off valve) 8mm
   OD x 470 mm (18-1/2")

   cut to fit
   691050
- 691050 6 & 7.5 HP Vanguard™ (carburetor to filter)

## FUEL LINE

4, 6, 7.5 HP Vanguard<sup>™</sup> (shut-off valve to carburetor) 4 mm OD x 220 mm (8-5/8") cut to fit <u>Part No.</u> 715126 715730 - 9 HP Vanguard<sup>™</sup>





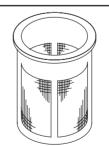
## **FUEL STRAINERS**

Fuel strainers for the following horizontal crankshaft engines:

P<u>art No.</u> 710065

691370

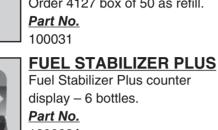
<u>Models</u> 85400, 115400 & 18540 190000, 235400, 245400 & V-Twin engines with 9-quart fuel tanks





## FUEL STABILIZER

Merchandiser display 36 – 1 oz. pouches/box (one pouch treats 2-1/2 gal.) Keeps fuel fresh for up to 24 months. Promotes quick starts. Order 4127 box of 50 as refill.







## **FUEL STABILIZER PLUS**

4.2 oz. - Treats 10 gallons of gasoline. Part No. 100002

## FUEL STABILIZER PLUS

32 oz. for shop use - treats 96 gallons of gasoline. Part No. 100006



UEL STABILIZER

## FRESH START<sup>™</sup> CAP -**QUANTUM® ENGINES**

1 cap and 2 cartridges. Case Pack 8 Part No. 5096D

699798 - Cap only



## **FRESH START™** REPLACEMENT CARTRIDGES

2 Replacement cartridges. Use with 5096D Fresh Start<sup>™</sup> Cap.

Part No. **Description** 5097D Blister Pack Case Pack 8 699998 2 cartridges not in blister 4222 case of 10 699998



## 1-1/4 GALLON FUEL CAN

Made of durable plastic. Holds up to 1-1/4 gallons of fuel. Spill-resistant nozzle shuts off automatically when tank is full.

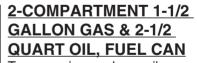
Part No. WCA-125 WCA-125P\*\*

## 2-1/2 GALLON FUEL CAN

Made of durable plastic. Holds up to 2-1/2 gallons of fuel. Spill-resistant nozzle shuts off automatically when tank is full.

Part No. WCA-225 WCA-225P\*\*





Two cans in one, keep oil on one side, gas on the other side. Made of durable plastic.

Part No. WCA-150P\*

## JERRY CAN W/SPOUT -**5 GALLON**

5 gallon steel fuel can. Leak proof closure, internally treated lining to prevent rust formation.

Part No. WM521\*



## **5 GALLON FUEL CAN**

Made of durable plastic. Holds up to 5 gallons of fuel. Spill-resistant nozzle shuts off automatically when tank is full.

<u>Part No.</u> WCA-525 WCA-525P\*\*



## **6 GALLON FUEL CAN**

Made of durable plastic. Holds up to 6 gallons of fuel. <u>Part No.</u> W611\*



## 5 GALLON DIESEL FUEL CAN

Made of durable plastic. Holds up to 5 gallons of fuel. **Part No.** 

WCA-526P\*\*



## 5 GALLON KEROSENE CAN

Made of durable plastic. Holds up to 5 gallons of kerosene. **Part No.** 

W1002\*

Model Number	UPC	Meets CARB	Capacity	Color	Case Dimensions Length x Width x Height	Weight (Ibs. Pack size	Cube (Cu. ft.)
WCA-125	82012	No	1-1/4 U.S. gal.	Red	17 X 10-3/4 X 25 inches	9.90 8/case	2.64
WCA-125P	82013	Yes	1-1/4 U.S. gal.	Red	17 X 10-3/4 X 25 inches	9.90 8/case	2.64
WCA-225	82022	No	2-1/2 U.S. gal.	Red	21 X 12-1/2 X 2-21/2 inches	7.9 6/case	3.42
WCA-225P	82023	Yes	2-1/2 U.S. gal.	Red	21 X 12-1/2 X 22-1/2 inches	7.9 6/case	3.42
WCA-525	82052	No	5 U.S. gal.	Red	19-3/4 X 15 X 28-3/4 inches	11.4 4/case	4.93
WCA-525P	82053	Yes	5 U.S. gal.	Red	19-3/4 X 15 X 28-3/4 inches	11.4 4/case	4.93
WCA-526P	82056	Yes	5 U.S. gal.	Yellow	19-3/4 X 15 X 28-3/4 inches	11.4 4/case	4.93

## **FUEL CONTAINER SUMMARY**

\*Ordering information: Contact your Briggs & Stratton Central Sales and Service Distributor.

\*\*The P suffix indicates that these containers have received a special surface treatment to significantly reduce pollution associated with gasoline loss by permeation. This technology combined with the auto-shut-off spout allows this line of container to meet the California Air Resource Board (CARB) regulations for Spill Proof Systems. (Title 13, California Code of Regulations, Chapter 9 Off-Road Vehicles and Engine Pollution Control Devices, Section 2467.2a)



#### MARINE OUTBOARD OIL

The 24 oz. bottle of oil meets Briggs & Stratton's strict lubrication requirements for a SAE 30 weight oil and is the exact amount needed to service the Briggs & Stratton 5 hp outboard motor.

*Part No.* 100084

#### MOTOR OIL 4 CYCLE

18 oz. – High quality SAE 30, SJ, SH, CF, detergent oil – Specially formulated for higher operating temperatures of aircooled engines. *Part No.* 100005

#### MOTOR OIL 4 CYCLE

48 oz. – High quality SAE 30, SJ, SH, CF, detergent oil – Specially formulated for higher operating temperatures of aircooled engines. *Part No.* 



#### **SNOW BLOWER OIL**

32 oz. – High quality SAE 5W-30 detergent oil – Specially formulated for winter use of air-cooled engines. *Part No.* 100030C

#### SYNTHETIC OIL

32 oz. – High quality 100% synthetic motor oil. SAE 5W-30 <u>Part No.</u> 100074

GEAR LUBE For 5 hp outboard engines Part No. 100090

MICRO OIL 4 cycle, 3 oz. Used on Briggs & Stratton Fource<sup>™</sup> engines Part No. 100091

SAFRANTE CER

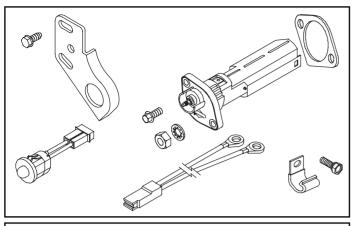
#### HIGH ENDURANCE PUMP

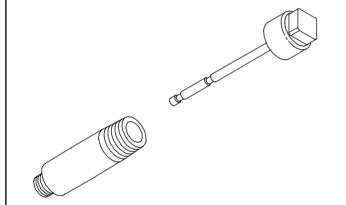
OIL 15 fl. oz. (444 ml) Premium full synthetic oil for maximum pump life and protection.

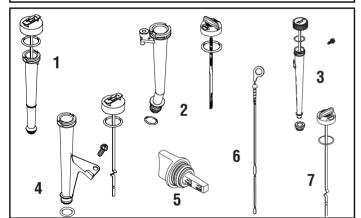
*Part No.* 6033

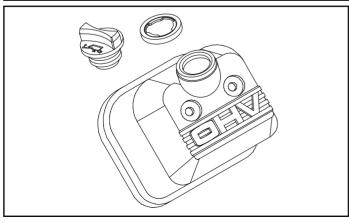
100028











#### OIL GARD® KITS

Oil Gard® automatically stops the engine if the oil level is too low. It can be added to I/C® and Vanguard<sup>™</sup> engines equipped to receive it.

<u>Kit No.</u>	<u>Models (horizontal crankshaft)</u>
398182	For 5 HP thru 11 HP equipped to receive
	Oil Gard®
492697	For 9 HP Vanguard™
496605	For 5 HP Industrial Plus™ Model

Note: Magnetic oil drain plug recommended with Oil  $\ensuremath{\mathsf{Gard}}\ensuremath{\mathbb{R}}$ 

#### EXTENDED OIL FILL KIT

An extended oil fill pipe (2-5/8" long) and dipstick for most 2 HP thru 8 HP horizontal crankshaft models provides added convenience in filling oil and checking oil level.

<u>Kit No.</u>	<b>Description</b>
493955	Oil fill pipe and dipstick

To order parts separately:

Part No.	<b>Description</b>
691257	Oil fill pipe
691942	Dipstick

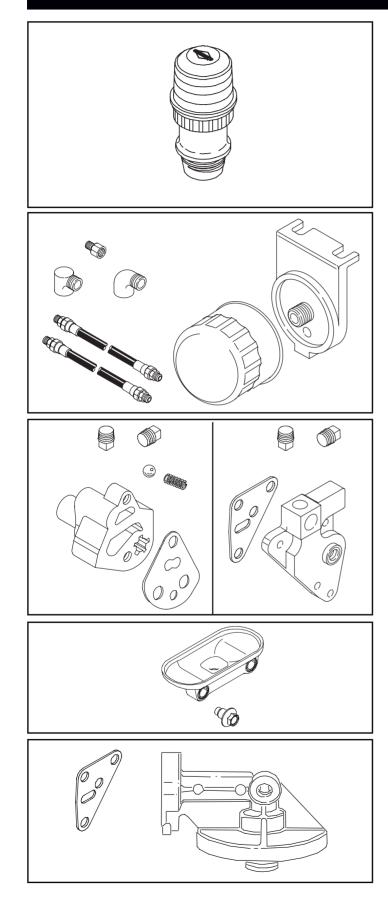
#### **DIPSTICKS**

Part No.	Models
693617	110400, 121400, 123400
692047	110600, 111600, 120600,
	121600, 122600, 126600
496415	310700, 311700
499602	405600, 406700, 445700
697689	120400, 204400, 205400
693175	303400, 350400, 381400
	(after 98053100)
699908	310000
	693617 692047 496415 499602 697689 693175

#### VALVE COVER OIL FILL

Valve cover oil fills are available for Vanguard<sup>™</sup> V-Twin Models 30, 35, and 38 horizontal crankshaft engines.

Part No.	<u>Description</u>
690758	Valve cover oil fill, if engine is not equipped with fuel pump
690910	Valve cover oil fill, if engine is equipped with fuel pump
491832	Fill cap (before assembly, cut dipstick from cap, if equipped)



#### **OIL MINDERS**

Gives visual indication of "safe" oil level with a touch of a finger.

Part No.	<u>Model</u>
692939	Most 3 HP thru 12 HP vertical crankshaft engines
298858	Most 2 HP thru 8 HP horizontal crankshaft engines
298860	Most 9 HP thru 16 HP cast iron cylinder horizontal crankshaft engines

#### **REMOTE MOUNTING OIL FILTER KITS**

For Vanguard<sup>™</sup> V-Twin engines and Opposed Twin II<sup>™</sup> engines equipped with full pressure lubrication. Note: Opposed Twin II<sup>™</sup> requires adapter kit 492675.

Vanguard<sup>™</sup> requires adapter kit 492687.

<u>Part No</u> .	Length of Hoses
492061	18" (48 cm)
492062	30" (76 cm)

#### To order parts separately:

Part No.	Description
494724	(2) 18" hoses
494725	(2) 30" hoses
495244	Oil filter kit without hoses

#### Oil filter adapter kits:

<u>Part No.</u>	<u>Models</u>
492675	Opposed Twin II™ engines
	(includes spacer)
492687	Vanguard™ V-Twin engines

Note: Adapter has provision to receive oil pressure switches.

#### **OIL DRIP TRAY**

<u>Part No.</u>	<u>Models</u>
809334	540000 and 61000
807435	Bolts for drip tray

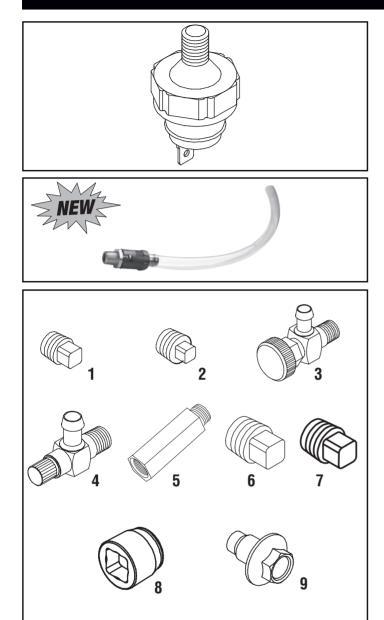
#### **OIL FILTER ADAPTER**

Oil filter adapter kit re-locates oil filter on Vanguard<sup>™</sup> V-Twin horizontal crankshaft engines when muffler is mounted on oil filter side of engine (see page 24). Use mounting hardware from original adapter.

#### Part No.

#### 808033

Note: Adapter has provision to receive oil pressure switches.



#### OIL PRESSURE SWITCH

Oil pressure switches activate a warning light if oil pressure drops to an unsafe level. Available for V-Twin engines and Opposed Twin II<sup>™</sup> cylinder engines equipped with full pressure lubrication and oil filter.

<u>Part No.</u>	<u>PSI</u>
491657S	3-5 PSI
694115	9-13 PSI
690233	2 PSI

#### **OIL DRAIN VALVE AND HOSE**

Used on Vanguard<sup>™</sup> V-Twin engines


<u>Part No.</u>	<b>Description</b>
186071GS	1/4 turn oil drain
186430GS	Hose

#### **OIL DRAIN PLUGS & FITTINGS**

A magnetic oil drain plug is recommended with Oil Gard®. 1/2 turn oil drain fitting makes oil changes easier.

Ref. No.	Part No. Models (horizontal	
		<u>crankshaft)</u>
1	691663	5 HP
2	690289	7 HP thru 11 HP
3	492030	5 HP and under
		(1/4" I.D. Dia.)
4	492031	Above 5 HP
		(1/2" I.D. Dia.)
5	715715	Vanguard™ single
		cylinder oil drain extension
6	690946	Vanguard™ Twin
7	691686	Model 12 horizontal
8	691680	Intek™ V-Twin 1/2"
		recessed square
9	807392	2-cylinder liquid-cooled
		Vanguard™ 540000 &
		610000

# **SNOW BLOWER EQUIPMENT**



#### **BLOCK HEATERS**

Part No.Models69931212 (after date code 020417XX)

Part No. 1 699358

<u>Models</u> 20/21

# **GREASE & HAND CLEANER**



#### **GREASE GUN KIT**

Simple One Handed Operation Kit includes steel grease gun, application tube and one 3 oz. grease cartridge.

<u>Part No.</u> 100057



#### HAND CLEANER

15.2 fl. oz. – Powerful cleansing agent with special conditioners and emollients to moisturize hands as it cleans.

Part No. 100073

*Part No.* 100045

#### HAND CLEANER

128 fl. oz. – Powerful cleansing agent with special conditioners and emollients to moisturize hands as it cleans.

Grease Refill Cartridges for Grease Gun Kit 100057 <u>Part No</u>. 100058

**GREASE GUN REFILL KIT** 



#### **MOLY/GRAPHITE GREASE**

14 oz. Cartridge – Provides maximum anti-wear protection. Ideal for industrial, automotive, and outdoor power equipment. *Part No.* 

100059



#### HIGH TEMPERATURE THREAD COMPOUND AND ANTI-SEIZE LUBRICANT

- Valve lubricant
- Eases nut and bolt assembly eliminates all galling, seizing and binding on any threaded fitting including stainless steel. Insures fast assembly.
- Improves later disassembly even on manifold and exhaust bolts.
- Insures correct torque readings lubricates threads to eliminate binding, seizing and drygall caused errors. Insures true torque wrench readings and proper seating of the bolt.

<u>Part No</u>. 93963

# **LUBRICANTS & CLEANERS**



#### **HEAVY DUTY SILICONE**

7.5 oz. Can – Lubricates, protects, waterproofs, and restores a wide range of parts and equipment. *Part No.* 100069



#### CARBURETOR/CHOKE CLEANER

8 oz. Can - Quickly dissolves carburetor deposits, reduces downtime and improves starting. *Part No.* 100041



**4-USE™ LUBRICANT** 11 oz. Can – Frees rusted parts, displaces moisture, seals out rust, and stops corrosion. Protects tools, equipment, and all metals. *Part No.* 



#### CARBURETOR/CHOKE CLEANER

16 oz. Can <u>Part No.</u> 100042

#### PENETRATING OIL PLUS

11 oz. Can <u>Part No.</u> 100070

100043



#### HEAVY-DUTY DEGREASER

15 oz. Can – Powerful, industrially formulated cleaner. Quick removal of oil, hydraulic fluids and related contaminants.

<u>Part No</u>. 100044

#### **FOGGING OIL**

10 oz. Can – Special formulation for maximum internal rust protection for all 2 & 4 cycle engines.

<u>Part No.</u> 100062

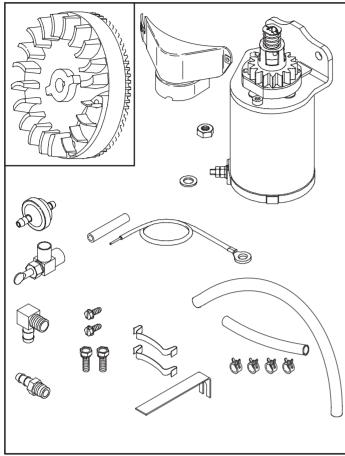


### BATTERY TERMINAL PROTECTOR

7.5 oz. Can – Prolongs battery life and assures faster, dependable starting.

*Part No.* 100068





# 

#### **12 VOLT ELECTRIC STARTER KITS\*\***

12 volt electric starters are intended for use above -20° F. For engines with a STEEL ring gear on flywheel, use 394952 (illustrated) which includes a new flywheel (inset) and ALUMINUM ring gear, less charging magnets.

<u>Part No.</u>	Description
394951	For use on engines with an ALUMINUM ring gear already mounted on flywheel (only on engines with type nos. 0500 and up in model series 146400, 147400, 146700* and 147700* – and all type nos. in model series 170400, 170700, 171700* and 190000).
394953	For use on engines with an ALUMINUM ring gear already mounted on flywheel.

Note: Kit No. 394953 may be used on engines for all type nos. in model series 170400, 170700\*, 171700\*, 190000, 220000 and 250000.

\*Kits cannot be used on vertical shaft models with 2 quart fuel tank welded to blower housing.

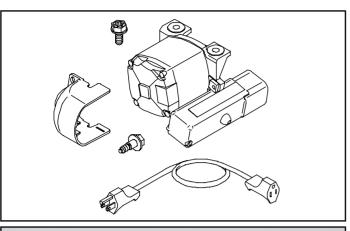
#### **120 VOLT ELECTRIC STARTER KITS\*\***

120 volt electric starters are intended for use above -20° F. For engines with a STEEL ring gear on flywheel, use 396507 (illustrated) which includes a new flywheel (inset) and ALUMINUM ring gear assembly.

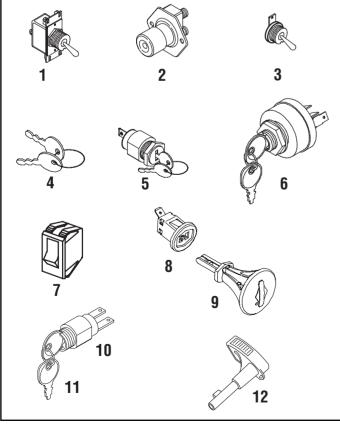
Part No.	Description
390922	Used only on model series 130200 which are already equipped to receive an electric starter.
396506	For use on engines with an ALUMINUM ring gear already mounted on flywheel (only on engines with type nos. 0500 and up in model series 146400, 147400, 146700* and 147700*, – and all type nos. in model series 170400, 170700*, 190000, 220000 and 250000).
396507	For use on engine model series shown above except model series 220000 and 250000 includes flywheel and ALUMINUM ring gear assembly.
	ot be used on vertical shaft models with 2 tank welded to blower housing.

\*\* STARTER KITS DO NOT INCLUDE ANY SWITCHES OR CHARGING COMPONENTS.

8 8 8 8 8







#### **120 VOLT ELECTRIC STARTER KITS**

120 volt electric starters are intended for use above -20° F. For Intek<sup>™</sup> snow engines equipped to accept an electric starter with a ring gear already mounted on flywheel in model series 12B400, 12C300, 12C400, 12D300, 12D400.

Part No.	<b>Description</b>
695660	Motor-Starter

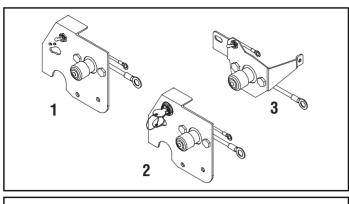
\*Kit cannot be used on vertical shaft models.

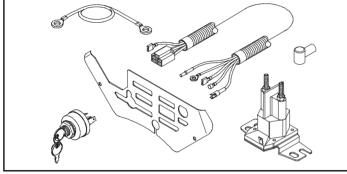
#### **230 VOLT ELECTRIC STARTER KITS**

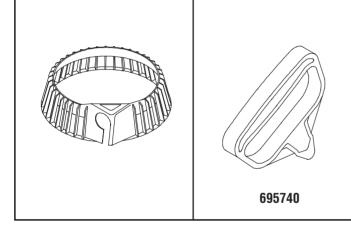
<u>Part No.</u>	<u>Description</u>
698608	Motor-Starter Model 20
699786	Motor-Starter Model 12

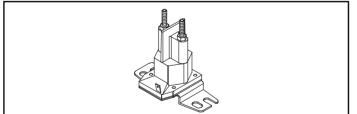
#### **EUROPE ONLY - NOT FOR NORTH AMERICA**

IGNITION SWITCHES			
Ref. No.	Part No.	<b>Description</b>	
1	298590	Toggle switch	
2	692303	Pushbutton starter switch	
3	496590	Toggle switch	
4	691959	Indak ignition keys (set of 2)	
5	392833	Key switch for key 691959	
6	692318	Key switch assembly – used on engines equipped with carburetor solenoid	
7	697854	Rocker switch (with light) Note: Rocker switch without light is 698338	
8	695747	Key switch used on selected snow engines	
9	695756	Key used on selected snow engines	
10	690646	Key switch	
11	691959	Key set for key switch 690646	
12	695951	Touch-N-Mow® Key	











#### **STARTER PANELS**

Starter switch panels for 7 HP thru 16 HP models equipped with 12 volt starter systems.

Ref. No. Part No. Descrip		Description
1	395408	Pushbutton start, toggle switch "ON/STOP"
2	395409	Pushbutton start, key switch "ON/STOP"
3	394583	Pushbutton start, toggle switch "ON/STOP"

Starter panel for Vanguard<sup>™</sup> V-Twin horizontal crankshaft models. Includes panel, ignition switch and key, wiring harness, solenoid and mounting hardware.

<u>Part No.</u> 692096

#### **REWIND STARTER GUARDS & HANDLE**

Rewind starter guards provide an added measure of operator safety (guard "snaps" into place).

Starter	Guard

<u>Part No</u> .	<u>Models</u>
690601	60000 thru 110000
280680	130000
691904	170000 thru 280000
<u>Handle</u>	
P <u>art No</u> .	Models
695740	"Mitt" type rope grip fits most models including 12A400, 12B400, 12C300,
	12C400, 12D300 & 12D400.

#### **STARTER SOLENOID**


<u>Part No.</u>	<u>Models</u>
691656	Electric Start

Also included in starter panel, part no. 692096.

#### PREMIUM NYLON STARTER ROPE

Tough, durable Nylon Starter Rope. This black rope with red tracers is stiffer than the factory original rope. This makes it great for starter repairs because it's easier to feed through eyelets and pulleys. Now available in 200 ft. and 500 ft (61m - 152m) rolls.

<u>Part No.</u>	<b>Description</b>	
790965	200 ft. (61m)	
790969	500 ft. (152m)	



#### **ROPE GUIDE**

Rope guide for extended rope on rotary lawn mowers.

<u>Part No</u>. 396526

#### SPARK PLUG SHIELD

Provides added protection against moisture and suppresses radio interference. Fits most engine models.

Part No.

691954

#### **DEBRIS GUARDS**

Debris guards extend engine life by adding protection against cylinder fin debris build-up. Remove rotating screen before installing debris guard.

Engine Models	Debris Guard	"Foam Hat" Debris Filter
"60000, 80000, 90000, 110000"	3988331	N/A
120000 Quantum®	N/A	693514
130000	493945 <sup>(1&amp;3)</sup>	
190000 thru 280000	397530 <sup>1</sup>	271735
190000 thru 280000	398857 <sup>2</sup>	
280000	695448 <sup>(4&amp;5)</sup>	271735
400000, 420000	(Covers only rotating screen area) 491349 <sup>2</sup>	271964
400000, 420000	(Covers entire blower housing) 393330 <sup>2</sup>	N/A
290000, 303000, 350000	808030 <sup>2</sup>	805935

1 Rewind starter models only.

2 Electric starter models without rewind starter.

3 After date code 90032600, before date code 91101300.

4 Rewind starter models only. After date code 99102600.

5 Rotating screen must be removed when using guard 695448.

# **BATTERIES & BATTERY ACCESSORIES**



# <complex-block>

#### **BATTERIES**

- High performance, maintenance free and reliable batteries.
- Popular sizes up to 300 CCA for garden tractors, snowmobiles, snow blowers and other powered equipment.

BRIGGS & STRATTON BATTERIES					
BCI Group Size	Battery Type	Cranking APMS 0@°F	Reserve Capacity (mins.)@80°F	Approx. Wt. (lbs) Wet	Application
U1	GT-X	300	34	17	18 HP engines or above
	GT-H	235	25	15	up to 18 HP engines
GT 165 17 13 up to 12 HP engines					up to 12 HP engines
UR1	GT-R*	235	25	15	up to 18 HP engines
* Same as GT-H battery, but positive and negative terminals are reversed					

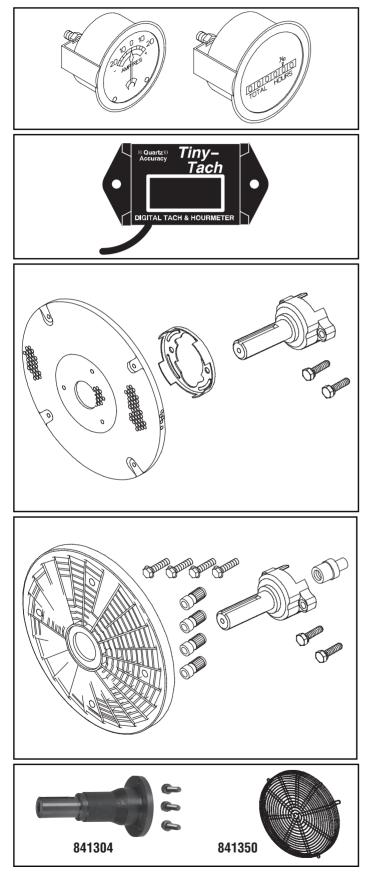
Ordering information:

- For replacement battery, contact your Briggs & Stratton Authorized Service Dealer.
- OEM inquiries should be directed to Exide at 1-888-723-1881.

#### **BATTERY CENTER DISPLAY**

<u>Part No.*</u>	<u>Description</u>
B7000001	Battery Terminal Protector – 1 oz.
B7000002	Battery Terminal Cleaner – 1 oz.
B1600131	Battery Terminal Anti-Corrosion Washer
B1500109	Battery Terminal Bolts
B1501012	Coated Top Post Battery Terminals
B7000150	Red & Black Terminal Caps
B7000126	Terminal Spreader
B7000151	Battery Load Tester
B7001201	1 Amp – Trickle Charger – Regulated
B7000516	Terminal Lugs
B7801226	Booster Cables 12' – 10 gauge
B2580010	Battery Cable 19" – 6 gauge
B2580011	Battery Cable 43" – 6 gauge
B2580012	Battery Cable 49" – 6 gauge
B7062059	Mechanics Hydrometer
B7000118	Metal Brush
B1500142	Battery Cable Bolts with wingnuts
Model 1915	Battery Warmer**
Model 1916	Oil Warmer**
Contact vour Br	iggs & Stratton Central Sales and

\*Contact your Briggs & Stratton Central Sales and Service Distributor or Authorized Service Dealer. \*\*For 10,000 & 12,000 kw standby only.



#### **AMMETER & HOUR METER**

<u>Part No.</u>	<b>Description</b>
295158	Ammeter by Stewart Warner
	Scale: 20-0-20 amps
100025	Hour meter by Hobbs
	Requires 12V battery

Note: Both meters include mounting hardware.

#### **DIGITAL TACHOMETER & HOUR METER**

Easy-to-use Tiny-Tach meter indicates engine RPM and run time.

Part No.

19389

#### **STUB SHAFT KITS**

For **models 400000 and 420000**, horizontal shaft opposed twin cylinder engines.

494192

Kit includes:

<u>Quantity</u>	<u>Part No.</u>	<b>Description</b>
2	691088	Hex sem screws
1	690452	Fan retainer
1	224414	Rotating screen
1		Stub shaft*

Note: Engines built prior to code date 93011800 require the purchase of flywheel fan part number 498157 and fan retainer part number 690452.

For **models 290000 and 380000**, horizontal shaft opposed twin cylinder engines.

Part No. 841580

Kit includes:

<u>Quantity</u>	Part No.	<b>Description</b>
1		Stub shaft
4	691500	Screen Spacers
1	841581	Alignment Pin
1	841582	Rotating Screen
1	690887	Hex Nut
1	494439	Rotating Screen
2	691088	Hex Head Screw
4	841441	Recess Screw
4	691647	Pan Head Screw

For model 540000, 31 HP, V-twin.

Part No.

841304 841350 Rotating screen Stub shaft: diameter 1-1/8", length 148mm.

#### **STUB SHAFT AND ALIGNMENT PIN COMBINATIONS\*\***

#### STANDARD LENGTH 4.750 STUB SHAFT

STANDARD VANGUARD™ V-TWIN					
<u>Model No.</u> Currently (old stub shaft)	Stub Shaft Kit <u>Service P/N</u>	Stub Shaft P/N (not sold <u>separately)</u>	Alignment <u>Pin P/N</u>	<u>Comments</u>	
2904, 2944, 3034, 3044(GF)	807867	262949	690740		
3504, 3544(GF), 3804, 3814, 3844(GF)	807867	262949*	none	No alignment pin used because it will not allow stub shaft to seat on flywheel properly.	
Replacing 262949 & 805613 when ava	ilable (new stub s	haft)			
2904, 2944, 3034, 3044(GF)	841580	841244*	841581	This combination must be used together. This set up insures better alignment than the ol stub shaft and alignment pin listed above.	
3504, 3544(GF), 3804, 3814, 3844(GF)	841580	841244*	none	No alignment pin because it will not allow stub shaft to seat on flywheel properly.	
COOLER CLEANER VANGUARD <sup>™</sup> V-TWIN					
Currently (old stub shaft)					
2954, 3054, 3094(GF)	807867	262949*	690740		
3564, 3594(G), 3854, 3864, 3894(GF)	807867	262949*	690740	Cooler cleaner flywheel mountin boss was eliminated therefore alignment pin needed.	
Replacing 262949 & 805613 when available (new stub shaft)					
2954, 3054, 3094(GF)	841580	841244*	841581	This combination gives better alignment than old set up.	
3564, 3594(GF), 3854, 3864, 3894(GF)	841580	841244*	841581	This combination gives better alignment than old set up.	


#### LONGER STUB SHAFT 5.439 INCHES LONG - CURRENTLY NOW AVAILABLE

(Primarily used on 35/38 cooler cleaner due to deeper blower housing)

COOLER CLEANER VANGUARD™ V-TWIN				
		Stub Shaft P/N		
	Stub Shaft Kit	(not sold	Alignment	
<u>Model No.</u>	Service P/N	<u>separately)</u>	<u>Pin P/N</u>	<u>Comments</u>
3564, 3594(GF), 3854, 3864, 3894(GF)	842655	809762*	841581	Longer stub shaft

\*Available as kit only

\*\*As of 8-9-05



#### FIX -A-THREAD KITS

For repairing damaged and stripped threads.

- Part No. **Description** 100024 Thread Repair Kit Master \*100007 Thread Repair Kit 10-32 \*100008 Thread Repair Kit 1/4-20 \*100009 Thread Repair Kit 5/16-18 100010 Thread Repair Kit M5x..8 100011 Thread Repair Kit M6x1 100012 Thread Repair Kit M8x1.25 \*100013 Thread Repair Kit 14 mm Spark Plug
- \*Included in 100024 Master Kit

#### Thread Insert Refills

<u>Part No.</u>	<u>Description</u>
4185	10-32 Refill-10
4186	1/4-20 Refill-10
4187	5/16-18 Refill-10
4191	14mm Spark-10, Plug-3/8"
4192	14mm Spark-10, Plug-3/4" (Vanguard™)





#### **AEROSOL SPRAY PAINT**


Fast drying, lacquer base, and gasoline resistant 13 ounce (369g) spray can.

Available colors, order separately:

<u>Part No.</u>	<b>Description</b>
271400	Gloss Black
271401	Pearl White
271402	Ice White
271403	Satin Black
271675	American Red







#### **MAINTENANCE MINDER™**

Part No.	<u>Description</u>
5081D	The Maintenance Minder™ keeps track of
	the number of hours the equipment is
	being used, so that maintenance can be
	performed at the proper intervals. After
	maintenance is performed, simply reset
	the meter. Includes a stick on label that
	shows the recommended maintenance
	intervals.
4210	Bulk pack (Quantity is 25 per box)

#### **NORAM™ REDUCTION GEARBOXES**

<u>Engine</u>	<u>Noram™ Adapter</u>	<u>Noram</u> ™
Model No.	Kit Number	<u>Gearbox Number</u>
196400	13500024	61100 / 21100+
235400	13500015	61100 / 21100+
245400	13500015	61100 / 21100+
138400	1" dia. 12800010	61100 6-1+
138400	12800010	21100 2-1+
185400	N/A	61100 6-1+
185400	N/A	21100 2-1+

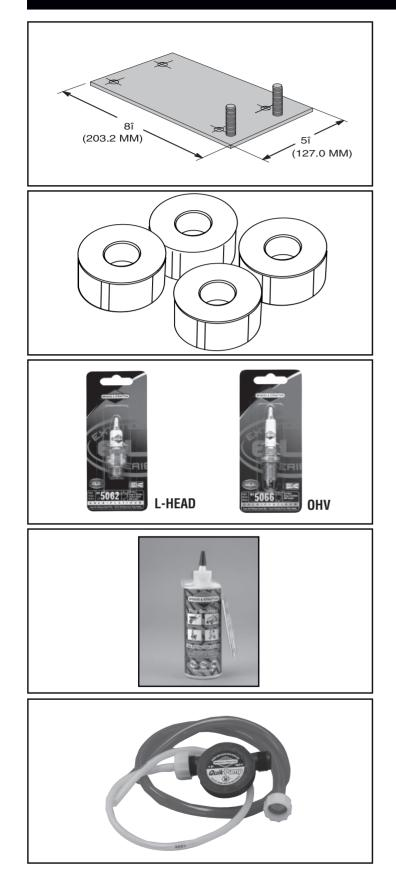
Notes: All engines must have a flange mount side cover. Noram output shaft size: diameter-1", length-3", keyway-1/4".

+ 1" dia. keyway crankshaft.

# Contact your Briggs & Stratton Central Sales and Service Distributor to order.

NORAM:

4360 N. Green Bay Road Milwaukee, WI 53209 (414) 267-4000



#### ADAPTER PLATE

This adapter plate allows for the repowering of model series 130000 engines with a 5.5 HP Vanguard<sup>™</sup>.

#### Part No.

498861

#### **ADAPTER SPACER KIT**

For raising all Models 20 and 21 crankshaft height to the level of Model 190000 and 250000. Adapters are 1" high and 1-1/8" wide.

Part No. 695154

#### LONG LIFE PLATINUM SPARK PLUGS

For easy starts, reduces fouling.

PART NO.	DESCRIPTION	MODEL SERIES
5062D 4175	1 Piece 24 pcs. Shop Pack	Used on most Briggs & Stratton L-Head engines
5066D 4173	1 Piece 24 pcs. Shop Pack	Used on Intek™, Vanguard™ and most OHV engines

#### TIRE SEALANT

16 oz. & 32 oz.

Part No.

100032R - 16 oz.

100032a – 16 oz. (Tire sealant counter display – 8 bottles)

**Description** 

100033R - 32 oz.

#### OIL PUMP KIT

*Part No.* 5056D

Operate by attaching to electric hand drill.

#### **BRIGGS & STRATTON POWER PRODUCTS GENERATOR ACCESSORIES**



#### **STORAGE COVER KIT -**

#### LARGE

- Fits 15"-20" generator cradles with wheel kit installed
- Protects your investment from dirt, dust, etc.
- Not intended for outdoor use Part No.

#### B4767GS

#### WHEEL KIT 15" STANDARD

- · Fits most generators
- 8" solid wheels
- Lifting handle
- Part No.

93580GS



#### WHEEL KIT 15" - DELUXE

- Fits generators with a 15" wide cradle
- 12" pneumatic wheels
- U-shaped handle

#### Part No.

93581GS



## WHEEL KIT 18" - DELUXE

- Fits generators with a 18" wide cradle
- 12" pneumatic wheels
- U-shaped handle

Part No. 93583GS



#### WHEEL KIT 20" - DELUXE

- Fits generators with a 20" wide cradle
- 12" pneumatic wheels
- U-shaped handle

Part No.

93584GS

#### **5-GALLON FUEL GAUGE**

- Simple float design
- Provides continuous indication of fuel tank level
- Replaces the standard fuel cap on 5-gallon plastic fuel tanks

Part No. 90878GS

#### 4- & 7-GALLON FUEL GAUGE

- · Simple float design
- · Provides continuous indication of fuel tank level
- Replaces the standard fuel cap on 7-gallon plastic fuel tanks

Part No. B4363GS

#### **12 VOLT BATTERY CHARGE CABLES**

Used on generators equipped with battery charge outlet Part No. 65787GS



#### BRIGGS & STRATTON POWER PRODUCTS GENERATOR ACCESSORIES



#### WEATHERGUARD KIT

Fits Model 20 Intek<sup>™</sup> OHV engines installed in generator applications only. Although designed to improve winter weather engine performance, it can be left installed all year. **Part No.** 





#### TRANSFER SWITCH

<u>SYSTEMS</u>	
Part No.	<u>Description</u>
695061	6 circuit, 5000 watt, 20 amp system
695062	10 circuit, 7500 watt, 30 amp system
695571	6 circuit, 7500 watt, 30 amp system
695511	10 circuit, 12500 watt, 30 amp system
INLET BOXES	
<u>Part No.</u>	<u>Description</u>
695066	20 amp inlet box
695067	30 amp inlet box
695514	50 amp inlet box
POWER CORDS	<u>3</u>
Part No.	<u>Description</u>
695517	15' 50 amp power cord
695518	15' 50 amp power cord
695520	10' 20 amp power cord
695521	10' 30 amp power cord
695522	25' 20 amp power cord
695523	25' 30 amp power cord
Contact your B	riggs & Stratton Central Sales and
Service Distrib	utor to order.

NEW

#### **GENERATOR ACCESSORY MATRIX**

Description	Model 1532	Model 1932	Model 1654	Model 9801
-	Service Part #	Service Part #	Service Part #	Service Part #
Storm Ready Kit	N/A	N/A	N/A	N/A
Large Storage Cover 44" x				
20" x 32"	N/A	B4767GS	B4767GS	B4767GS
NEMA# L5-20P 20 Amp 120				
VAC Plug	N/A	N/A	N/A	93568GS
NEMA# L5-30P 30 Amp				
120 VAC	N/A	100523GS	N/A	100523GS
NEMA# L14-20P 20 Amp				
120/240 VAC	N/A	100522GS	N/A	100522GS
NEMA# L14-30P 30 Amp				
120/240 VAC	N/A	N/A	43438GS	43438GS
20 Amp ExtendaPanel				
Extension Cord	N/A	191389GS	N/A	N/A
30 Amp ExtendaPanel				
Extension Cord	N/A	N/A	188971GS	188971GS
Spark Plug	711252	491055S	496018S	491055S
Pre-Cleaner	711460	491435S	492889	272490S
Air Filter	711459	491588S	691643	394018S
Oil Filter	N/A	N/A	N/A	492932S



#### **MULTI-PURPOSE WASH**

Concentrate - 32 oz. bottle Makes 4 gallons Part No. 100527GS



#### KIT - FLOOR BRUSH Part No.

100510GS



VEHICLE/BOAT WASH Concentrate - 32 oz. bottle Makes 4 gallons Part No. 100525GS



#### TURBO NOZZLE

- Great for heavy duty cleaning and paint stripping
- · Stainless steel wand

• Use with all pressure washers 1500-2400 psi., up to 2.2 gpm and with M22 fitting.

#### Part No.

100511GS

#### 3/8" X 25' EXTENSION HOSE

- Rated for 4000 PSI/276 BAR
- 3/8" x 25' size
- M22-1.5 female thread on both ends
- Non-marking

#### Part No.

100513GS

#### 3/8" X 50' EXTENSION HOSE

- M22-1.5 female thread
- Quick connect female fitting
- Rated at 4000 PSI

<u>Part No.</u>

B3636GS



<u>Part No.</u> 100526GS DECK WASH

Concentrate - 32 oz. bottle

Concentrate - 32 oz. bottle

Makes 4 gallons

Makes 2 gallons

Part No.

100524GS

**HEAVY DUTY DEGREASER** 





ROTATING BRUSH Part No.

89080GS



#### PROJECT PRO™ SPRAY

**TIPS** Four replacement nozzles for Project Pro<sup>™</sup> Cleaning Systems *Part No.* 6038



#### **CLEANING SOLUTION** SIPHON HOSE & FILTER

Part No. 6046



QUICK-CONNECT TURBO WAND Whirls a powerful pinn-point jet of

Whirls a powerful pinn-point jet of water cleaning up 40% faster than standard nozzles

*Part No.* 6045



#### **QUICK-CONNECT WAND**

Quick-Connect fitting for easy connection to spray tips or other accessories

*Part No.* 6053



#### ADJUSTABLE SPRAY NOZZLE AND WAND

Twist for a full range of spray patterns from pin-point to wide fan (0-40 degrees)

<u>Part No.</u> 6044



#### MULTI-PURPOSE BRUSH KIT

Includes rotating & utility brushes, plus adapters to fit most gas & electric pressure washers

*Part No.* 6057



#### ] STORAGE HOSE REEL

Fits 1", 1-3/4" round & 1" square tubing

- Up to 50' of hose
- No tools required for assembly
- Mess-free wind-up

<u>Part No.</u> 6052

#### QUICK-CONNECT SPRAY

TIPS Four high-pressure spray patterns (9, 15, 25 & 40 degrees) Part No.

6047



#### WATER BROOM

Spray jet provides a 14" wide spray pattern for consistent cleaning *Part No.* 

6059

MATRIX	
ACCESSORY	
WASHER /	
POWER	

Service Part #         N/A         N/A	Description	Model 1694	Model 1802	Model 1806	Model 1808
Ie         100511GS         100511GS         N/A           eplacement Hose         190249GS         190249GS         N/A           xtension Hose         190249GS         190249GS         100513GS         N/A           xtension Hose         100513GS         100513GS         100513GS         N/A           xtension Hose         N/A         N/A         N/A         N/A           xtension Hose         100515GS         100515GS         100515GS         100515GS           r         100516GS         100516GS         100516GS         100516GS         100516GS           ush         100516GS         100516GS         100516GS         100552GS         100552GS           ush         100526GS         100526GS         100526GS         1005256S         1005256S           oat Wash         100525GS         1005256S         1005256S         1005256S         1005556S           oat Wash         1005256S         1005256S         491055S         1005556S         1005556S           r         N/A         49158SS         491055S         1005556S		Service Part #	Service Part #	Service Part #	Service Part #
eplacement Hose         190249GS         190249GS         190249GS         N/A         N/A           xtension Hose         100513GS         100513GS         100513GS         100513GS           xtension Hose         N/A         N/A         N/A         N/A           r         100515GS         100515GS         100515GS         100515GS           r         100510GS         100510GS         100510GS         100516GS           n         100510GS         100510GS         100510GS         100516GS           ush         100516GS         100516GS         100516GS         100516GS           ush         100516GS         100516GS         100516GS         100516GS           ush         100526GS         100524GS         100526GS         100527GS           set Wash         100526GS         100526GS         100527GS         1005256GS           oat Wash         100525GS         1005256GS         1005256GS         1005256GS         1005256GS           oat Wash         1005256GS         1005256GS         491055S         1005256GS         1005256GS           r         N/A         A93537S         493537S         493537S         100555GS         100555GS	Turbo Nozzle	100511GS	100511GS	N/A	N/A
xtension Hose         100513GS         100513GS         100513GS         100513GS           xtension Hose         N/A         N/A         N/A         N/A           r         100515GS         100515GS         100515GS         100515GS           n         100515GS         100515GS         100515GS         100515GS           n         100510GS         100510GS         100516GS         100516GS           ush         100516GS         100516GS         100516GS         100516GS           ush         100524GS         100524GS         100524GS         100524GS           vash         100526GS         100526GS         100524GS         100525GS           oat Wash         100525GS         100525GS         100525GS         100525GS           oat Wash         100525GS         100525GS         491055S         100525GS           oat Wash         100525GS         493537S         493537S         493537S           r         N/A         N/A         N/A         N/A	1/4" x 25' Replacement Hose	190249GS	190249GS	N/A	N/A
xtension Hose         N/A         N/A         N/A         N/A           r         100515GS         100515GS         100515GS         100515GS           n         100509GS         100515GS         100515GS         100515GS           n         100510GS         100510GS         100516GS         100516GS           ush         100510GS         100510GS         100516GS         100516GS           ush         100524GS         100524GS         100524GS         100524GS           n         100527GS         100526GS         100526GS         100525GS           se Wash         100526GS         100526GS         100525GS         100525GS           oat Wash         100525GS         100525GS         100525GS         100555GS           oat Wash         100525GS         100525GS         491055S         N           r         N/A         493537S         491055S         N	3/8" x 25' Extension Hose	100513GS	100513GS	100513GS	N/A
r100515GS100515GS100515GSn100509GS100509GS100509GS100509GSush100510GS100510GS100510GS100510GSush100516GS100516GS100516GS100516GSn100524GS100524GS100524GS100524GSn100526GS100525GS100527GS100527GSn100525GS100525GS100525GS100525GSn100525GS100525GS100525GS491055SnN/A493537S491055SN/AN/AN/AN/AN/AN/A	3/8" x 50' Extension Hose	N/A	N/A	N/A	100514GS
n100509GS100509GS100509GS100509GSush100510GS100510GS100510GS100510GSush100516GS100516GS100516GS100516GSse Wash100524GS100524GS100524GS100524GSse Wash100527GS100527GS100526GS100526GSse Wash100525GS100525GS100526GS100525GSse Wash100525GS100525GS100525GS100525GSse Wash100525GS100525GS100525GSse Wash <th< th=""><th>Pump Saver</th><th>100515GS</th><th>100515GS</th><th>100515GS</th><th>100515GS</th></th<>	Pump Saver	100515GS	100515GS	100515GS	100515GS
ush         100510GS         100510GS         100510GS         100510GS           0         100516GS         100516GS         100516GS         100516GS           1         100524GS         100524GS         100526GS         100526GS           1         100526GS         100526GS         100526GS         100526GS           1         100526GS         100526GS         100526GS         100526GS           1         00525GS         100525GS         100526GS         100526GS           1         00525GS         100525GS         100526GS         100555GS           1         00525GS         100525GS         491055S         100526GS           1         N/A         493537S         491055S         100526GS           1         N/A         N/A         N/A         N/A         N/A	Floor Brush	100509GS	100509GS	100509GS	N/A
100516GS       100516GS       100516GS         100524GS       100524GS       100524GS         100527GS       100527GS       100527GS         See Wash       100527GS       100527GS       100527GS         Degreaser       100526GS       100526GS       100526GS         Dat Wash       100525GS       100526GS       100526GS         N       100525GS       100525GS       100525GS         N/A       493537S       491055S         N/A       493537S       491055S         N/A       N/A       M/A       M/A         N/A       M/A       M/A       M/A	Rotating Brush	100510GS	100510GS	100510GS	N/A
100524GS       100524GS       100524GS       100524GS         se Wash       100527GS       100527GS       100527GS         Degreaser       100526GS       100526GS       100526GS         Dat Wash       100526GS       100525GS       100526GS         NA       100525GS       100525GS       491055S         NA       493537S       491055S       100525GS         NA       491588S       491588S       491588S         NA       N/A       N/A       N/A       N/A	O-ring Kit	100516GS	100516GS	100516GS	100516GS
se Wash         100527GS         100527GS         100527GS         100527GS           Degreaser         100526GS         100526GS         100526GS         100526GS           Dat Wash         100525GS         100525GS         100525GS         100525GS           Dat Wash         100525GS         100525GS         100525GS         100555GS           N/A         802592S         802592S         491055S         100555GS           N/A         493537S         493537S         493537S           N/A         N/A         100A         100555GS         100555GS	Deck Wash	100524GS	100524GS	100524GS	100524GS
Degreaser         100526GS         100526GS         100526GS         100525GS           bat Wash         100525GS         100525GS         100525GS         100525GS           r         802592S         802592S         491055S         491055S           r         N/A         493537S         493537S         493537S           r         598389         491588S         491588S         491588S           n         N/A         N/A         N/A         N/A	<b>Multi Purpose Wash</b>	100527GS	100527GS	100527GS	100527GS
Dat Wash         100525GS         100525GS         100525GS         100525GS           r         802592S         802592S         491055S         491055S           r         N/A         493537S         493537S         493537S           r         598389         491588S         491588S         491588S           r         N/A         N/A         N/A         N/A	Heavy Duty Degreaser	100526GS	100526GS	100526GS	100526GS
802592S         802592S         491055S           N/A         493537S         493537S           598389         491588S         491588S           N/A         N/A         N/A	Vehicle / Boat Wash	100525GS	100525GS	100525GS	100525GS
N/A         493537S         493537S           598389         491588S         491588S           N/A         N/A         N/A	Spark Plug	802592S	802592S	491055S	491055S
598389         491588S         491588S           N/A         N/A         N/A	Pre-Cleaner	N/A	493537S	493537S	491435S
N/A N/A N/A N/A	Air Filter	598389	491588S	491588S	491588S
	Oil Filter	N/A	N/A	N/A	N/A







- safe cold weather storage
- · Maintains seals and pistons · Prevents harmful buildup of
- hard water mineral deposits in pump

Part No.

#### 100515GS **MULTI PURPOSE BRUSH**

- Used in conjunction with your Generac Pressure Washer
- For automobiles, patio furniture, windows, siding and other surfaces

Part No. 89079GS

#### QUICK CONNECT

- M22-1.5 female thread
- Quick connect female fitting
- Rated at 4000 PSI

**QUICK CONNECT** 

• Female quick connect

3/8" female NPT x

Rated at 4000 PSI

Part No. 100518GS

Part No.





#### **QUICK CONNECT**

- 3/8" female NPT
- Quick connect male fitting
- Rated at 4000 PSI

Part No. B4705GS

#### **HOSE TO HOSE ADAPTER**

- 3/8" female NPT
- M22-1.5 male thread
- Rated at 4000 PSI

Part No. 95457GS

#### **HOSE TO HOSE ADAPTER**

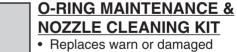
- M22-1.5 x M22-1.5 male thread
- Rated at 400 PSI

Part No. B3575GS

#### QUICK CONNECT SET

- · Combines part numbers
- 185922GS & 95458GS
- Rated at 4000 PSI

Part No. 185923GS



#### NOZZLE CLEANING KIT

- Replaces warn or damaged o-rings
- Helps maintain nozzle performance Part No.

191922GS



# QUICK CONNECT

- 3/8" male NPT
- Male guick connect
- Rated at 4000 PSI

Part No.

95459GS



#### **QUICK CONNECT**

- 3/8" female NPT x
- M22-1.5 female
- Rated at 4000 PSI
- Part No. 185922GS

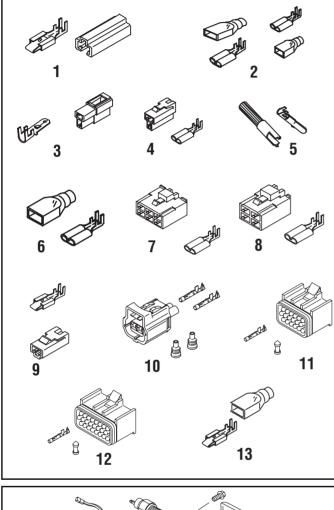






# **3/LC ENGINE OPTIONS**





1 1 1 1 1 1 1 1 1 1 1 1 1 1 1 1 1 1 1	D
~	



		<u>Terminal</u>
<u>Ref. No</u> .	<u>Part No.</u>	Connectors used on
1	825154	Oil pressure switch,
		water pressure switch
2	825155	Coil-ignition wire kit
3	825156	Female fuel filter, fuel
		pump, and ignition trigger
4	825157	Male fuel pump,
		alternator, ignition trigger,
		fuel filter, and fan motor
5	825158	Solenoid
6	825160	Water temperature switch
		and water pump switch
7	825162	Pre-heat timer (ignition
		module, male)
8	825163	Ignition module, male
9	825266	Fuel injection pump,
		starter terminal
10	825288	Water temp switch
11	825289	Electronic gov. control
		module 12 Pins
12	825290	Electronic gov. control
		module 10 Pins
13	825322	0.8 KW starter

**ELECTRICAL CONNECTORS** 

#### FAN MOTOR KIT

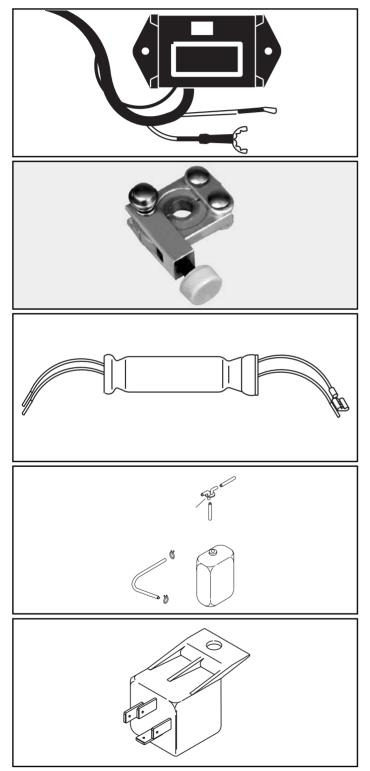
Electric radiator fan 120W. <u>Part No.</u> 825217

#### **FUEL FILTER**

Used on gasoline engines only. <u>Part No.</u> 821026

# **3/LC ENGINE OPTIONS**





#### DIGITAL TACHOMETER AND HOURMETER

For use on Vanguard<sup>™</sup> 3/LC liquid cooled diesel engines. <u>Part No.</u> 19457

#### TRANSDUCER

Use with 19457 Digital Tachometer and Hourmeter. Quick clamp design with spring loaded post terminal for easy installation and removal.

#### Part No.

19463

#### TINY TACH ADAPTER

Adapter permits use of digital tachometer, part #19389, on Vanguard™ 3/LC gasoline engines.

#### See page 44.

Part No. 19456

#### **RESERVE TANK FOR RADIATOR**


*Part No.* 825462

#### **STARTER RELAY**

*Part No.* 820455

# 3/LC ENGINE ACCESSORIES





#### <u>3 CYLINDER VANGUARD™ LIQUID-COOLED</u> Service

	VANGOAND	
Service	Accessory Kit	Includes
Part No.	Accessory Kit	Includes
825137	Air Cleaner	Paper element with cyclone pre-cleaner, straight out, mounting band
825125	Air Cleaner	Paper element with cyclone
020120	All Cleaner	pre-cleaner, 90° out, mounting band
825218	Air Cleaner Bracket	Air Cleaner Mounting Bracket
825214	Engine Mounts	(4) Mounting Feet for base engine
825215	Engine Mounts	Same, but for engine with SAE bell housing (825099)
825098	Flywheel Housing Flange	Flywheel housing with SAE "A" type hydraulic pump flange – no coupling
825113	Flywheel Housing Flange	Flywheel housing with SAE "B" type hydraulic pump flange – no coupling
825099	SAE Housing &	SAE flywheel #6-1/2 & SAE bell Flywheel housing #5 instead of end plate
825200	Muffler	Exhaust muffler with guard
825358	Muffler Adapter	Muffler Adapter 45°, Gasket, Fasteners
825124	Radiator-S Kit	Radiator, Fan Shroud, Surge Tank with Bracket, Hoses with Clamps
825103	Radiator Guard	Protective Grill
820259	Radiator Screen	Removable Debris Screen
825216	Radiator Mounting Kit	Radiator-to-Engine Mounting System
825072	Radiator Drain	Remote Radiator Drain Kit
	Valve Assembly	
825123	Stub Shaft 1"	Stub Shaft 1" Diameter with 3/8 keyway
825078	Stub Shaft 7/16" with 3/8" keyway	Stub Shaft 1-7/16" 1-Diameter
820554	A/C Hose 90° Bend 2 clamps	A/C Hose 90° Bend with
820556	A/C Hose 180° Bend 2 clamps	A/C Hose 180° Bend with
825219	Diesel Fuel Filter	Fuel Filter with primer pump, water separator and water indicator switch
825449	Wire Harness Extension	Length: 6'
825447	Wire Harness (Diesel)	Single connector hook-up, 42" wire harness extension
825448	Wire Harness (Gas)	Single connector hook-up, 42" wire harness extension
825450	Control Panel (Gas)	Low oil pressure, high engine temperature, and charging indicators
825451	Control Panel (Diesel)	Low oil pressure, high engine temperature, glow plug, fuel filter, and charging indicators







86262GS Portable Generator Familiarization & Troubleshooting Guide



275742GS Service & Troubleshooting Guide, Model 1815



B3277GS Pressure Washer Familiarization & Troubleshooting Guide




275429 2 Cylinder Liquid-Cooled Manual



190275 Hand Held Generator Familiarity & Troubleshooting Guide



275110 5 HP Outboard



MS-0750 3 cylinder L/C Gasoline Repair Manual



MS-1055 3 Cylinder L/C Diesel Repair Manual




MS-4185 Popular Parts Source




275948GS Service & Troubleshooting Guide, Model 1938




6037 Outdoor Cleaning With Pressure Washers



MS-5568 Engine Sales Replacement Specifications




270962 Single Cylinder "L" Head Repair Manual



271172 Twin Cylinder "L" Head Repair Manual



CE-8069 Service manual for Out of Production Engines 1919-1981



MS-8746 Service Tools Catalog



272147 Single Cylinder OHV Repair Manual



272144 Vanguard™ V-Twin OHV Repair Manual



275072 Micro Engine Repair Manual



247041 Small Engine Care & Repair



CE-3048 3-Cylinder Gas and CE-3049 Diesel Professional CDs



CE-3086 Computer-Based Training Program for 10KW & 12KW Home Generator Systems

Copyright ©2006 by Briggs & Stratton Corporation

All rights reserved. No part of this book may be reproduced or transmitted, in any form or by any means, electronic or mechanical, including photocopying, recording or by any information storage and retrieval system, without permission in writing from Briggs & Stratton Corporation.





#### WORLDWIDE SERVICE

Wherever you are, wherever you go, you can count on quick, highly skilled, reliable service through the Briggs & Stratton worldwide network of more than 30,000 Authorized Service Dealers, including more than 6,000 Master Service Technicians, dedicated to implementing our commitment to reliability and service. You can count on us!

Briggs & Stratton Corporation Corporate Office 12301 W. Wirth Street

Wauwatosa, WI 53222-2110 USA Tel: 414-259-5333 Dealer Locator: 1-800-223-3723 www.briggsandstratton.com www.thepowerportal.com





Attach your dealer imprint:



MS-3880-6/06 ©2006 Briggs & Stratton BRIGGS&STRATTON P.O. BOX 702

Free Manuals Download Website <u>http://myh66.com</u> <u>http://usermanuals.us</u> <u>http://www.somanuals.com</u> <u>http://www.4manuals.cc</u> <u>http://www.4manuals.cc</u> <u>http://www.4manuals.cc</u> <u>http://www.4manuals.com</u> <u>http://www.404manual.com</u> <u>http://www.luxmanual.com</u> <u>http://aubethermostatmanual.com</u> Golf course search by state

http://golfingnear.com Email search by domain

http://emailbydomain.com Auto manuals search

http://auto.somanuals.com TV manuals search

http://tv.somanuals.com