

A Guide To Operating and Maintaining Your Gas Heating/Electric Cooling Unit

NOTE TO INSTALLER

This manual should be left with the equipment owner.

FOR YOUR SAFETY Do not store or use gasoline or other flammable vapors and liquids in the vicinity of this or any other appliance.

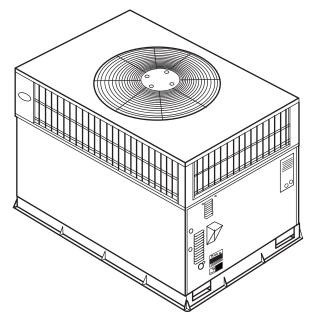
Improper installation, adjustment, alteration, service or maintenance can cause injury or property damage. Refer to this manual. For assistance or additional information, consult a qualified installer, service agency, or the gas supplier.

FOR YOUR SAFETY WHAT TO DO IF YOU SMELL GAS

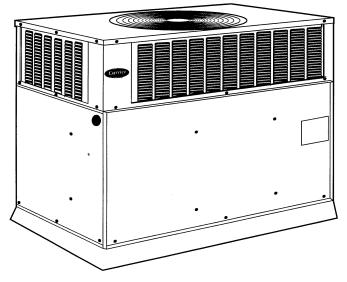
- Do not try to light any appliance.
- Do not touch any electrical switch; do not use any phone in your building.
- Immediately call your gas supplier from a neighbor's phone. Follow the gas supplier's instructions.
- If you cannot reach your gas supplier, call the fire department.

A WARNING

Before performing recommended maintenance, be sure gas supply and main power switch to unit are turned off. Electrical shock could cause personal injury.



Model 48GS with Standard Wire Grille



Model 48GX with Optional Louvered Grille

Manufacturer reserves the right to discontinue, or change at any time, specifications or designs without notice and without incurring obligations.Book 14PC 111Catalog No. 534-742Printed in U.S.A.Form 48GS,GX-1SOPg 13-99Replaces: 48GS-1SOTab1a6aDownload from Www.Somanuals.com. All Manuals Search And Download.Download.

Your combination heating/cooling unit is equipped with an automatic direct spark ignition and power combustion blower.

Do not attempt to light by hand; personal injury may result.

TO LIGHT UNIT

A DANGER

- 1. Do not turn off the electrical power to unit without first turning off the gas supply.
- 2. Before attempting to start the gas heating section, familiarize yourself with all the procedures that must be followed.

If you do not follow these instructions exactly, a fire or explosion may result, causing property damage, injury, or loss of life.

Refer to Fig. 1. See Fig. 2 for location of gas valve. Refer to Fig. 3 while proceeding with the following steps.

Step 1 — Set the temperature selector on room thermostat to the lowest temperature setting and set system switch to HEAT.

Step 2 — Close the external manual shutoff valve.

Step 3 — Turn off the electrical supply to the unit.

Step 4 — Remove the front access panel with a $\frac{5}{16}$ -in. nut driver.

Step 5 — Move the selector switch on the internal gas valve to the OFF position and wait 5 minutes.

Step 6 — Move the selector switch on the internal gas valve to the ON position.

Step 7 — Replace the front access panel.

Step 8 — Turn on the electrical supply to unit.

Step 9 — Open the external manual shutoff valve.

Step 10 — Set the temperature selector on room thermostat slightly above room temperature to start unit. The induceddraft combustion-air fan will start. Main gas valve will open and main burners should ignite within 5 seconds. If the burner does not light within 5 seconds, the ignition module will go into a Retry mode after a period of approximately 22 seconds (following the 5-second ignition period).

If the burners do not light within 15 minutes of the initial call for heat, there is a lockout.

Step 11 — Set the temperature selector on room thermostat to desired setting.

- 1. If the main burners fail to light, or the blower fails to start, shut down gas heating section and call your dealer for service.
- 2. Never attempt to manually light the main burners on unit with a match, lighter, or any other flame. If the electric sparking device fails to light the main burners, refer to the following shutdown procedures, then call your dealer as soon as possible.

Failure to follow these requirements could result in serious personal injury.

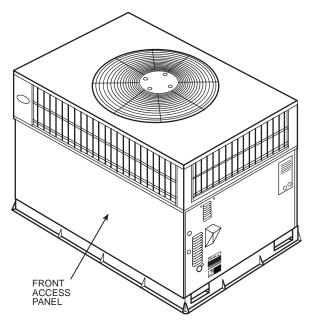


Fig. 1 — Gas Heating/Electric Cooling Unit (Unit 48GS Shown)

TO SHUT UNIT OFF

A WARNING

Do not turn off the electrical power to unit without first turning off the gas supply.

Failure to follow these procedures can result in serious fire or personal injury.

NOTE: If unit is being shut down because the heating season has ended, make sure to turn on power to cooling system.

If unit is being shut down because of a malfunction, call your dealer as soon as possible.

Should overheating occur or the gas supply fail to shut off, shut off the manual gas valve to the unit before shutting off the electrical supply.

Do not use this unit if any part has been under water. Immediately call a qualified service technician to inspect the unit and to replace any part of the control system and any gas control which has been under water.

Refer to Fig. 4 while proceeding with the following steps.

Step 1 — Set the temperature selector on room thermostat to lowest temperature setting and set system switch to OFF.

Step 2 — Close the external manual shutoff valve.

Step 3— Turn off the electrical power supply to the unit.

Step 4 — Remove the front access panel.

Step 5 — Move the selector switch on the internal gas valve to the OFF position.

Step 6 — Replace the burner access panel.

Step 7— Restore electrical power to the unit and set system switch to COOL to ensure operation of the cooling system during the cooling season.

ROUTINE MAINTENANCE

All routine maintenance should be handled by skilled, experienced personnel. Your dealer can help you establish a standard procedure.

For your safety, keep the unit area clear and free of combustible materials, gasoline, and other flammable liquids and vapors.

To assure proper functioning of the unit, flow of combustion and ventilating air must not be obstructed from reaching the unit. Clearance of at least 30 in. is required on all sides except the duct side.

MAINTENANCE AND CARE FOR THE EQUIPMENT OWNER

Before proceeding with those things you might want to maintain yourself, please carefully consider the following:

WARNING

- 1. TURN OFF GAS SUPPLY AND ELECTRICAL POWER TO YOUR UNIT BEFORE SERVICING OR PERFORMING MAINTENANCE.
- 2. Do not turn off electrical power to this unit without first turning off the gas supply.
- 3. When removing access panels or performing maintenance functions inside your unit, be aware of sharp sheet metal parts and screws. Although special care is taken to reduce sharp edges to a minimum, be extremely careful when handling parts or reaching into the unit.

Air Filters — Air filter(s) should be checked at least every 3 or 4 weeks and changed or cleaned whenever it becomes dirty. Dirty filters produce excessive stress on the blower motor and can cause the motor to overheat and shut down. Table 1 indicates the correct filter size for your unit. Refer to Fig. 5 to access the filter(s).

To replace or inspect filter(s) (or accessory filter rack when supplied):

- 1. Remove the filter access panel using a 5/16-in. nut driver.
- 2. Remove the filter(s) by pulling the filter(s) out of the unit. If the filter(s) is dirty, clean or replace with new one.

When installing the new filter(s), note the direction of the airflow arrows on the filter frame.

If you have difficulty in locating your air filter(s), or if you have questions concerning proper filter maintenance, contact your dealer for instructions. When replacing filters, always use the same size and type of filter that was supplied originally by the installer.

Table 1 —	Indoor-Air	Filter	Data*
-----------	------------	--------	-------

UNIT SIZE	FILTER SIZE
48GS018-030	20x20
48GS036-042	20x24
48GS048-060	24x30
48GX024-030	20x20
48GX036	20x24
48GX042-060	24x30

*For filter grille installations only.

Never operate your unit without filters in place. Failure to heed this warning may result in damage to the blower motor and/or compressor. An accumulation of dust and lint on internal parts of your unit can cause loss of efficiency and, in some cases, fire.

Heat Exchanger — To ensure dependable and efficient heating operation, the heat exchanger should be checked by a qualified maintenance person before each heating season, and cleaned when necessary. This checkout should not be attempted by anyone not having the required expertise and equipment to properly do the job. Checking and/or cleaning the heat exchanger involves removing the gas controls assembly and the flue collector box cover and, when completed, reinstalling the gas controls assembly for proper operation. Also, the flue collector box cover must be replaced correctly so that a proper seal is maintained. Contact your dealer for the required periodic maintenance.

Fans and Fan Motor — Periodically check the condition of fan wheels and housings and fan-motor shaft bearings. No lubrication of condenser- or evaporator-fan bearings or motors is required or recommended.

Evaporator and Condenser Coils — Cleaning of the coils should only be done by qualified service personnel. Contact your dealer for the required annual maintenance.

Condensate Drain — The drain pan and condensate drain line should be checked and cleaned at the same time the cooling coils are checked by your dealer.

Compressor — All compressors are factory-shipped with a normal charge of the correct type refrigeration grade oil in them and should rarely require additional oil. The service person must be certain the proper oil level is maintained in the compressor when it is installed and running.

Condenser Fan

Do not poke sticks, screwdrivers, or any other object into revolving fan blades. Severe bodily injury may result.

The fan must be kept free of all obstructions to ensure proper cooling. Contact your dealer for any required service.

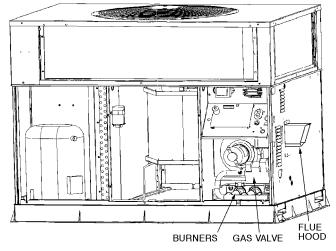
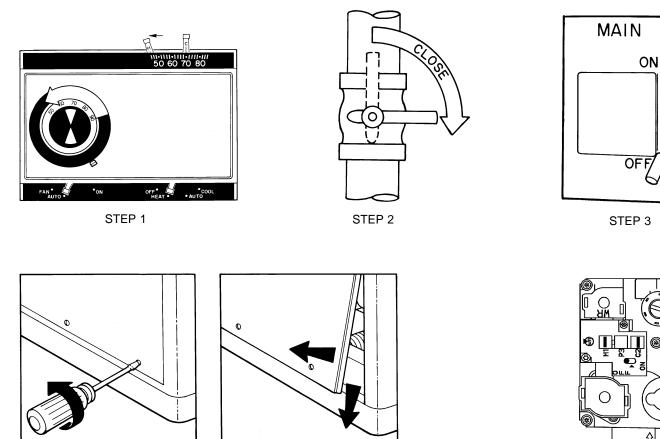
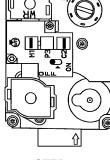


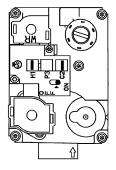
Fig. 2 — Gas Heating/Electric Cooling Unit



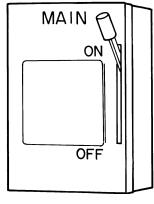
STEP 4



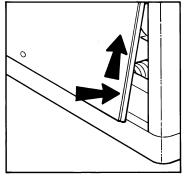
STEP 5

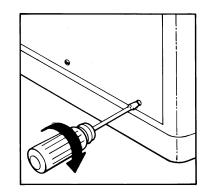


STEP 6



STEP 8





STEP 7

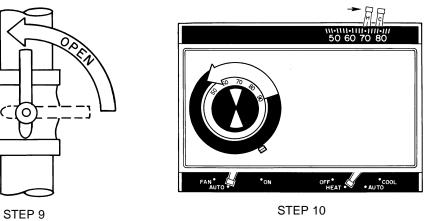

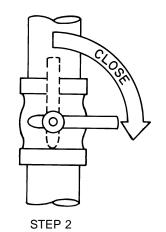
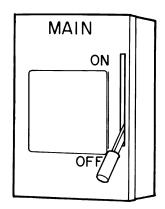


Fig. 3 — To Light Unit

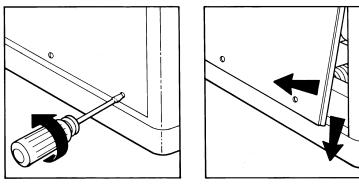


STEP 1

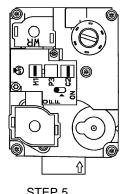




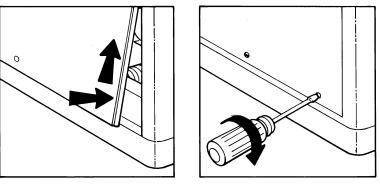
STEP 3



STEP 4

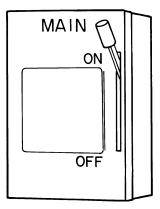


STEP 5

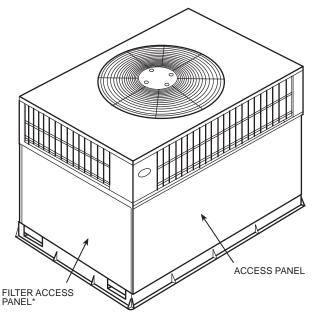


STEP 6

Fig. 4 — To Shut Unit Off



STEP 7



*For accessory filter rack.

Fig. 5 — Filter Access Panel — Vertical Supply Shown

Electrical Controls and Wiring — Electrical controls are difficult to check without proper instrumentation; therefore, if there are any discrepancies in the operating cycle, contact your dealer and request service.

Refrigerant Circuit — The refrigerant circuit is difficult to check for leaks without the proper equipment; therefore, if inadequate cooling is suspected, contact your local dealer for service.

Combustion Area and Vent System — The combustion area and vent system should be inspected visually before each heating season. The normal accumulation of dirt, soot, rust, and scale can result in loss of efficiency and improper performance if allowed to build up.

If your unit makes an especially loud noise when the main burners are ignited, shut down the heating section and call your dealer.

Proceed as follows to inspect the combustion area and powerventing system of your unit.

- 1. Turn off electrical power and gas supply to your unit.
- 2. Remove burner access panel. (See Fig. 1.)
- 3. Using a flashlight, carefully inspect the burner areas for dirt, soot, rust, or scale. See Fig. 2.

A CAUTION

If dirt, soot, rust, or scale accumulations are found, call your dealer and do not operate your heating section.

- 4. When you have completed your inspection, follow the start-up procedures in this manual to restore your unit to operation.
- 5. Observe unit heating operation.

WARNING

Components in heat section may be hot after unit has been started up. When observing flame, be careful not to get close to or touch heating components or serious personal injury may result.

Watch the burner flame to see if it is bright blue. If you observe a suspected malfunction or if the burner flames are not bright blue, call your dealer.

6. Replace burner access panel.

Unit Panels — After performing any maintenance or service on the unit, be sure all panels are fastened securely in place to prevent rain from entering unit cabinet and to prevent disruption of the correct unit airflow pattern.

REGULAR DEALER MAINTENANCE

In addition to the type of routine maintenance you might be willing to perform, your unit should be inspected regularly by a properly trained service technician. An inspection (preferably each year, but at least every other year) should include the following:

- 1. Inspection of all flue product passages including the burners, heat exchanger, and flue collector box.
- 2. Inspection of all combustion- and ventilation-air passages and openings.
- 3. Close inspection of all gas pipes leading to and inside of your unit.
- 4. Inspection and, if required, cleaning of the condenser and evaporator coils.
- 5. Inspection and, if required, cleaning of the evaporator drain pan.
- 6. Inspection and cleaning of blower wheel housing and motor.
- 7. Inspection of all supply-air and return-air ducts for leaks, obstructions, and insulation integrity. Any problems found should be resolved at this time.
- 8. Inspection of the unit base to ensure that no cracks, gaps, etc., exist which may cause a hazardous condition.
- 9. Inspection of the unit casing for signs of deterioration.
- 10. Inspection of all electrical wiring and components to assure proper connection.
- 11. Inspection for leaks in the refrigerant circuit. Pressurecheck to determine appropriate refrigerant charge.
- 12. Inspection of compressor oil level.
- 13. Operational check of the unit to determine working conditions. Repair or adjustment should be made at this time.

Your servicing dealer may offer an economical service contract that covers seasonal inspections. Ask for further details.

Complete service instructions can be found in the unit Installation, Start-Up and Service Instructions.

WARRANTIES

Units 48GS and GX have warranties located at the back of this book. Be sure to read the warranty carefully to determine the coverage for your unit.

BEFORE YOU CALL FOR SERVICE, CHECK FOR SEVERAL EASILY-SOLVED PROBLEMS

If insufficient heating or cooling is suspected:

() Check for sufficient airflow. Check the air filter for dirt. Check for blocked return-air or supply-air grilles. Be sure they are open and unobstructed. If these checks do not reveal the cause, call your servicing dealer.

If your unit is not operating at all, check the following list for easy solutions:

() Check to be sure that your thermostat temperature selector is set above the indoor temperature during the heating season, or below the indoor temperature during the cooling season. Be sure the system switch is in the proper HEAT or COOL position and not in the OFF position.

() Is the electrical supply switch ON? Are any fuses blown, or has the circuit breaker tripped?

() During the heating season, check the external manual shutoff valve. Is this lever parallel with the pipe, indicating that the valve is open? Or is the lever at a right angle, indicating that the valve is closed? If closed, has the gas been shut off for safety reasons? Otherwise, you may open the valve and follow the start-up procedures listed in this manual.

NOTE: Before proceeding with the next check, turn OFF the gas supply, then the electrical power supply to the unit. Remove the control access door.

() During the heating season, check the control dial on the internal gas valve. Is it in the ON position? If it is not, be sure it was not turned off for the purpose of safety. If no safety hazards exist, follow the start-up procedures in this manual.

() If your unit still fails to operate, call your servicing dealer for troubleshooting and repairs. Specify the model and serial numbers of your unit. (Record them in this manual in the space provided.) If the dealer knows exactly which unit you have, he may be able to offer suggestions over the phone, or save valuable time through knowledgeable preparation for the service call.

IN CASE OF TROUBLE

If after performing the above and unit performance is still unsatisfactory, shut off the unit and call your dealer.

Dealer's Name

Telephone _____

Unit Model

Unit Serial Number _____

Download from Www.Somanuals.com. All Manuals Search And Download.

IMPORTANT! Please Fill Out Ar	nd Return Withi	IMPORTANT! in The Next 10 Da	246
● 1. □ Mr. 2. □ Mrs. 3. □ First Name □ □ □ □ □ □ □ □ □ □ □ □ □ □ □ □ □ □ □	Ms. 4. Miss Initial Last Name	Apt. No.	 Year
Important! For proper registration, please fill in the model number, and serial number of this product: A. Model Number: B. Serial Number: L	ing in y	ng yourself, what is the SEX and A our household? o one else in household <u>Female Age Male</u> 2years 1 2years 1	GE (in years) of children and other adults liv- Female Age 2.
 What type of product is this? 1. □ Central Air Conditioner 2. □ Gas Furnace 3. □ Oil Furnace 4. □ Electric Furnace 5. □ Heat Pump 	🕒 Оссира	arried vorced/Separated t ion:	3. Uidowed 4. Never Married (Single) You Spouse
 A. Price paid for this product (excluding installation charges and sales tax \$ \$): Profess Upper M Middle I Sales/M Clerical Tradesn Retired Student	Aanagement/Executive . Management . Iarketing . or Service Worker . nan/Machine Oper./Laborer	
 When did you acquire your product? 1. Upon purchase of a new dwelling. 2. To replace an older system of the same brand. 3. To replace an older system of another brand. 4. Within a year after purchasing a dwelling with no central air. 5. 2-4 years after buying a dwelling with no central air system. 6. Over 4 years after buying a dwelling with no central air system. 9 If you replaced an older system, approximately how old was that system? 	1. □ ∪ 2. □ \$1 3. □ \$2 4. □ \$2 5. □ \$3 6. □ \$3 6. □ \$3 6 6 6 6 6 6 1 6 1 6 1 1 1 1 1 1 1 1 1 1	ted High School	7. □ \$40,000-\$44,999 8. □ \$45,000-\$49,999 9. □ \$50,000-\$59,999 10. □ \$60,000-\$74,999 11. □ \$75,000-\$99,999 12. □ \$100,000 & over
1. Don't know 4. 9-11 years 7. 18-20 year 2. 1-5 years 5. 12-14 years 8. 21-24 year 3. 6-8 years 6. 15-17 years 9. Over 24 year If this is a replacement, what brand did you previously own? 1. Amana 6. Janitrol 11. Snyder	S Vocatior S Some C Saars Comple Some G Comple	ral/Technical School	3. 0 4. 0 5. 0 6. 0 7. 0
2. □ Bryant 7. □ Lennox 12. □ Tempstar 3. □ Carrier 8. □ Payne 13. □ Trane 4. □ Day & Night 9. □ Rheem 14. □ York 5. □ Heil 10. □ Ruud 15. □ Other What factors most influenced your selection of this product? (Check a max 6. □ Energy efficiency 2. □ Dealer reputation 6. □ Energy efficiency 3. □ Previous experience with products 8. □ Dealer's installation p 9. □ Friend's/relative's rec 4. □ Previous experience with this dealer 5. □ Price 11. □ Other	1. A rt. 2. W rt. 3. De dimum of two.) 4. 0licy For your olicy onmmendation 1. recommendation 3.	redit cards do you use regularly? merican Express, Diners Club asterCard, Visa, Discover apartment Store, Oil Company, etc. o not use credit cards r primary residence, do you: wn a House? ent a House? ent an Apartment, Townhouse or Co	ndominium?
Image: Several content of the severa	27. □ Healt 28. □ Phote 29. □ Home 30. □ Atten 31. □ Fashi 32. □ Fine / 33. □ Foreig 5/CDs 36. □ Wines leos 37. □ Coin/: 38. □ Collect ing	h/Natural Foods graphy Furnishing/Decorating ding Cultural/Arts Events on Clothing Art/Antiques Art/Antiques I in the USA met Cooking s Stamp Collecting	on a regular basis: 39. Our Nation's Heritage 40. Real Estate Investments 41. Stock/Bond Investments 42. Entering Sweepstakes 43. Casino Gambling 44. Science Fiction 45. Wildlife/Environmental Issues 46. Dieting/Weight Control 47. Science/New Technology 48. Self Improvement 49. Walking for Health 50. Watching Sports on TV
indicate the 3 most important activities for: You Image: Please check all that apply to your household: Image: Please check all that apply to your household: Image: Please check all that apply to your household: Image: Please check all that apply to your household: Image: Please check all that apply to your household: Image: Please check all that apply to your household: Image: Please check all that apply to your household Image: Please check all that apply to your household Image: Please check all that apply to your household Image: Please check all that apply to your household Image: Please check all that apply to your household Image: Please check all that apply to your household Image: Please check all that apply to your household Image: Please check all that apply to your household Image: Please check all that apply to your household Image: Please check all that apply to your household Image: Please check all that apply to your household Image: Please check all that apply to your household Image: Please check all that apply to your household Image: Please check all that apply to your household Image: Please check all that apply to your household Image: Please check all that apply to your household Image: Please check all that apply to your household Image: Please check all that apply to your household Image: Please check all that apply to your household	es 7. 🗆 Have 8. 🗆 Have	a VCR	9. □ Use a Personal Computer 10. □ Have a Dog 11. □ Have a Cat
special offers from a number of fine companies whose products and services relate directly information about activities in which you are involved and less about those in which you are If you have comments or suggestions about our product please write to:	to the specific interests, hobbies, and not. Please check here if, for some re	other information indicated above. Throug ason, you would prefer not to participate in	h this selective program you will be able to obtain more

.

ı

CUT ALONG DOTTED LINE

.

FOLD HERE

Please send products and other correspondence to:

Carrier Consumer Relations Department PO. Box 4808 Syracuse, NY 13221 PLACE FIRST-CLASS STAMP HERE

- --- --- ----

_ _ _ _ _ _ _ _ _ _ _ _ _

CARRIER CORPORATION P O BOX 173244 DENVER CO 80217-3244

MODEL 48GS WARRANTY

CARRI	ER CORP	ORATION			
	FIRST:	Contact the installer. You n Homeowner's Packet. If h yours is a new residence. Contact the nearest CARR		t or in your builder if	
Date of Installat	tion		Unit Serial No Installed by Address of Installation		
1000000000000000000000000000000000000			Cooling, or Heating		0
NE-YEAR WARRANTY- 'COMPANY') product orkmanship under norma te of original installation manufactured part, at th II be provided without c turned to our distributor	Outdoor Co (L —This CARRIER CORPO is warranted to be free al use and maintenance f a whether or not actual us he COMPANY'S sole optic charge for the part itself; through a qualified servici		Cooling, or Heating 00-Btuh Cooling Capacity) Narranty IMPLIED WARRANTIES OF MERCI UDURATION TO THE PERIOD FOR W SOME STATES DO NOT ALLOW LI WARRANTY LASTS, SO THE AB EXPRESSED WARRANTIES MADE	g Product ALL IMPLIED WARRANTIES (INCLU HANTABILITY) ARE HEREBY LIMIT HIGH THE LIMITED WARRANTY IS (MITATIONS ON HOW LONG AN IM OVE MAY NOT APPLY TO YOU IN THIS WARRANTY ARE EXCLUSIV O, OR CHANGED BY ANY DISTRIB	- ~
NE-YEAR WARRANTY) : 'COMPANY') product prkmanship under norma te of original installation manufactured part, at th II be provided without c turmed to our distributor sumes the unused portic HIS WARRANTY DOES agnosing, repairing, rem refective parts or replacen	Outdoor Co (L —This CARRIER CORPO is warranted to be free al use and maintenance f n whether or not actual us the COMPANY'S sole opti charge for the part itself; through a qualified servici on of the warranty. NOT INCLUDE LABOR noving, installing, shipping ment parts or complete un	Oling, Heating-(Jnits Smaller Than 185,0 Limited PRATION (herein after referred to a from defects in material and for a period of one year from the se begins on that date. A new or on, to replace any defective part PROVIDED the defective part	Cooling, or Heating 00-Btuh Cooling Capacity) Warranty Implied Warranties of Merci Uburation to the Period For W Some States Do Not Allow Li Warranty Lasts, so the AB EXPRESSED WARRANTIES MADE MAY NOT BE ALTERED, ENLARGE DEALER, OR OTHER PERSON WHAT ALL WORK UNDER THE TERMS OF DURING NORMAL WORKING HOUR NEW OR REMANUFACTURED, ASSI THE REMAINING TIME PERIOD OF T	C Product ALL IMPLIED WARRANTIES (INCLL HANTABILITY) ARE HEREBY LIMIT HICH THE LIMITED WARRANTY IS (MITATIONS ON HOW LONG AN IM OVE MAY NOT APPLY TO YOU IN THIS WARRANTY ARE EXCLUSIV O, OR CHANGED BY ANY DISTRIB 'SOEVER. THIS WARRANTY SHALL BE PERFC S. ALL REPLACEMENT PARTS, WHE JME AS THEIR WARRANTY PERIOD	
NE-YEAR WARRANTY) : COMPANY) product prkmanship under norma te of original installation manufactured part, at th II be provided without c turned to our distributor sumes the unused portion HIS WARRANTY DOES agnosing, repairing, rem refective parts or replacen separate warranty provident KTENDED 4-YEAR WAI rough fifth years after arrants the compressor se and maintenance. A le option, will be provide	Outdoor Co (L —This CARRIER CORPO is warranted to be free al use and maintenance f n whether or not actual us he COMPANY'S sole optit through a qualified servici on of the warranty. NOT INCLUDE LABOR noving, installing, shipping ment parts or complete uni ded by the installer. RRANTY ON COMPRES the date of original inst against defects in materia new or remanufactured of	Oling, Heating-(Jnits Smaller Than 185,0 Limited PATION (herein after referred to a from defects in material and for a period of one year from the se begins on that date. A new or on, to replace any defective part PROVIDED the defective part ing dealer. The replacement part	Cooling, or Heating 00-Btuh Cooling Capacity) Marranty Implied WARRANTIES -/ IMPLIED WARRANTIES OF MERCI DURATION TO THE PERIOD FOR W SOME STATES DO NOT ALLOW LI WARRANTY LASTS, SO THE AB EXPRESSED WARRANTIES MADE MAY NOT BE ALTERED, ENLARGE DEALER, OR OTHER PERSON WHAT ALL WORK UNDER THE TERMS OF DURING NORMAL WORKING HOUR NEW OR REMANUFACTURED, ASSI THE REMAINING TIME PERIOD OF T THE COMPANY WILL I 1. Normal maintenance as outlined in owner's manual including coil clea lubrication. 2. Damage or repairs required as a cor abuse, improper servicing, unauthori 3. Failure to start due to voltage com	G Product ALL IMPLIED WARRANTIES (INCLL HANTABILITY) ARE HEREBY LIMIT HICH THE LIMITED WARRANTY IS (MITATIONS ON HOW LONG AN IM OVE MAY NOT APPLY TO YOU IN THIS WARRANTY ARE EXCLUSIV D, OR CHANGED BY ANY DISTRIB SOEVER. THIS WARRANTY SHALL BE PERFC S. ALL REPLACEMENT PARTS, WHE JME AS THEIR WARRANTY PERIOD HIS WARRANTY. NOT BE RESPONSIBLE FOR: In the installation and servicing instruct ining, filter cleaning and/or replacement resequence of faulty installation, misapplic ized alteration or improper operation.	RMI THI ON ons ons cati
NE-YEAR WARRANTY) s 'COMPANY') product orkmanship under norma te of original installation manufactured part, at th ill be provided without c urmed to our distributor sumes the unused portion HIS WARRANTY DOES agnosing, repairing, rem efective parts or replacen separate warranty provide XTENDED 4-YEAR WAI rough fifth years after arrants the compressor se and maintenance. A ble option, will be provided (ARRANTY. XTENDED 9-YEAR VAI NLY—During the second OMPANY further warrant orkmanship under norm	Outdoor Co (L —This CARRIER CORPO is warranted to be free al use and maintenance f n whether or not actual us he COMPANY'S sole optic charge for the part itself; through a qualified servici on of the warranty. NOT INCLUDE LABOR noving, installing, shipping ment parts or complete un ded by the installer. RRANTY ON COMPRES the date of original inst new or remanufactured i ed under the same condit WARRANTY ON GAS of through tenth years after ts the gas-fired heat exchal al use and maintenance. NY'S sole option, will be pr	Oling, Heating-(Jnits Smaller Than 185,0 Limited PRATION (herein after referred to a from defects in material and or a period of one year from the se begins on that date. A new or on, to replace any defective part is ing dealer. The replacement part PROVIDED the defective part is ing dealer. The replacement part OR OTHER COSTS incurred for g, servicing or handling of either it. Such costs may be covered by SOR ONLY—During the second tallation, the COMPANY further al or workmanship under normal compressor, at the COMPANY	Cooling, or Heating 00-Btuh Cooling Capacity) Marranty Implied warranties of Merci Duration to the PERIOD FOR W SOME STATES DO NOT ALLOW LI WARRANTY LAST, SO THE AB EXPRESSED WARRANTIES MADE MAY NOT BE ALTERED, ENLARGE DEALER, OR OTHER PERSON WHAT ALL WORK UNDER THE TERMS OF DURING NORMAL WORKING HOUR NEW OR REMANUFACTURED, ASSI THE REMAINING TIME PERIOD OF T THE COMPANY WILL I 1. Normal maintenance as outlined in owner's manual including coil clea lubrication. 2. Damage or repairs required as a cor abuse, improper servicing, unauthor 3. Failure to start due to voltage com other damages due to the inadequar 4. Damage as a result of floods, v environments or other conditions bey 5. Parts not supplied or designated b their use.	C Product ALL IMPLIED WARRANTIES (INCLL HANTABILITY) ARE HEREBY LIMIT HICH THE LIMITED WARRANTY IS (MITATIONS ON HOW LONG AN IM OVE MAY NOT APPLY TO YOU IN THIS WARRANTY ARE EXCLUSIV D, OR CHANGED BY ANY DISTRIB SOEVER. THIS WARRANTY SHALL BE PERFC S. ALL REPLACEMENT PARTS, WHE JME AS THEIR WARRANTY PERIOD HIS WARRANTY. NOT BE RESPONSIBLE FOR: In the installation and servicing instruct ning, filter cleaning and/or replacement resequence of faulty installation, misapplicated alteration or improper operation. ditions, blown fuses, open circuit break by or interruption of electrical service. winds, fires, lightning, accidents, co	ons nt a cati

MODEL 48GX WARRANTY

CARRIER CORPORATION		Carrier
IF YOUR UNIT DOES NOT WORK.	FOLLOW THESE STEPS IN ORDER:	
FIRST: Contact the installer. You n Homeowner's Packet. If hi yours is a new residence.	nay find his name on the product or in your s name is not known, call your builder if IER distributor. (See telephone yellow pages ment	.)
Model No	Unit Serial No	
Date of Installation Name of Owner	Installed by Address of Installation	
Outdoor Cooling, Heating-((Units Smaller Than 185,0 Limited	Cooling, or Heating Produ 00-Btuh Cooling Capacity) Warranty	ıct
"COMPANY") product is warranted to be free from defects in material and rkmanship under normal use and maintenance for a period of one year from the te of original installation whether or not actual use begins on that date. A new or nanufactured part, at the COMPANY'S sole option, to replace any defective part be provided without charge for the part itself; PROVIDED the defective part is urned to our distributor through a qualified servicing dealer. The replacement part	LIMITATIONS OF WARRANTIES—ALL IMPLIED ' IMPLIED WARRANTIES OF MERCHANTABILITY) DURATION TO THE PERIOD FOR WHICH THE LIM SOME STATES DO NOT ALLOW LIMITATIONS ON WARRANTY LASTS, SO THE ABOVE MAY NO EXPRESSED WARRANTIES MADE IN THIS WARR, MAY NOT BE ALTERED, ENLARGED, OR CHANG DEALER, OR OTHER PERSON WHATSOEVER.	WARRANTIES (INCLUDII ARE HEREBY LIMITED ITED WARANTY IS GIVI I HOW LONG AN IMPLII DT APPLY TO YOU. ANTY ARE EXCLUSIVE A ED BY ANY DISTRIBUTC
IE-YEAR WARRANTY—This CARRIER CORPORATION (herein after referred to 'COMPANY') product is warranted to be free from defects in material and rkmanship under normal use and maintenance for a period of one year from the e of original installation whether or not actual use begins on that date. A new or nanufactured part, at the COMPANY'S sole option, to replace any defective part be provided without charge for the part itself; PROVIDED the defective part is urned to our distributor through a qualified servicing dealer. The replacement part sumes the unused portion of the warranty. IS WARRANTY DOES NOT INCLUDE LABOR OR OTHER COSTS incurred for grossing, repairing, removing, installing, shipping, servicing or handling either ective parts or replacement parts or complete unit. Such costs may be covered by	LIMITATIONS OF WARRANTIES—ALL IMPLIED ' IMPLIED WARRANTIES OF MERCHANTABILITY) DURATION TO THE PERIOD FOR WHICH THE LIM SOME STATES DO NOT ALLOW LIMITATIONS ON WARRANTY LASTS, SO THE ABOVE MAY NO EXPRESSED WARRANTIES MADE IN THIS WARR. MAY NOT BE ALTERED, ENLARGED, OR CHANG DEALER, OR OTHER PERSON WHATSOEVER. ALL WORK UNDER THE TERMS OF THIS WARRAN DURING NORMAL WORKING HOURS. ALL REPLAC NEW OR REMANUFACTURED, ASSUME AS THEIR THE REMAINING TIME PERIOD OF THIS WARRANT	WARRANTIES (INCLUDII) ARE HEREBY LIMITED ITED WARRANTY IS GIVE N HOW LONG AN IMPLI TO YOU. TI ANTY ARE EXCLUSIVE A ED BY ANY DISTRIBUTC ITY SHALL BE PERFORM CEMENT PARTS, WHETH WARRANTY PERIOD ON Y.
IE-YEAR WARRANTY—This CARRIER CORPORATION (herein after referred to 'COMPANY') product is warranted to be free from defects in material and rkmanship under normal use and maintenance for a period of one year from the te of original installation whether or not actual use begins on that date. A new or nanufactured part, at the COMPANY'S sole option, to replace any defective part ib e provided without charge for the part itself; PROVIDED the defective part is umed to our distributor through a qualified servicing dealer. The replacement part sumes the unused portion of the warranty. IS WARRANTY DOES NOT INCLUDE LABOR OR OTHER COSTS incurred for gnosing, repairing, removing, installing, shipping, servicing or handling of either fective parts or replacement parts or complete unit. Such costs may be covered by eparate warranty provided by the installer. TENDED 9-YEAR WARRANTY ON COMPRESSOR ONLY—During the second ough tenth years after the date of original installation, the COMPANY further	LIMITATIONS OF WARRANTIES—ALL IMPLIED ' IMPLIED WARRANTIES OF MERCHANTABILITY) DURATION TO THE PERIOD FOR WHICH THE LIM SOME STATES DO NOT ALLOW LIMITATIONS OF WARRANTY LASTS, SO THE ABOVE MAY NO EXPRESSED WARRANTIES MADE IN THIS WARR. MAY NOT BE ALTERED, ENLARGED, OR CHANG DEALER, OR OTHER PERSON WHATSOCVER. ALL WORK UNDER THE TERMS OF THIS WARRAN DURING NORMAL WORKING HOURS. ALL REPLAC NEW OR REMANUFACTURED, ASSUME AS THEIR THE REMAINING TIME PERIOD OF THIS WARRANT THE COMPANY WILL NOT BE RESPO 1. Normal maintenance as outlined in the installation owner's manual including coil cleaning, filter clea lubrication.	WARRANTIES (INCLUDII ARE HEREBY LIMITED ITED WARRANTY IS GIVE N HOW LONG AN IMPLII OT APPLY TO YOU. TI ANTY ARE EXCLUSIVE A ED BY ANY DISTRIBUTO ITY SHALL BE PERFORM CEMENT PARTS, WHETH WARRANTY PERIOD ON Y. DNSIBLE FOR: 0 and servicing instructions ning and/or replacement a
IE-YEAR WARRANTY—This CARRIER CORPORATION (herein after referred to 'COMPANY') product is warranted to be free from defects in material and rkmanship under normal use and maintenance for a period of one year from the te of original installation whether or not actual use begins on that date. A new or nanufactured part, at the COMPANY'S sole option, to replace any defective part be provided without charge for the part itself; PROVIDED the defective part is urned to our distributor through a qualified servicing dealer. The replacement parts sumes the unused portion of the warranty. IS WARRANTY DOES NOT INCLUDE LABOR OR OTHER COSTS incurred for gnosing, repairing, removing, installing, shipping, servicing or handling of either iective parts or replacement parts or complete unit. Such costs may be covered by eparate warranty provided by the installer. TENDED 9-YEAR WARRANTY ON COMPRESSOR ONLY—During the second ough tenth years after the date of original installation, the COMPANY further rants the compressor against defects in material or workmanship under normal a maintenance. A new or remanufactured compressor, at the COMPANY'S e option, will be provided under the same conditions as stated in the ONE-YEAR ARRANTY.	LIMITATIONS OF WARRANTIES—ALL IMPLIED ' IMPLIED WARRANTIES OF MERCHANTABILITY) DURATION TO THE PERIOD FOR WHICH THE LIM SOME STATES DO NOT ALLOW LIMITATIONS ON WARRANTY LASTS, SO THE ABOVE MAY NO EXPRESSED WARRANTIES MADE IN THIS WARR. MAY NOT BE ALTERED, ENLARGED, OR CHANG DEALER, OR OTHER PERSON WHATSOEVER. ALL WORK UNDER THE TERMS OF THIS WARRAN DURING NORMAL WORKING HOURS. ALL REPLAY NEW OR REMANUFACTURED, ASSUME AS THEIR THE REMAINING TIME PERIOD OF THIS WARRANT THE COMPANY WILL NOT BE RESPO 1. Normal maintenance as outlined in the installation owner's manual including coil cleaning, filter clea lubrication. 2. Damage or repairs required as a consequence of far abuse, improper servicing, unauthorized alteration or 3. Failure to start due to voltage conditions, blown ft other damages due to the inadequacy or interruption	WARRANTIES (INCLUDIN ARE HEREBY LIMITED ITED WARRANTY IS GIVE N HOW LONG AN IMPLI TO YOU. TI ANTY ARE EXCLUSIVE A ED BY ANY DISTRIBUTO ITY SHALL BE PERFORM CEMENT PARTS, WHETH WARRANTY PERIOD ON Y. INSIBLE FOR: and servicing instructions ning and/or replacement a ulty installation, misapplicati rimproper operation. uses, open circuit breakers of electrical service.
IE-YEAR WARRANTY—This CARRIER CORPORATION (herein after referred to 'COMPANY') product is warranted to be free from defects in material and rkmanship under normal use and maintenance for a period of one year from the te of original installation whether or not actual use begins on that date. A new or nanufactured part, at the COMPANY'S sole option, to replace any defective part I be provided without charge for the part itself; PROVIDED the defective part is urned to our distributor through a qualified servicing dealer. The replaceent parts sumes the unused portion of the warranty. IIS WARRANTY DOES NOT INCLUDE LABOR OR OTHER COSTS incurred for ignosing, repairing, removing, installing, shipping, servicing or handling of either fective parts or replacement parts or complete unit. Such costs may be covered by teparate warranty provided by the installer. TENDED 9-YEAR WARRANTY ON COMPRESSOR ONLY—During the second ough tenth years after the date of original installation, the COMPANY further reants the compressor against defects in material or workmanship under normal te option, will be provided under the same conditions as stated in the ONE-YEAR ARRANTY. CTENDED 9-YEAR WARRANTY ON GAS-FIRED HEAT EXCHANGER ALY—During the second through tenth years after the date of original installation, the COMPANY'S te option, will be provided under the same conditions as stated in the ONE-YEAR ARRANTY. CTENDED 9-YEAR WARRANTY ON GAS-FIRED HEAT EXCHANGER ALY—During the second through tenth years after the date of original installation, the MPANY further warrants the gas-fired heat exchanger against defects in material or rkmanship under normal use and maintenance. A new or remanufactured heat changer, at the COMPANY'S sole option, will be provided under the same conditions	LIMITATIONS OF WARRANTIES—ALL IMPLIED ' IMPLIED WARRANTIES OF MERCHANTABILITY) DURATION TO THE PERIOD FOR WHICH THE LIM SOME STATES DO NOT ALLOW LIMITATIONS OF WARRANTY LASTS, SO THE ABOVE MAY NO EXPRESSED WARRANTIES MADE IN THIS WARRAN MAY NOT BE ALTERED, ENLARGED, OR CHANG DEALER, OR OTHER PERSON WHATSOEVER. ALL WORK UNDER THE TERMS OF THIS WARRAN DURING NORMAL WORKING HOURS. ALL REPLAY NEW OR REMANUFACTURED, ASSUME AS THEIR THE REMAINING TIME PERIOD OF THIS WARRANT THE COMPANY WILL NOT BE RESPO 1. Normal maintenance as outlined in the installation owner's manual including coil cleaning, filter clea lubrication. 2. Damage or repairs required as a consequence of far abuse, improper servicing, unauthorized alteration on 3. Failure to start due to voltage conditions, blown fi other damages due to the inadequacy or interruption 4. Damage as a result of floods, winds, fires, lig environments or other conditions beyond the control 5. Parts not supplied or designated by the COMPAN their use. 6. COMPANY products installed outside the continent	WARRANTIES (INCLUDIN ARE HEREBY LIMITED ITED WARRANTY IS GIVE ITED WARRANTY IS GIVE IT APPLY TO YOU. TI ANTY ARE EXCLUSIVE A ED BY ANY DISTRIBUTC ITY SHALL BE PERFORM CEMENT PARTS, WHETH WARRANTY PERIOD ON Y. DNSIBLE FOR: and servicing instructions ning and/or replacement a ulty installation, misapplication r improper operation. Uses, open circuit breakers of electrical service. ghtning, accidents, corros of the COMPANY. Y, or damages resulting from
 UE-YEAR WARRANTY—This CARRIER CORPORATION (herein after referred to 'COMPANY') product is warranted to be free from defects in material and rkmanship under normal use and maintenance for a period of one year from the te of original installation whether or not actual use begins on that date. A new or nanufactured part, at the COMPANYS sole option, to replace any defective part I be provided without charge for the part itself; PROVIDED the defective part is urned to our distributor through a qualified servicing dealer. The replacement parts sumes the unused portion of the warranty. IIS WARRANTY DOES NOT INCLUDE LABOR OR OTHER COSTS incurred for ignosing, repairing, removing, installing, shipping, servicing or handling of either fective parts or replacement parts or complete unit. Such costs may be covered by separate warranty provided by the installer. CTENDED 9-YEAR WARRANTY ON COMPRESSOR ONLY—During the second ough tenth years after the date of original installation, the COMPANY further remarks the compressor against defects in material or workmanship under normal e and maintenance. A new or remanufactured compressor, at the COMPANY'S le option, will be provided under the same conditions as stated in the ONE-YEAR ARRANTY. CTENDED 9-YEAR WARRANTY ON GAS-FIRED HEAT EXCHANGER NLY—During the second through tenth years after the date of original installation, the OMPANY'S PARANTY. CTENDED 9-YEAR WARRANTY ON GAS-FIRED HEAT EXCHANGER NLY—During the second through tenth years after the bate of original installation, the OMPANY further warrants the gas-fired heat exchanger against defects in material or rkmanship under normal use and maintenance. A new or remanufactured heat changer, at the COMPANY'S sole option, will be provided under the same conditions stated in the ONE-YEAR WARRANTIES DO NOT INCLUDE LABOR OR OTHER COSTS surred for diagnosing, repairing, removing, installing, shipping, servicing or handling either defective parts or replacement parts.<!--</td--><td> LIMITATIONS OF WARRANTIES—ALL IMPLIED ' IMPLIED WARRANTIES OF MERCHANTABILITY) DURATION TO THE PERIOD FOR WHICH THE LIM SOME STATES DO NOT ALLOW LIMITATIONS OF WARRANTY LASTS, SO THE ABOVE MAY NO EXPRESSED WARRANTIES MADE IN THIS WARRAN MAY NOT BE ALTERED, ENLARGED, OR CHANG DEALER, OR OTHER PERSON WHATSOEVER. ALL WORK UNDER THE TERMS OF THIS WARRAN DURING NORMAL WORKING HOURS. ALL REPLAY NEW OR REMANUFACTURED, ASSUME AS THEIR THE REMAINING TIME PERIOD OF THIS WARRANT THE COMPANY WILL NOT BE RESPC Normal maintenance as outlined in the installation owner's manual including coil cleaning, filter clea lubrication. Damage or repairs required as a consequence of fat abuse, improper servicing, unauthorized alteration of 3. Failure to start due to voltage conditions, blown ft other damages due to the inadequacy or interruption Damage as a result of floods, winds, fires, lig environments or other conditions beyond the control Parts not supplied or designated by the COMPAN their use. COMPANY products installed outside the continent Canada. Electricity or fuel costs or increases in electricity or whatsoever including additional or unusual use of su 8. ANY SPECIAL INDIRECT OR CONSEQUENTIAL CIAL DAMAGE OF ANY NATURE WHATSOEVER. </td><td>WARRANTIES (INCLUDIN ARE HEREBY LIMITED ITED WARRANTY IS GIVE N HOW LONG AN IMPLI TO VOU. TI ANTY TO YOU. TI ANTY ARE EXCLUSIVE A ED BY ANY DISTRIBUTO IT SHALL BE PERFORM CEMENT PARTS, WHETH WARRANTY PERIOD ON Y. INSIBLE FOR: and servicing instructions ning and/or replacement a ulty installation, misapplicati i improper operation. uses, open circuit breakers of electrical service. htning, accidents, corros of the COMPANY. Y, or damages resulting fr al U.S.A., Alaska, Hawaii a pplemental electric heat. . PROPERTY OR COMME Some states do not allow</td>	 LIMITATIONS OF WARRANTIES—ALL IMPLIED ' IMPLIED WARRANTIES OF MERCHANTABILITY) DURATION TO THE PERIOD FOR WHICH THE LIM SOME STATES DO NOT ALLOW LIMITATIONS OF WARRANTY LASTS, SO THE ABOVE MAY NO EXPRESSED WARRANTIES MADE IN THIS WARRAN MAY NOT BE ALTERED, ENLARGED, OR CHANG DEALER, OR OTHER PERSON WHATSOEVER. ALL WORK UNDER THE TERMS OF THIS WARRAN DURING NORMAL WORKING HOURS. ALL REPLAY NEW OR REMANUFACTURED, ASSUME AS THEIR THE REMAINING TIME PERIOD OF THIS WARRANT THE COMPANY WILL NOT BE RESPC Normal maintenance as outlined in the installation owner's manual including coil cleaning, filter clea lubrication. Damage or repairs required as a consequence of fat abuse, improper servicing, unauthorized alteration of 3. Failure to start due to voltage conditions, blown ft other damages due to the inadequacy or interruption Damage as a result of floods, winds, fires, lig environments or other conditions beyond the control Parts not supplied or designated by the COMPAN their use. COMPANY products installed outside the continent Canada. Electricity or fuel costs or increases in electricity or whatsoever including additional or unusual use of su 8. ANY SPECIAL INDIRECT OR CONSEQUENTIAL CIAL DAMAGE OF ANY NATURE WHATSOEVER. 	WARRANTIES (INCLUDIN ARE HEREBY LIMITED ITED WARRANTY IS GIVE N HOW LONG AN IMPLI TO VOU. TI ANTY TO YOU. TI ANTY ARE EXCLUSIVE A ED BY ANY DISTRIBUTO IT SHALL BE PERFORM CEMENT PARTS, WHETH WARRANTY PERIOD ON Y. INSIBLE FOR: and servicing instructions ning and/or replacement a ulty installation, misapplicati i improper operation. uses, open circuit breakers of electrical service. htning, accidents, corros of the COMPANY. Y, or damages resulting fr al U.S.A., Alaska, Hawaii a pplemental electric heat. . PROPERTY OR COMME Some states do not allow
Outdoor Cooling, Heating-((Units Smaller Than 185, C Limited VEYEAR WARRANTY—This CARRIER CORPORATION (herein after referred to 'COMPANY') product is warranted to be free from defects in material and ramaship under normal use and maintenance for a period of one year from the te of original installation whether or not actual use begins on that date. A new or manufactured part, at the COMPANY'S sole option, to replace any defective part is unded without charge for the part itself: PROVIDED the defective part is unded without charge for the part itself: PROVIDED the defective part sumes the unused portion of the warranty. Its WARRANTY DOES NOT INCLUDE LABOR OR OTHER COSTS incurred for regnosing, repairing, removing, installing, shipping, servicing or handling of either fective parts or replacement parts or complete unit. Such costs may be covered by separate warranty provided by the installer. CTENDED 9-YEAR WARRANTY ON COMPRESSOR ONLY —During the second tough tenth years after the date of original installation, the COMPANY further transt the compressor against defects in material or workmanship under normal e and maintenance. A new or remanufactured compressor, at the COMPANY S le option, will be provided under the same conditions as stated in the ONE-YEAR ARRANTY. CTENDED 9-YEAR WARRANTY ON GAS-FIRED HEAT EXCHANGER NLY—During the second through tenth years after the date of original installation, the OMPANY further warrants the gas-fired heat exchanger against defects in material or tranship under normal use and maintenance. A new or remanufactured heat changer, at the COMPANY'S sole option, will be provided under the same conditions stated in the ONE-YEAR WARRANTY. ESE EXTENDED WARRANTIES DO NOT INCLUDE LABOR OR OTHER COSTS	 LIMTATIONS OF WARRANTIES – ALL IMPLIED ' IMPLIED WARRANTIES OF MERCHANTABILITY) DURATION TO THE PERIOD FOR WHICH THE LIM SOME STATES DO NOT ALLOW LIMITATIONS OF WARRANTY LASTS, SO THE ABOVE MAY NO EXPRESSED WARRANTIES MADE IN THIS WARRAN MAY NOT BE ALTEED, ENLARGED, OR CHANG DEALER, OR OTHER PERSON WHATSOEVER. ALL WORK UNDER THE TERMS OF THIS WARRAN DURING NORMAL WORKING HOURS. ALL REPLAY NEW OR REMANUFACTURED, ASSUME AS THEIR THE REMAINING TIME PERIOD OF THIS WARRANT THE COMPANY WILL NOT BE RESPC Normal maintenance as outlined in the installation owner's manual including coil cleaning, filter clea lubrication. Damage or repairs required as a consequence of fat abuse, improper servicing, unauthorized alteration of 3. Failure to start due to voltage conditions, blown ft other damages due to the inadequacy or interruption Damage as a result of floods, winds, fires, lig environments or other conditions beyond the control Parts not supplied or designated by the COMPAN their use. COMPANY products installed outside the continent Canada. Electricity or fuel costs or increases in electricity or whatsoever including additional or unusual use of su ANY SPECIAL INDIRECT OR CONSEQUENTIAL 	WARRANTIES (INCLUDIN ARE HEREBY LIMITED ITED WARRANTY IS GIVE N HOW LONG AN IMPLI TO VOU. TI ANTY TO YOU. TI ANTY ARE EXCLUSIVE A ED BY ANY DISTRIBUTO IT SHALL BE PERFORM CEMENT PARTS, WHETH WARRANTY PERIOD ON Y. INSIBLE FOR: and servicing instructions ning and/or replacement a ulty installation, misapplicati i improper operation. uses, open circuit breakers of electrical service. htning, accidents, corros of the COMPANY. Y, or damages resulting fr al U.S.A., Alaska, Hawaii a pplemental electric heat. . PROPERTY OR COMME Some states do not allow

Copyright 1999 Carrier Corporation

Manufacturer reserves the right to discontinue, or change at any time, specifications or designs without notice and without incurring obligations.Book |1 |4PC 111Catalog No. 534-742Printed in U.S.A.Form 48GS,GX-1SOPg 123-99Replaces: 48GS-1SOTab1a6aDownload from Www.Somanuals.com. All Manuals Search And Download.Download.

Free Manuals Download Website <u>http://myh66.com</u> <u>http://usermanuals.us</u> <u>http://www.somanuals.com</u> <u>http://www.4manuals.cc</u> <u>http://www.4manuals.cc</u> <u>http://www.4manuals.cc</u> <u>http://www.4manuals.com</u> <u>http://www.404manual.com</u> <u>http://www.luxmanual.com</u> <u>http://aubethermostatmanual.com</u> Golf course search by state

http://golfingnear.com Email search by domain

http://emailbydomain.com Auto manuals search

http://auto.somanuals.com TV manuals search

http://tv.somanuals.com