ChannelPlus Video Camera

The H721 video cameras are solid state cameras designed to fit standard single gang



J-boxes. The H721 must be used with one of its companion channel injectors (H511HHR or H511BID). When used with an H511, video received from the H721 is used to create a new channel to add to existing television channels. The H721 is connected to the H511 by a single run of CAT-5 wire and does not need to be separately powered. The camera mount is weather-resistant and comes with a standard single-gang gasket. The brass cover-plate may be painted to match a house color.

Two models are available:

Model H721

Black & White, 0.3 lux, 3.6 mm lens

Model H721C

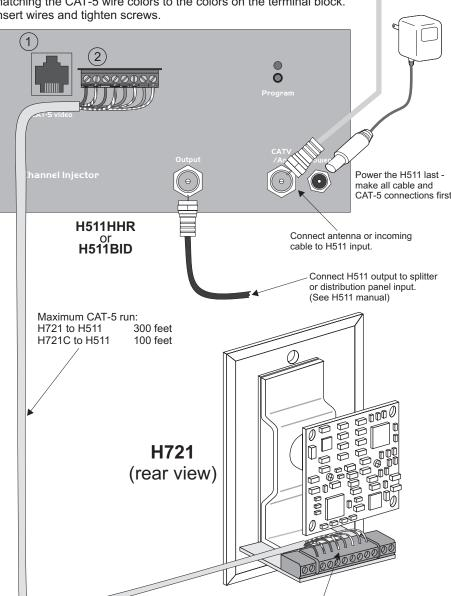
Color, 6 lux, 3.6 mm lens

Note: The H721 is not a standalone video camera Use only with an H511 channel injector.

Typical Installation

Connect the H721 camera using only one method:

- 1) Terminate cable with a CAT-5 jack and connect to the H511 using supplied RJ45 jumper. (Also see example H628 manual).
- 2 Wire camera or wall plate directly to the 8 position terminal block matching the CAT-5 wire colors to the colors on the terminal block. Insert wires and tighten screws.



Insert wire into terminal block and tighten screws. Use the color bar to match wire colors. The color bar has two rows, one for CAT-5 and one for quad wire:

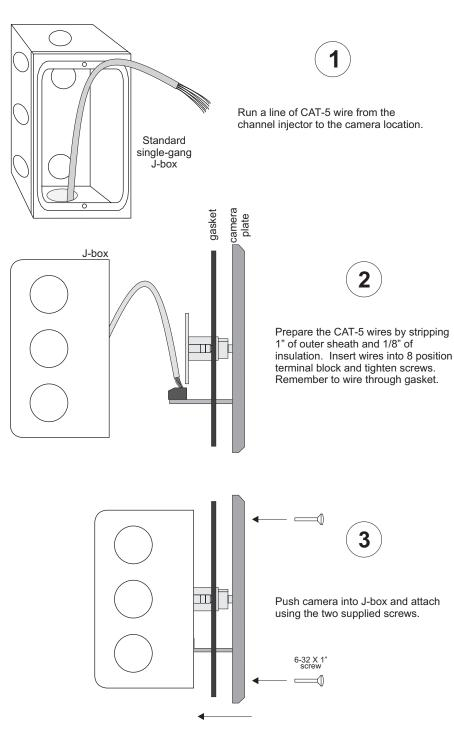
- For CAT-5 wire, remove the default resistor and use all 8 wires
- For quad wire*, leave default resistor in place and match four color wire.

Specifications: typical @ 25°C ± 5°C

Model	H721	H721C
Image format	EIA (Black & White)	NTSC (Color)
Resolution, horizontal	525 lines	525 lines
Resolution	350 lines	350 lines
Minimum illumination	0.3 lux	6 lux
Signal to Noise ratio	>45 dB	>45 dB
AGC	Yes	Yes
Lens	3.6mm F2.0	3.6mm F2.0
Lens viewing angle	78°	78°
White balance	automatic	automatic
Electronic shutter speed	1/60 to 1/50000 second	1/60 to 1/50000 second
Maximum distance to H511	300 feet	100 feet

Installing the Camera

The H721 is designed to be mounted in a single-gang J-box using the supplied gasket.



Locating the Camera

The camera 'looks' straight out from the cover-plate. For a front door application, place the camera lens 66 inches off the ground, adjacent to the door.

Painting the Cover-Plate

The brass cover-plate may be painted to match the house color. First, remove the camera from the plate. Lightly sand the plate using 300-400 grit wet/dry paper. Use a good quality metal primer that is rated for exterior use. Before applying the primer, follow the manufacturers instructions for cleaning the plate. Standard house paints may now be used.

DECLARATION OF CONFORMITY

THIS DEVICE COMPLIES WITH PART 15 OF THE FCC RULES. OPERATION IS SUBJECT TO THE FOLLOWING TWO CONDITIONS: (1) THIS DEVICE MAY NOT CAUSE HARMFUL THIS DEVICE MUST ACCEPT ANY INTERFERENCE AND (2 RECEIVED, INCLUDING INTERFERENCE THAT MAY CAUSE UNDESIRED OPERATION.

Installation requirements:

FCC classifies this product under part 15 of its rules as a "television interface device". Systems designed using television interface devices have the following legal requirements:

- 1) The modulated channel signal strength may not exceed 15.56dBmV at any television.
- Federal Regulation 47CFR15.115(b)(1)(i). 2) If an antenna is used in the system, the modulated channel signal strength may not exceed

-51dBmV at the antenna input port. Federal Regulation 47CFR15.115(c)(4).

For the Installer:

Any system you design must comply with these regulations. As the installer, you are responsible. The H721 or H721C (when used with an H511) has the necessary characteristics to comply with the above requirements as designed without additional accessories. The H511HHR is suitable for use with an antenna or with CATV systems. The H511BID is suitable for use with CATV systems only.

^{*}The H721/H721C was designed to work with CAT-5 wiring. Although the system will function with quad wire, CAT-5 delivers the highest quality picture. CAT-5 allows the use of an automatic line length sensor and picture compensator. Quad wire does not take advantage of this enhancement.

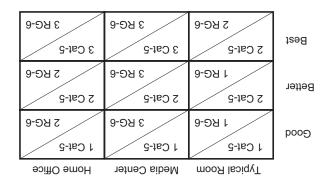
Typical room - Phone, TV, ethernet, satellite receiver, AV modulators, hi-speed data Media center - Phone, TV, ethernet, satellite receiver, cable modem, hi-speed data Home office - Phone, TV, ethernet, satellite receiver, cable modem, hi-speed data

Media center - phone, TV, ethernet, satellite receiver, AV modulators
Home office - phone, TV, ethernet, cable modem
Best ...

Typical room - phone, TV, ethernet

Media center - phone, satellite receiver, AV modulators Home office - phone, TV, cable modem Better ...

Good ... Typical room - phone, TV Media center - phone, satel



We recommend the following pre-wire schemes . Run these wires from the service center to the rooms indicated.

VCR or a satellite receiver.)

We recommend the following pre-wire schemes. Run these wires from

directly to the service center location. (This is known as home run wiring.) Two types of wire are used for communication and entertainment: Cat-5, 4-UTP (4 Unshielded Twisted Pairs) wire handles data or 1 to 4 telephone lines. RG-6 coax handles television (antenna or cable), satellite dish, cable modem, or AV modulator signals. (An AV modulator signals. (An AV modulator creates new TV channels for front door camera, DVD player, a modulator creates new TV channels for front door camera, DVD player, a

The cables in an OpenHouse run from the various rooms of the house directly to the service center location. (This is known as 'home run'

Wiring a house for OpenHouse





www.channelplus.com

Warranty

Multiplex Technology, Inc. warrants this product to be free from defects in materials and workmanship for a period of one year from the date of purchase or MTI will repair, or at its option, replace the defective product. To obtain warranty service, call MTI for a return material authorization (RMA) number and return the product prepaid

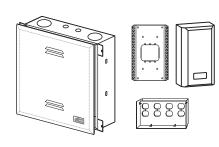
Attention: Customer Service. Please put the RMA number on the outside of the carton.

Any implied warranty arising from the sale of the product including implied warranties of merchantability and fitness for purpose are limited to the warranty stated above. MTI shall not be responsible for losses or damages or expenses, whether direct, consequential or incidental arising from the use of or the inability to use this product. Some states do not allow limitations on how long the implied warranty lasts or the exclusion or limitation or incidental or consequential damages, so the above limitations and exclusions may not apply to you. This warranty gives you specific legal rights, and you may have other rights which may vary from state to state.



Compatible

ChannelPlus Enclosures, Modules, Accessories & Wall Plates




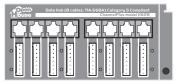
Service center enclosures

A full line of OpenHouse compatible enclosures, from simple, inexpensive mounting plates to high capacity in-wall cabinets. AC outlets can be mounted inside the cabinets using a UL listed accessory.

Starter systems

RF splitters and telephone punch downs. When it is time to upgrade, just snap this module out and replace with one of more of the more sophisticated units.



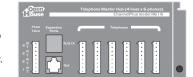


Data hubs

Termination blocks for the CAT-5 cables, Ethernet hubs. Bring the Internet to any room in the home. Or create a home data network.

Telephone hubs

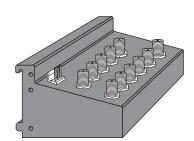
Connections for 1-4 phone lines to every room. Starter hub adds RJ-31X jack for security system dialer.





Wall plates

Wall plate systems for all rooms. The typical room gets TV and telephone. The Home office wall plate adds data ports. The media center wall plate adds satellite feeds.

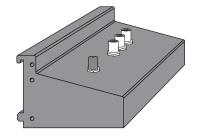


Coax panels

Distribute antenna or cable TV to every room of the house. Some models include bi-directional amplifiers for interactive cable systems. Some models include modulator inputs and IR engines.



Create a new TV channel for a front door camera. Some models feature Cat-5 input connections.





AV modulators (for media center)

or a satellite receiver. These modulators sit in the media center. Some offer true MTS stereo.



Control video devices from any room.



New ChannelPlus products are added all the time. Visit our website to learn more: www.channelplus.com

Free Manuals Download Website

http://myh66.com

http://usermanuals.us

http://www.somanuals.com

http://www.4manuals.cc

http://www.manual-lib.com

http://www.404manual.com

http://www.luxmanual.com

http://aubethermostatmanual.com

Golf course search by state

http://golfingnear.com

Email search by domain

http://emailbydomain.com

Auto manuals search

http://auto.somanuals.com

TV manuals search

http://tv.somanuals.com