CHANNEL VISION

*Specifications: Image Sensor: **Picture Elements: Resolution:** S/N Ratio: Min Illumination: Electronic Shutter: Iris Control: White Balance: Gamma Characteristic: Lens Focal Length: Sync. System: **Power Requirements:** Power Consumption: Video Output: Dimensions: **Operating Temp:**

1/3" SONY Super HAD CCD NTSC: 768x494 550 lines More than 48 dB 0.2 LUX @ F2.0 1/60s - 1/100,000s Automatic Automatic 0.45 5.5mm Internal 12VDC 65mA 1 Vp-p @ 75 ohms 1.18" x 1.18" x 0.55" (30 x 30 x 18mm), camera only -10°C to 50°C (14°F to 122°F) *Specifications subject to change without notice.

1 Year Limited Warranty

Channel Vision Technology will repair or replace any defect in material or workmanship which occurs during normal use of this product with new or rebuilt parts, free of charge in the USA, for one year from the date of original purchase. This is a no hassle warranty with no mail in warranty card needed. This warranty does not cover damages in shipment, failures caused by other products not supplied by Channel Vision Technology, or failures due to accident, misuse, abuse, or alteration of the equipment. This warranty is extended only to the original purchaser, and a purchase receipt, invoice, or other proof of original purchase date will be required before warranty repairs are provided.

Mail in service can be obtained during the warranty period by calling (800) 840-0288 toll free. A Return Authorization number must be obtained in advance and can be marked on the outside of the shipping carton.

This warranty gives you specific legal rights and you may have other rights (which vary from state to state). If a problem with this product develops during or after the warranty period, please contact Channel Vision Technology, your dealer or any factory-authorized service center.

Channel Vision products are not intended for use in medical, lifesaving, life sustaining or critical environment applications. Channel Vision customers using or selling Channel Vision products for use in such applications do so at their own risk and agree to fully indemnify Channel Vision for any damages resulting from such improper use or sale.



Mini Pinhole Color Camera

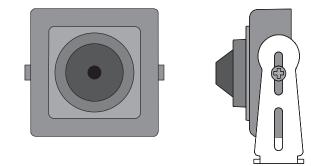
● CHANNEL VISION™ ©2010 CHANNEL VISION TECHNOLOGY

INSTRUCTI

Channel Vision™



500-264 rev B

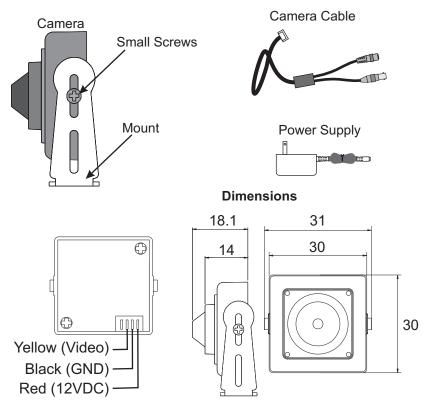


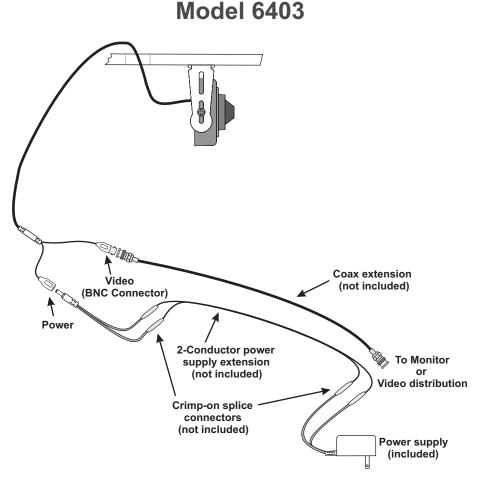
The **6403** is a high-resolution mini pinhole camera. Its extremely small size and cone-shaped lens make it ideal for hidden and inconspicuous CCTV installations. Typical applications include door stations, small flush-mount camera assemblies, and hidden camera installations.

Features:

- High quality 1/3" SONY Super HAD CCD sensor
- 550 TV lines of resolution
- 5.5mm lens for tight viewing angles
- Easy to install







Installation:

- Attach the camera mount to a flat surface using the mounting hole shown above.
- Drill a hole in the wall or ceiling for wiring (see diagram).
- If necessary, attach the camera's video output to a coax extension that is long enough to reach your monitor or video distribution equipment.
- If necessary, cut the connector off of the end of the power supply and splice in an extension using crimp-on connectors.

Free Manuals Download Website http://myh66.com http://www.somanuals.us http://www.somanuals.com http://www.4manuals.com http://www.404manual.com http://www.404manual.com http://www.luxmanual.com Golf course search by state

http://golfingnear.com Email search by domain http://emailbydomain.com Auto manuals search http://auto.somanuals.com TV manuals search

<u>http://tv.somanuals.com</u>