

Professional Power Amplifiers

MORE THAN 60 YEARS OF AMPLIFIERS EXPERIENCE

Mobile Audio | Concert Sound | Fixed Installation | Pro Entertainment



Contents



INTRODUCTION

Contents	02
One Brand Fits All	03
History	04-05
Milestones	06-07
Manufacturing	08-09
Bosch Production System	10-11



PRODUCTS

PowerH Series	12-17
Remote Control & IRIS-Net	18
RCM-26 Controller Modul	19-21
LX Series	22-27
CL Series	28-33
SL Series	34-37
DSA Series - Multi-Channel	38-41
RCM-810 Controller Modul	42-43
DSA Serie - Dual-Channel	44-45
PCL Series	46-49
DPA Series	50-53



TECHNICAL SPECIFICATIONS

Application	54
PowerH Series	55
Xa 4000	56
LX Series	57
CL Series	58-59
SL Series	60-61
DSA Series	62-65
PCL Series	66-67
DPA Series	68-71



ONE BRAND FITS ALL

In our multimedia world, professional audio systems are playing an ever more important role. For this, power amplifiers are needed the characteristics and properties of which are tailored precisely to the application in question.

The spectrum of these requirements—from live music to fixed installation—has an extremely wide bandwidth and extends from very high power output combined with minimum weight to remote supervision and network capability. DYNACORD's extensive power amplifier portfolio offers an ideal and cost-effective solution for every field of application.



German Engineering Excellence

FOR MORE THAN 60 YEARS, DYNACORD HAS BEEN ONE OF THE MOST INNOVATIVE AND SUCCESSFUL MANUFACTURERS OF PROFESSIONAL AUDIO EQUIPMENT.



In 1945 Werner Pinternagel, who was an engineer, founded a workshop for the repair of radio devices in the Lower Bavarian town of Pilsting. The development and manufacture of audio amplifiers, which he began at the same time, became a particular passion.

These pioneering experiences formed the foundation for over 60 years of expertise in professional power amplifier technologyexpertise upon which the brand DYNACORD is able to draw today. Early results included the KI cinema amplifier with its output of 25 watts. The devices of the company, which in the meantime had moved to Landau and by then boasted a staff of four employees, still bore the brand name 'Dynaphon'.

From 1948 onwards, mixing and portable amplifiers bearing the name DYNACORD were being sold to an ever expanding circle of customers. Within a few years, the rapidly growing company had become one of the leading enterprises in the still young audio technology industry. Already in 1954, the manual workshop have given way to industrial production as the product portfolio continued to expand. The high-caliber, pioneering

and often visionary products have been presented ever since at all important international trade fairs and marketed successfully throughout the world. To make it possible to satisfy the enormous demand, DYNACORD moved to Straubing in 1958. The workforce, which at that time numbered 80 employees, continued to expand rapidly. Several times, the production facility was renovated or expanded.

Finally, in 1986 a new plant was opened in which more than 500 employees now develop, produce and dispatch the company's products to all corners of the globe.

Milestones

THE CONSTANTLY EXPANDING PRODUCT RANGE YIELDED MANY PRO AUDIO MILESTONES.



- A high degree of innovation, uncompromising quality, exceptional user-friendliness and truely legendary reliability and value retention have for over 60 years defined the brand DYNACORD.
- the first generations of professional mixing amplifiers [Eminent, Gigant]
- the first tape-echo/reverb devices [Echochord]
- the first 'affordable' digital reverb device [DRS 78]
- the most advanced digital drums [ADDone, ADDtwo]
- the first professional digital reverb device based on 32-bit floating-point processing [DRP-20]
- the first processor power amplifiers with LPN filters [PCA series]
- one of the most successful power amplifiers in concert sound [L2400 / EV P3000]
- the first processor-controlled complete audio system [P3, P5]
- the first digital loudspeaker controller with graphic display of the acoustic system frequency response in the editing software [DSP 224/244 with CrossMax and EV Dx34/38 with RACE]
- the Planar Waveguide bass horns [F 18, Alpha B3 and many others]
- the world's most powerful disco system [Alpha]
- the world's most successful powered mixer [PowerMate]
- the first stackable compact line array system [Cobra]
- the first Class H grounded bridge high-performance power amplifiers [PowerH]
- the unique IRIS-Net network software [incl. remote supervision, remote control of power amplifiers and digital audio matrices]
- the first digital power amplifiers with VLD-variable load drive [DSA Multi-Channel]







Bosch Production System

QUALITY WITH SYSTEM

With the introduction of the Bosch Production System (BPS) at the Straubing works, the brand DYNACORD is further enhancing its already legendary reputation for the highest production quality and reliability.

Quality with system is assured by the BPS worldwide in all Bosch production centres, since absolutely identical indicators, equipment and processes are applied systematically throughout the enterprise. Decisions about which products to produce in which plant are primarily based on core areas of competence.

The same goes for the development. The first measures to guarantee quality are applied as early as the development phase of a product, where the 'thermal and mechanical stability', the 'secure functioning of the circuitry' and the demands of quality such as the acoustic performance and the product functions themselves are all ascertained in advance and rigorous tests conducted before any final decisions are taken about the design.

Decades of experience and the most modern quality management systems guarantee the extraordinary quality and legendary reliability of DYNACORD products.



Manufacturing

■ Since September 2006, DYNACORD has belonged to the BOSCH concern's Security Technology department.

The production facility in Straubing has been considerably expanded and the work reorganized along the lines of the Bosch Production System (BPS). Part of the new investment involved the construction and commissioning of what at 600 square metres is one of the world's



Manufacturing in Straubing, Germany



largest audio measurement halls. One of the particular strengths of the brand DYNACORD is the fact that over the many years of its history profound know-how, covering the entire signal chain from the mixer to the loudspeakers has been acquired.

This advantage, coupled with its traditionally close relationship with users, has yielded many unique solutions to once-vexing problems and helped DYNACORD to develop a reputation the world over as a manufacturer of top-flight audio equipment on the absolute cutting edge of development.

Additional capacity is available at the Bosch plant in Zhuhai, China, where the production also conforms to the BPS and quality controls are conducted using identical procedures and equipment.



Manufacturing in Zhuhai, China

"All the measured data and the stability under continuous output are—as expected—of the highest order"

POWERH 5000 test in 'Production Partner' 10/2007







PowerH Series

HI-END REMOTE CONTROLLABLE POWER AMPLIFIERS

The demands placed on modern power amplifiers are enormous: maximum output, minimum weight, the highest possible degree of efficiency, outstanding audio characteristics, absolute reliability, remote supervision and remote control as well as network capability.

To realize stable outputs of 2500 W / 4 Ω and 3500 W / 2 Ω per channel, power amplifiers must be capable of making available peak output voltages of 180 V to 200 V. This requirement limits the number of

topologies meriting consideration to two concepts only: Class D and DYNACORD's Linear Grounded Bridge Class H. Linear Push-Pull concepts with Class H topology are proven solutions for power levels up to 1500 W / 4 $\Omega.$

This is the approach adopted by many DYNACORD power amplifiers. The limitation of the Class H push-pull approach is the 250 V specification of typical audio power transistors and their second breakdown restrictions. Even exceeding the specified peak voltage or the

second breakdown limit for short periods leads directly to a failure of the power transistors and the power amplifier. The use of exotic 350V-specified transistors affords no reliable solution in view of their second breakdown behaviour, their performance and also their availability.

Higher power classes require different solutions! DYNACORD's linear Grounded Bridge designs (e.g. L2400 / P3000) have proved extremely reliable over many years as well as outstanding in terms



of audio performance. One of the key advantages of Grounded Bridge solutions is the considerable reduction in ,voltage stress' for the power transistors. This permits the design of high-powered power amplifiers with peak output voltages in excess even of 200 V.

A logical step in the direction of lowering power dissipation whilst at the same time increasing the output power was the development of a linear Grounded Bridge topology using Class H technology with a multi-stage switching ,floating' power supply. The use of an extremely stable switching power supply makes a decisive contribution to the very low weight of these power amplifiers: 7 kW packed into a device a mere 2 rack units in height and weighing less than 15 kg!

PowerH power amplifiers are ready for integration into IRIS-Net-based audio systems and networks. Remote control modules (e.g. the RCM-26) that can be retrofitted offer complete system supervision and remote control combined with digital controller functions.

FEATURES

- · stable, very high power output
- very high efficiency
- very lightweight
- multi-stage Grounded Bridge Class H topology
- ,floating' switching power supply
- large liquid crystal display
- integrated micro-controller for internal control
- remote control module can be retrofitted for integration into the IRIS-Net bringing supervision, remote control, digital controller functions and digital audio inputs



"ALL IN ALL, A PERFECT COMBINATION, IN WHICH IT IS EVIDENT FROM EVERY DETAIL THAT THE DEVELOPERS KNEW EXACTLY WHAT A HIGH-END POWER AMPLIFIER FOR THE PROFESSIONAL TOURING AND INSTALLATION MARKET NEEDS." PowerH 5000 test in 'Production Partner' 10/2007

■ The power amplifiers of the PowerH series represent a milestone in the design and production of high-performance power amplifiers.

Their innovative multi-stage Grounded Bridge Class H topology with its floating switching power supply offers very high and stable output power, very high efficiency, an extremely high level of audio performance and extremely low weight.

They are therefore the ideal drivers for professional touring and highend concert sound, as well as pro sound, applications. Through the use of IRIS-Net-compatible remote control modules, they also offer extensive remote supervision and control functions as well as a universal two-channel digital controller including ultra-precise FIR filtering and digital algorithms to protect

the loudspeakers, DYNACORD power amplifiers are known for their absolute reliability under the most arduous of conditions on the road. Naturally this is also true of the PowerH models.

In addition to the legendary manufacturing quality that comes with the ,Made in Germany' label, the comprehensive set of protective circuits plays an important role here: an integrated micro-controller coordinates tried-and-tested protections against short-circuit. HF or DC at the output, back EMF, overheating and open-circuit operation, the power-up current limitation and dynamic audio limiters as well as making additional new and highly intelligent protective functions possible: for example, the temperature in the power amplifiers is monitored at no fewer than six different points and the front-to-rear ventilator governed accordingly.

Under abnormal thermal .worst case' conditions, the CPU activates a voltage limiter or gain reduction depending upon the requirements of the situation, so as to obviate the need for a thermal shutdown of the power amplifiers. All corrective measures are indicated by LEDs on the front panel and detailed clearly on the liquid crystal display. In addition, a report is created making it possible to enquire later as to all such ,interventions', each of which is time-stamped.

The mains voltage is monitored and displayed continuously, with the devices adapting automatically to 230 V, for example, or 120 V. At the same time, the mains current consumption is also monitored and displayed. The trip value of the automatic circuit breakers can be set by the user via the display of the power amplifier to prevent the circuit breakers tripping. Any short-



circuits at the output of the power amplifier are detected early on, even at low levels. The protective circuit is activated and a report on the fault in question appears simultaneously on the front display. In the event of excessive high-frequency overload, there is an automatic level reduction to protect the power amplifier itself and also the loudspeaker components connected.

The large, background-lit liquid crystal display delivers comprehensive status information, error reports and measurements as well as allowing you to control the basic settings and (with the IRIS-Net module integrated) select presets as well.

In addition to extreme reliability and forward-looking operating security, the PowerH power amplifiers are impressive for their outstanding audio performance. The THD,


intermodulation distortion (IMD-SMPTE) and dynamic intermodulation (DIM) are well below 0.05% and therefore well below the limit of audibility. All the components of the switching power supply are so safely dimensioned that they are capable of delivering the maximum peak output current of 70 A continuously (H 5000), thereby allowing the power amplifier to operate as a stable voltage source even with extremely low loads. PowerH power amplifiers therefore have a significant amount of headroom at their disposal, which results in superlative dynamics even with low loads.

PowerH power amplifiers leave nothing to be desired in terms of connectivity. For the inputs, XLR IN/parallel OUT sockets are provided along with additional Phoenix connectors. The input sensitivity is switchable between 0dBu, +6dBu

and 32dB Constant Gain. In addition. there are switches for Bridged Mode and Parallel / Dual as well, naturally, as a Ground Lift switch.

A latching PowerCon connector is provided for the mains power line, which prevents the plug being yanked out accidentally. The power outputs are implemented as Speakon sockets. The signal of Output B is additionally available on pins ±2 of Output A, so that with 4-pin wiring a two-way system can be driven. Parallel to these, additional binding posts are provided. In terms of connectivity, therefore, PowerH power amplifiers satisfy all the demands of both mobile applications and pro audio fixed installations.

German engineering. Manufactured in accordance with the Bosch Production System (BPS) in Straubing, Germany.



Remote Control and IRIS-Net

IRIS-NET IS THE INTEGRATED SOFTWARE PLATFORM FOR ALL REMOTE-CONTROLLABLE DEVICES AND SYSTEMS FROM DYNACORD AND ELECTRO-VOICE.

Using IRIS-Net, complete audio systems with a large number of devices of the same or different types can be configured, supervised and controlled centrally from a single user interface.

IRIS-Net supports Ethernet, Cobra-Net, CAN-Bus and USB as well as being open to additional future implementations. IRIS-Net makes possible the complete supervision of power amplifiers and loudspeakers including their connecting cables and interfaces.

System conditions are polled continuously. Faults are detected immediately and reported, with all problems and events of other

kinds logged along with the date and time at which they occurred. All the parameters and settings of all system components can be saved and reloaded at the push of a button (Total Recall). Depending upon the application, users can design their own control panels, program automatic sequences, and create groups of devices or functions.

IRIS-Net has for several years already been used in hundreds of audio installations and systems and has proved its value in a variety of applications. IRIS-Net has also for years been the platform for amplifiers belonging to EV's Precision series, Netmax 8000 and the DYNACORD

P64 Digital Audio Matrix Manager. The P64 is a modular, network-capable audio system controller with which structures of any kind up to 32 audio channels can be configured freely. As well as FIR filters, a large number of DSP functions with outstanding audio quality (SNR > 115 dB) are available.

Its modular hardware and expandable DSP capacity make the P64 the perfect partner for all audio applications.

The RCM 810 (DSA series) and RCM 26 (Power H) remote control modules are also integrated into the IRIS-Net platform.

RCM-26

DIGITAL CONTROLLER MODUL FOR POWER H



The RCM-26 is a dual-channel digital controller module for live sound, PA and fixed installation. It offers all conventional signal processing functions such as parametric equalizers, crossovers, delays, compressors and limiters.

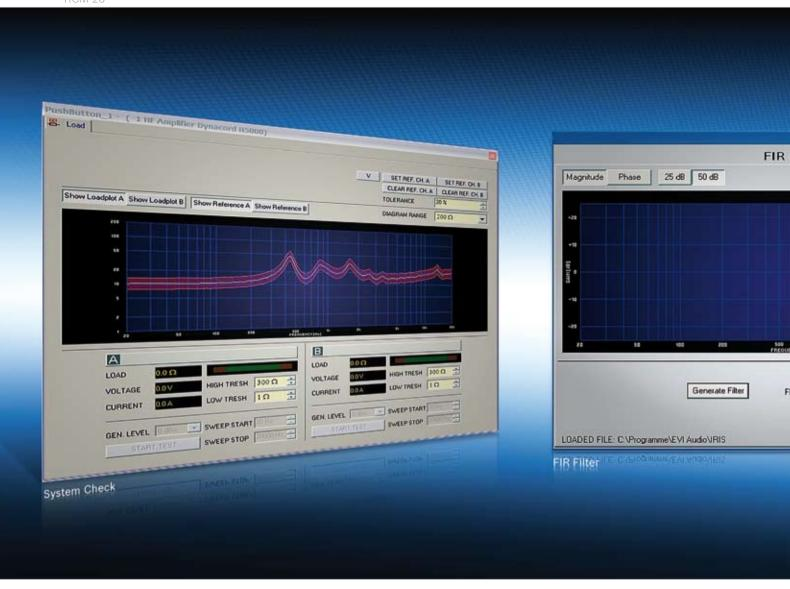
It also makes available linear phase FIR filters, zero-latency FIR filters and digital loudspeaker protection algorithms to permit the dynamic range of the amplifier to be exploited to the full. In addition to the electronically balanced analogue inputs of the power amplifier, digital inputs in AES3 (AES/EBU) format are on board. Using the CAN buss, networks of up to 250 power amplifiers can be realized. Additional interfaces include the RS-232 interface for medium control and the Control Port with freely-programmable control inputs and outputs (GPIO). Despite its compact dimensions,

the RCM-26 is unmatched in terms of its capabilities and audio performance. The IRIS-Net Remote Control Module RCM-26 extends the functionality of PowerH power amplifiers by providing:

Remote Control

- AES3 (AES/EBU) digital inputs
- · digital signal processing
- · loudspeaker protection algorithms
- system integration and networking
- linear 24-bit AD/DA converters
- sigma-delta 128 x oversampling
- dynamic range > 116 dB
- 96 kHz sample rate, 48 kHz optional
- THD+N < 0.005%
- 2 DSPs 150 MHz / 300 MIPS computational power
- · 48-bit double-precision algorithms





SUPERVISION AND DIAGNOSIS

The RCM-26 transmits all relevant amplifier data to the IRIS-Net user interface, supervising the operating status of the power amplifiers, the temperature in the power blocks and in the power supply, voltages and currents at the outputs, all protections, the mains voltage and current consumption, pilot tone and network status.

The impedance measurement with a 20Hz to 20 kHz sine wave sweep and the comparison with the stored reference data make it possible to diagnose with precision the condition of the connected loudspeakers and even of their individual components and cable connections. Problems are therefore detected early and the system is able to respond in good time.

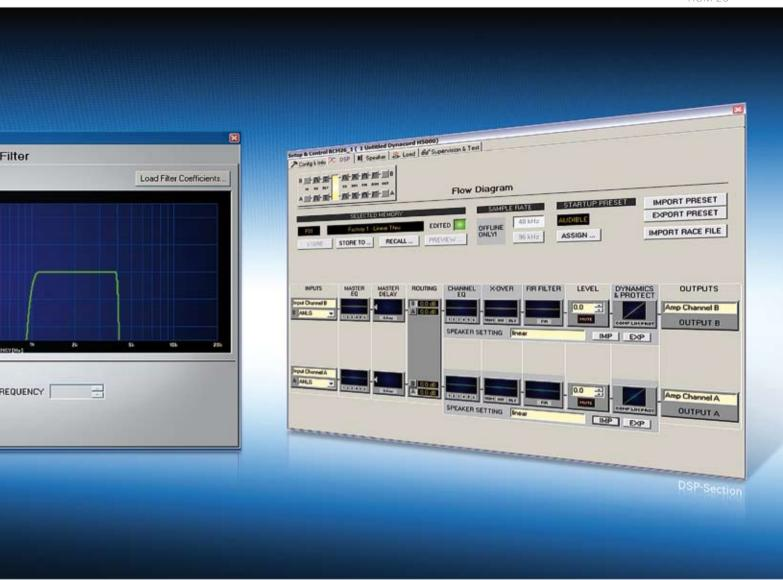
It is even easy to examine the state of loudspeakers that are difficult to access, such as those in stadiums or large entertainment venues. The System Check function allows you to measure comprehensively, and conduct a full examination of, a very large audio system at the push of a button.

Even in live performance, the connected load is monitored continuously. Any undershooting (short-circuit) or overshooting (interruption) of the set tolerance limits is automatically detected and reported immediately.

FIR FILTERS

Although FIR filters require a massive amount of processing and are complex, they are realized in the RCM-26 in addition to the classical filtering and signal processing functions. Both linear-phase FIR filters and ,zero latency' FIR filters, which add no further delay to the time signals take to pass through the device, are available.

Users can create their own linear phase ,brick-wall X-over' and edit them in real time. For DYNACORD



loudspeaker cabinets and systems, factory presets are available with linear phase ,brick-wall' FIR crossovers. These provide users wishing to tune the system themselves with a completely linearized frequency and phase response upon which to build.

SYSTEM FREQUENCY RESPONSE IN DISPLAY

For DYNACORD loudspeaker cabinets, measurements of the frequency and phase response are already provided in the IRIS-Net. This data together with the filter, crossover and delay settings conducted in the RCM-26 can be displayed and taken into account by IRIS-Net. The superposition shows the actual frequency response of the loudspeaker cabinet.

REMOTE FUNCTIONS

Remote control of the power amplifier under IRIS-Net provides Power On / Standby switching and the programming of power-up sequences for the power amplifiers as well as level settings and the muting of

individual channels or channel groups. In the RCM-26, all parameters can be controlled in real time as well as stored in user memories, from which they can be retrieved and reloaded subsequently.

DSP FUNCTIONS

- · X-over: Linkwitz-Riley, Butterworth, Bessel
- FIR Filters: zero latency processing, linear phase X-over
- Master EQ: 6 filters per channel; PEQ, lo-shelf, hi-shelf, hi-pass, lo-pass selectable
- Channel EQ: 6 filters per channel; PEQ, lo-shelf, hi-shelf, hi-pass, lo-pass, all-pass selectable
- Master delay: 2ms 2000ms per channel
- Channel delay: speaker alignment
- Dynamics: compressor, limiter per channel
- Protection: Advanced Digital Voice Coil Protection algorithms
- Others: input routing, level, mute, polarity, sine and noise generators, VU meter

Ultra Lightweight Premium Audio Performance.





LX Series

ULTRA LIGHT WEIGHT POWER AMPLIFIERS

LX1600 • LX2200 • LX3000 XA 4000

- · high-efficiency Class-H design
- switching power supply
- extremely light and compact
- · 30% dynamic headroom
- very high 2 ohm stability
- · complete package of protective circuits
- · dynamic audio limiter
- precise raster pots on front panel
- constant gain with 32dB

SWITCHING POWER SUPPLY TECHNOLOGY

The combination of an analogue class-H design with a state-of-the-art switching power supply has made possible the creation of a professional power amplifier delivering up to 2 x 1500 watts into 4 ohms with excellent audio specifications but weighing only 8.7 kg. Even complex loads as low as 2 ohms can be driven safely. Amp racks containing several LX power amplifiers for active multi-way use are therefore ultra-compact and lightweight.

CLASS - H TECHNOLOGY

With this technology, two different power supply rails are permanently available internally to the power amplifier blocks. For most of the program material, the lower operating voltage is able to reproduce the audio signal flawlessly; however, as soon as there are dynamic peaks, the amplifier switches internally and at high speed to the higher supply voltage.

Since for long periods the power amplifier blocks are operating with the lower supply voltage, there is considerably less power dissipation than with conventional class AB power amplifiers, which also means considerably less waste heat.

SAFETY CIRCUITS

The complete LX series is equipped with protections against overheating, overloading, short-circuits, DC and HF as well as a Back-EMF protection.

With the Soft Start system, the power outputs are switched on via a relay when a safe operational state has been reached and a power-up delay prevents the mains fuses being triggered.

German engineering. Manufactured in accordance with the Bosch Production System (BPS) in Straubing, Germany.







WERE THEY TO APPEAR IN A HIGH-END HI-FI MAGAZINE, THE MEASURED VALUES OF THE LX1600 WOULD NO DOUBT HAVE THE AUDIOPHILES DROOLING. FROM EVERY SINGLE DISCIPLINE IT'S EVIDENT THAT THE PEOPLE WORKING IN DYNACORD'S DEVELOPMENT DEPARTMENT IN STRAUBING ARE PERFECTIONISTS IN THE BEST SENSE OF THE WORD.

LX 1600 Test in 'Production Partner' 11/2008

FRONT PANEL

The dB-calibrated level controls are implemented as ultra-precise detent potentiometers that are recessed in the front panel to protect them from accidental contact. Power, Protect, Signal and Limit LEDs provide a quick overview of the operating status.

REAR PANEL

The electronically balanced XLR IN / OUT sockets are provided for direct operation with professional mixing consoles and signal processors. All the models in the LX series are designed for a Constant Gain of 32 dB. The power outputs for Channels A and B as well as the Bridged Out are on Speakon connectors.

The signal of Output B is additionally available on pins ± 2 of Output A, so that with 4-pin wiring a two-way system can be driven. A Ground Lift switch is also provided to separate the chassis ground from the signal ground in order to eliminate ground loop hum.

DYNAMIC LIMITERS

Dynamic limiters are general components in all DYNACORD power amplifiers. High-speed audio processors are continuously comparing the input signal to the output signal, and in the event of any nonlinearity, the processors send control signals to the limiters, which operate dynamically upon the input level. As a result, the THD all the way up to 21 dBu is limited to an inaudible 1% max. at the output.

LPN + LO-CUT

The retrofittable NRS 90268 kit, which is available as an option for all LX power amplifiers, combines the LPN (low-pass notch) filter with a low-cut filter. These eliminate transient non-linearities in the low frequency range in small to medium-sized full-range speakers and thereby considerably extend the reproducible range at the bottom end. The acoustic result is bass reproduction with more punch and greater substance.



LX 1600

With an output rated at 2×1300 watts into 2 ohms and 2×800 watts into 4 ohms, this is the ideal power amplifier for small to medium-sized full-range cabinets and MF/HF components in active multi-way systems.



LX 2200

With a stable output of 2 x 1600 watts into 2 ohms and 2 x 1100 watts into 4 ohms, this is the ideal amplifier for professional multi-way components as well as medium-sized subwoofers in concert sound systems.



LX 3000

The flagship of the LX series delivers a mighty 2 \times 2100 watts into 2 ohms and 2 \times 1500 watts into 4 ohms and therefore has plenty of headroom for large subwoofer arrays.



XA 4000

Universally applicable system power amplifier for active 2-way systems. 1×1100 watts / 4 ohms (Lo) and 1×900 watts / 4 ohms (Hi). Crossover frequency 140 Hz



Superior Audio Performance, highest reliability and operational safety.







CL Series

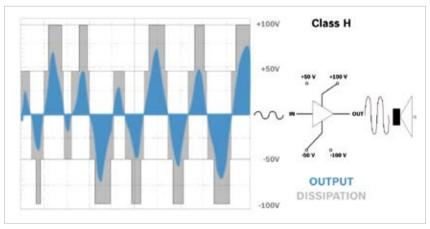
THOROUGHBRED WORKHORSES
FOR THE MOST DEMANDING AUDIO TASKS

TECHNOLOGY

Through the use of optimized power supplies with toroidal transformers (on account of their low stray fields) and the intelligent application of class H technology (CL 800: class AB), headroom way above the declared nominal power has been achieved as well as a notable reduction in weight and waste heat. CL power amplifiers satisfy the extreme demands of life on the road and deliver between a nominal 2 x 400 watts and 2 x 1000 watts into 4 ohms. Even complex loads as low as 2 ohms can be driven very saafely. Ranging in weight from only 13 kg to 18 kg, two or more CL power amplifiers can be combined in racks that remain easy to transport.

CLASS-H TECHNOLOGY

With this technology, two different power supply rails are permanently available internally to the power amplifier blocks. For most of the program material, the lower operating voltage is able to reproduce the audio signal flawlessly; however, as soon as there are dynamic peaks, the amplifier switches internally and at high speed to the higher supply voltage.



Since for long periods the power amplifier blocks are operating with the lower supply voltage, there is considerably less power dissipation than with conventional class AB power amplifiers, which also means considerably less waste heat.



FRONT PANEL

The dB-calibrated level controls are implemented as ultra-precise detent potentiometers that are recessed in the front panel to protect them from accidental contact. Power, Protect, Signal and Limit LEDs provide a quick overview of the operating status.



REAR PANEL

The electronically balanced XLR IN / OUT sockets are provided for direct operation with professional mixing consoles and signal processors. All the models in the CL series are designed for a Constant Gain of 32 dB.

The power outputs for Channels A and B are on Speakon connectors. The signal of Output B is additionally available on pins ±2 of Output A, so that with 4-pin wiring a two-way system can be driven. A Ground Lift switch is also provided to separate the chassis ground from the signal ground in order to eliminate ground loop hum.



SAFETY CIRCUITS

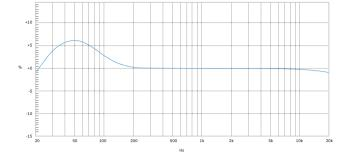
The complete CL series is equipped with protections against overheating, overloading, short-circuits, DC and HF as well as a Back-EMF protection. With the Soft Start system, the power outputs are switched on via a relay when a safe operational state has been reached and a power-up delay prevents the mains fuses being activated.

German engineering. Manufactured in accordance with the Bosch Production System (BPS) in Straubing, Germany.

LPN + LO-CUT

The retrofittable NRS 90268 kit, which is available as an option for all CL power amplifiers, combines the patented LPN (low-pass notch) filter with a low-cut filter.

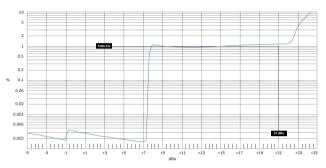
These eliminate transient non-linearity in the low frequency range in small to medium-sized full-range speakers and thereby considerably extend the reproducible range at the bottom end. The acoustic result is bass reproduction with more punch and greater substance.



DYNAMIC LIMITERS

Dynamic limiters are general components in all DYNACORD power amplifiers. High-speed audio processors are continuously comparing the input signal to the output signal, and in the event of any non-linearity, the processors send control signals to the limiters, which operate dynamically upon the input level.

As a result, the THD all the way up to 21 dBU is limited to an inaudible 1% at the output.



CL 800

Rated at 2×600 watts into 2 ohms and 2×400 watts into 4 ohms, the smallest power amplifier in the CL series, which uses class AB technology, weighs in at a mere 13 kg and is therefore the ideal amp for fairly small full-range cabinets.



CL 1200

Delivering a reliable 2 \times 900 watts into 2 ohms and 2 \times 600 watts into 4 ohms, this is the ideal amplifier for a wide variety of full-range cabinets and MF/HF components in multi-way systems.



CL 1600

Rated at 2 x 1100 watts into 2 ohms and 2 x 800 watts into 4 ohms, this amplifier is ideal for use with professional full-range cabinets and also passive TOP/SUB combinations.



CL 2000

The flagship of the CL series delivers a beefy 2×1400 watts into 2 ohms and 2×1000 watts into 4 ohms, whilst weighing a mere 18 kg. Ideal for driving large subwoofer arrays as well as full-range and MID-HIGH components with high power handling.



● Live Music | O Concert Sound, Commercial

Stable power output and a high efficiency factor on the high performance level.





Solid DYNACORD technology for universal application at highly competitive prices was the maxims for the development of the SL series of power amplifiers.

They offer high, stable power output and a high efficiency factor on the high performance level and are therefore the ideal choice for driving a multitude of mobile and club systems, such as e.g. loudspeakers of the D-Lite, VariLine or Forum Line families.

SL series power amplifiers are equipped with protection against overheating, overload, short-circuits, high frequencies and DC at the output.

Damage to the end transistors through the feedback of electrical energy is prevented by the back EMF protective circuitry.

When powering up, a relay delays the switching on of the power outputs. In addition, a power-up current limiter prevents the blowing of the mains fuses.

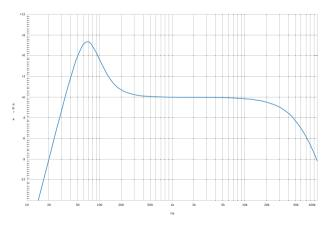
Fast audio processors continuously compare the input and output signals. In the event of any nonlinearity, the processors send control signals to the limiters, which dynamically reduce the input gain of the power amplifier.

SI Series

SOLID ALL-ROUNDERS AT A COMPETITIVE PRICE



The level controls on the front are calibrated in dB and recessed into the front panel to guard against mechanical damage. The easy-to-read LED display with its Power, Protect, Signal and Limit indicators offers a quick overview of the operating state of the power amplifiers.



LPN-FILTER

The switchable Low-Pass Notch (LPN) filter is a typical DYNACORD special feature. This filter circuitry corrects the frequency response and optimizes the

transient behaviour of loudspeakers. The resulting dynamization cannot be achieved with any graphic or parametric equalizer or 'bass booster', since the way the LPN operates is based to an important extent upon a dynamic optimization of the slew rate of the signal. The switch allows you to compare the acoustic difference with and without the LPN. The whole signal becomes much more powerful and voluminous. The effect is particularly noticeable with small to medium-sized full-range loudspeakers but also with applications featuring subwoofers.

The electronically balanced XLR IN / OUT sockets are provided for direct operation with professional mixing consoles and signal processors. All the models in the SL series are designed for a Constant Gain of 32 dB. The power outputs for Channels A and B as well as the Bridged Out are on Speakon connectors. The signal of Output B is additionally available on pins ±2 of Output A, so that with 4-pin wiring a two-way system can be driven. A Ground Lift switch is also provided to separate the chassis ground from the signal ground in order to eliminate ground loop hum.

German engineering. Manufactured in accordance with the Bosch Production System (BPS) in Zhuhai, China

Universal installation power amplifiers with optional network capability (IRIS-Net).





DSA Series - Multi-Channel

CAN DRIVE ANY LOAD BETWEEN 2 AND 10 OHMS WITH THEIR RATED MAXIMUM OUTPUTS OF 500 W AND 1000 W RESPECTIVELY PER CHANNEL OR DIRECTLY DRIVE 70 VRMs OR 100 VRMs LOUDSPEAKER LINES.



Innovative DYNACORD technology, exemplary flexibility, very high output with an extremely good efficiency and integration into IRIS-Net networks: a thumbnail sketch of the DSA multi-channel power amplifiers that provide a multitude of solutions to the problems posed by fixed installations.

German engineering. Manufactured in accordance with the Bosch Production System (BPS) in Straubing, Germany.

The multi-channel DSA 8405 / 8410 / 8805 power amplifiers are a milestone in the design and production of high-powered power amplifiers. The unique combination of Class D power amplifier blocks and synchronized switching power supplies offers to this date unmatched power density combined with excellent audio performance.

OUTPUT
$2\Omega:500W/2\Omega, VLD$
$4\Omega : 500W/4\Omega, 250W/8\Omega$
70V : 500W/10Ω
100V : 500W/20Ω

UNIQUE FLEXIBILITY THROUGH VLD

The ability to switch individually the mode of each power amp channel helps the DSA multi-channel power amplifiers to achieve a degree of flexibility never before possible. In low impedance operation (2 Ω , 4 Ω , 8 Ω), each channel can drive up to four 8-ohm loudspeaker cabinets. The output channels can also be paired in bridged mode.



Depending upon the application, each channel can be switched individually even in high-impedance mode (HZ) in order to drive 70 Vrms or 100 Vrms loudspeaker lines directly without an output transformer (Direct Drive).

The power output by the DSA multi-channel power amplifiers is (along with its thermal capacity) limited only by their maximum output voltage and maximum output current, which means they can drive any load between 2 and 10 ohms with their rated maximum outputs of 500 W and 1000 W respectively per channel.

A corresponding encoder-circuit is provided on the rear panel. In addition, through VLD (Variable Load Drive) in combination with a RCM-810 remote control module, it is possible to define freely which output power should be made available at which load in the frame described above in the channel in question: e.g. Channel A = 350 W into 2.6 Ω ; Channel B = 500 W into 8 Ω ; Channel C = 200 W / 100V etc.

The fact that an output transformer has been dispensed with the highly efficient Class-D power amplifiers and switching power supply yields an extremely attractive, environment- and resource sparing amplifier. For applications involving

mandatory galvanic separation of the connected loudspeakers in accordance with EN 60849 and IEC 60364 separate transformer modules are available, optionally.

Input level controls on the rear panel as well as LED meters and control indicators on the front panel offer a high degree of user comfort. It goes without saying that all protective circuits and dynamic limiters (as is the case with in all DYNACORD power amplifiers) are available in every channel. Using the ON DELAY selector switch on the rear panel of the power amplifier, you can set the interval of time by which the switching on process should be delayed. In Standby mode, the power consumption of the device is reduced to a minimum. Standby mode can be activated via IRIS-Net or the POWER REMOTE socket.

The Phoenix inputs marked IN-PUT are electronically balanced. Phoenix connectors are also provided for the power outputs.

The POWER REMOTE connector makes the task of remote controlling the power amplifier as well as switching it on and off simple. For further remote-supervision and –control possibilities and integration into IRIS-Net networks, an optional remote control module (RCM-810) is available.





HIGH

CAN ADDRESS

CAN ADDRESS

INIT

REMOTE

CAN BUS

CAN BUS

RCM-810



RCM-810

DIGITAL CONTROLLER MODULE

The RCM-810 remote control module is a digital controller module for PA and fixed installation and permits the integration of DSA amplifiers in a remote control network with up to 250 devices.

With it, a complete PA system can be controlled and supervised from one or several PCs with the help of IRIS-Net software. Data on all operating states – e.g. switch-on status, temperature, response of protective circuits, load impedance etc. – is collected and displayed centrally in IRIS-Net.

This makes it possible to react with targeted intervention should critical operating states ever occur. It is also possible to program an automatic reaction in the event of certain threshold limits being under- or overstepped. All parameters (e.g. Power On/Off, Mute etc.)

can be controlled in real time and saved in the amplifier. Independently of network control, all the settings are saved in the event of a breakdown. The RCM-810 also offers a Control Port with freely programmable control inputs and outputs.

Switches can be connected to the control inputs (GPIs). Within IRIS-Net, you can program any desired logic functions for the inputs.

External elements can be connected to the control outputs (GPOs) in order, for example, to signal particular states. As a consequence, an amplifier equipped with an RCM-810 module satisfies the highest safety requirements.

German engineering. Manufactured in accordance with the Bosch Production System (BPS) in Straubing, Germany



DSA Series - Dual-Channel

AMPLIFIERS THAT PROVIDE A MULTITUDE OF HIGHLY ECONOMIC SOLUTIONS TO THE PROBLEMS POSED BY FIXED INSTALLATIONS.



Solid DYNACORD technology for fixed installations at very competitive prices was the maxims for the development of the DSA power amplifier series.

They offer a very high, stable output with high efficiency at a high performance level. DSA power amplifiers are therefore the ideal choice for typical fixed installation applications.

They are protected against overheating, short circuit and both high frequencies and DC at the output. Damage to the end transistors through the feedback of electrical energy is prevented by the back EMF protective circuitry. During a soft start, a relay delays the switching on of the power outputs. In addition, a power-up current limiter prevents the blowing of the mains fuses. Fast audio processors continuously compare the input and output signals. In the event of any non-linearity, the processors send control signals to the limiters, which dynamically reduce the input gain of the power amplifier.

Input level controls on the rear panel and level and control displays on the front panel offer a high degree of user comfort, and a quick overview of the operating state of the power amplifiers is provided by the easily read LED display with its Power, Protect, Signal Display and Limit indicators.

A switchable high-pass filter (HPF) (50 Hz, 18 dB/oct) can be used to suppress low frequency signals,

which otherwise could lead to saturation of the transformers when output transformers are connected. A Ground Lift switch is also provided to separate the chassis ground from the signal ground in order to eliminate ground loop hum.

The POWER REMOTE connector makes the task of remote controlling the power amplifier as well as switching it on and off simple.

For further remote-supervision and –control possibilities and integration into IRIS-Net networks, an optional remote control module (RCM-810) is available. (see pages 42-43)

German engineering. Manufactured in accordance with the Bosch Production System (BPS) in Zhuhai, China.

Power amplifiers for challenging sound reinforcement.

PARAMUS

PARAMUS Contractor Line

PARAMUS

Contractor Line



PCI Series

CONTRACTOR LINE POWER AMPLIFIERS



With the PCL series, DYNACORD is adding to its extensive power amplifier range in the fixed installation segment a number of models with fairly low to medium output levels.

The power amplifiers are particularly designed for challenging sound reinforcement tasks, background music / paging and public address system installations. Long term reliability, operational safety, flexibility and versatility are guaranteed.

The five models in the PCL series offer a variety of system design and implementation possibilities. The PCL 1225T and PCL 1240T are equipped with distortionfree high performance output transformers and low-impedance outputs

at 8 / 4 ohms. Just like the PCL 1125T, they also provide floating loudspeaker outputs for 50 V, 70 V and 100 V installations. PCL 1245 and PCL 1415 are low-impedance amplifiers with no output transformers. Premium Phoenix style screw-lock connectors ensure a more secure connection of audio signal and speaker cables. The independent rear level controls allow setting the according power amp channel's overall amplification.

All PCL power amps feature different hi-pass filters with switch selectable cut-off frequency to attenuate unwanted low frequency signals. Provided by each of the PARAMUS amplifier types are numerous protection circuits (short circuit, thermal overload, power on delay,

peak current limiters, to name a few), which not only prevent the power amplifier itself from being damaged but protect the connected loudspeaker systems as well. All PCL models offer excellent headroom for a wide dynamic range on music signals.

They are equipped with voltage limiters to protect the loudspeaker outputs against high distortion resulting in an output signal which never exceeds a THD (total harmonic distortion) of 1 %.

Multi-stage cooling fans additionally guarantee absolute operational reliability even at increased operating temperatures. German engineering. Manufactured

German engineering. Manufactured in Asia.







Features

- five models from 160 W to 450 W per channel; 4 ohm or 50 / 70 / 100 V
- compact 2U housing
- Phoenix input plugs for simple setting-up
- single block plug for all output signals
- bridged mode for all multi-channel models
- switchable high-pass filter in each channel; 50 Hz or 300 Hz
- level controller for each channel on the rear panel
- front-to-rear cooling
- · numerous protective circuits






Fixed installation power amplifiers with emergency power capability and IRIS-Net integration.

GROUND

OUTPUT

PROTECT GROUND



DPA Series

FINEST AUDIO QUALITY FOR ALARM SOUND REINFORCEMENT



Power amplifiers of the highest quality and legendary reliability have for decades been a core element of the DYNACORD fixed installation range.

Thousands upon thousands of DPA 4000 series power amplifiers for example are proving their worth every day in countless installations throughout the globe—invariably leading in terms of performance, equipment and flexibility and always conforming to the safety regulations in force such as EN 60849, DIN VDE 0828. Naturally these power amplifiers offer ideal solutions for networking, remote supervision, remote control, emergency power and all the other imperatives of life safety projects.

The power amplifiers of the DPA 4000 series can be operated either from the mains or from an emergency power supply (e.g. battery). Power consumption is minimal in Stand By mode—as little as 2.5 mA in some cases. All the devices in the series boast outstanding audio performance, with signal-to-noise ratios, for example, in excess of 100 dB.

The DPA 4120 / DPA 4140 power amplifiers can be fitted with either the standard input module or a remote control module. Thus equipped, the amplifiers can be both controlled and supervised remotely.


Thanks to the intelligent output circuitry of the DPA 4411 and DPA 4410, the power outputs can be configured individually to deliver $4 \times 100 \text{ W}$, $2 \times 200 \text{ W}$ or $1 \times 200 \text{ W}$ plus $2 \times 100 \text{ W}$, according to choice.

For power amplifiers to used also in alarm sound reinforcement systems it is necessary for them to report any malfunctions. The flawless functioning of power amplifiers in the DPA series is therefore permanently supervised.

German development. Manufactured using the BPS (Bosch Production System) in Straubing, Germany.

Features DPA 4000 Series:

- 6 models with 4 x 100 W, 1 x 200 W, 1 x 400 W, 2 x 450 W and 2 x 600 W
- 4 ohm or 50 / 70 / 100V
- Mains and 24V operation
- Power up current limiting
- Protective circuits
- Status LEDs



The new models of the DPA 8000 series are based on highly efficient Class D platforms and offer in addition to outstanding audio performance features such as integrated automatic breakdown switchover, integrated electronics for the connection of multiple loudspeaker lines per amplifier channel, an additional audio input, etc.

The Promatrix 8000 system, to which the DPA 8000 amplifiers also belong, sets new standards in the integration of event, information and evacuation sound reinforcement.

In the development of the DPA 8000 series, the emphasis was upon the following primary characteristics: smaller dimensions coupled with greater power, lower power consumption, higher integration of functions, and better audio performance. The outcome is a series of models that meet the highest demands of modern sound reinforce-

ment systems including evacuation conformity. With a signal-to-noise ratio of over 102 dB, the amplifiers can be used without compromise for pro sound applications.

Thanks to the permanent integrated supervision, faults not only in the amplifiers themselves but also in the loudspeaker lines connected are detected and reported immediately. For the supervision of the loudspeaker lines, a choice is offered of various methods, which can be used singly or in combination.

The total power of 500 W in two rack units is achieved with minimal power dissipation, which means savings, too, on external air conditioning.

Each of the amplifiers possesses an additional audio input for the playing of background music or use as an emergency input. For the connection of multiple loudspeaker lines to a single amplifier channel, the control electronics are already integrated into the amplifier and can be extended through the DCS 400 modular system.

It goes without saying that power can be drawn either from the mains or a battery and that all devices offer power up current limiting as well as additional protective circuitry.

German development. Manufactured using the BPS (Bosch Production System) in Straubing, Germany.

Features DPA 8000 Series:

- 3 models with 1 x 500 W, 2 x 250 W, 4 x 125 W
- Mains and 24V battery operation
- Lower power consumption
- · Compact 2U format
- Power up current limiting
- Integrated breakdown switchover
- Integrated zone switching
- Protective circuits
- · Status LEDs

Recommended Products / Application

	Мс	bile Aud	io	Fixed Installation					
	Live Music Club-Gigs Dance Bands Mobile DJ	Concert Sound Corporate Rental Top 40 Events	Touring Large Live Productions Small - Medium Festival	Multi Media Boardrooms Conferencing Hotels	Club/Disco Clubs Lounges Discotheques Poolbars Casinos	ProSound Theaters Concert Halls HOW Stadiums Cruise Liners Multifunctional Halls	Network Conference Centers Hotels Business Buildings Arenas Expo-Halls	Commercial Shops Malls Bistros BGM	Life Safety Voice-EVAC Industry Railway Offshore
PowerH Series		•	•		•	•	•		
LX Series	•	•	•			•			
CL Series	•	•			•			•	
SL Series	•	0						0	
DSA Series Multi Channel				•	•	•	•	•	
PCL Series								•	
DPA Series 4000 Series 8000 Series				0		•	•	0	•

In our multimedia world, professional audio systems are playing an ever more important role. For this, power amplifiers are needed the characteristics and properties of which are tailored precisely to the application in question.

The spectrum of these requirements—from live music to fixed installation—has an extremely wide bandwidth and extends from very high power output combined with minimum weight to remote supervision and network capability. DYNACORD's extensive power amplifier portfolio offers an ideal and cost-effective solution for every field of application.

PowerH 5000

PowerH Series

TECHNICAL SPECIFICATIONS



General		H 2500			H 5000		
Load Impedance	2Ω	4Ω	8Ω	2Ω	4Ω	8Ω	
Maximum Midband Output Power, 1 kHz, THD=1%	2000 W	1450 W	850 W	3500 W	2500 W	1500 W	
Rated Output Power, 20 Hz 20 kHz, THD < 0.1%	-	1200 W	600 W	-	2100 W	1050 W	
Max. Single Channel Output Power Dynamic-Headroom, IHF-A	2400 W	1700 W	940 W	4500 W	3200 W	1800 W	
Max. Single Channel Output Power Continuous, 1kHz	2050 W	1600 W	900 W	4100 W	2700 W	1600 W	
Maximum Bridged Output Power 1 kHz, THD=1%	-	3800 W	2900 W	-	7000 W	5000 W	
Maximum RMS Voltage Swing 1 kHz, THD=1%		95 V			125 V		
Power Bandwidth, THD=1%, ref. 1kHz, half power @ 4Ω			10 Hz	. 50 kHz			
Voltage Gain ref. 1 kHz	39 dB / 3	5 dB / 32 dB (s	witchable)	41dB/35	dB / 32 dB (s	witchable)	
Input Sensitivity at rated output power @ 8Ω, 1 kHz	0 dBu / +4	dBu / +7 dBu (switchable)	0 dBu / +6	dBu / +9 dBu (switchable)	
THD at rated output power MBW=80kHz, 1 kHz			< 0.0	05 %			
IMD-SMPTE, 60 Hz, 7 kHz			< 0.0	05 %			
DIM 30, 3.15 kHz, 15 kHz	< 0.02 %						
Max. Input Level	+22 dBu (9,76 Vrms)						
Crosstalk, ref. 1 kHz at rated output power			< -8	0 dB			
Frequency Response, ref. 1 kHz			< 10 Hz 30	O kHz (± 1dB)			
Input Inpedance, active balanced			20	kΩ			
Damping Factor ,1kHz			> 4	100			
Slew Rate		30 V/µs			35V/µs		
Signal to Noise Ratio Amplifier A-weighted, 32 dB constant gain		109 dB			111 dB		
Output Noise , A-weighted			< -70) dBu			
Output Stage Topology			Class-H Grou	unded Bridge			
Power Requirements		100 V - 24	0 V, 50 Hz - 60	Hz; 100 V, 50) Hz - 60 Hz		
Power Consumption at 1/8 maximum output power @ 4 Ω		1000 W			1450 W		
Protections		ters, High temp Irush current lii Maii	niters,Turn-on		Circuit Breaker		
Cooling			Front-to-Rear	, 5-stage-fans			
Ambient Temperature Limits		+	5°C +40°C	(40°F 105°F	-)		
Safety Class				I			
Dimensions (WxHxD), mm			483 x 88	3.1 x 498			
Weight	1	4.2 kg (31.1 lb	s)	14.5 kg (32.0 lbs)			

Amplifier at rated conditions, both channels driven with 8 Ω loads, unless otherwise specified

Xa 4000

TECHNICAL SPECIFICATIONS

General		SUB		ТОР					
Load Impedance	2Ω	4Ω	8Ω	2Ω	4Ω	8Ω			
Maximum Midband Output Power, THD=1%, 80Hz SUB, 1 kHz TOP, Single Channel	1800 W	1100 W	600 W	1600 W	900 W	500 W			
Rated Output Power, THD <0.1%, 20 Hz-140 Hz SUB, 140 Hz-20 kHz TOP Single Channel	-	1000 W	500 W	-	800 W	400 W			
Maximum RMS Voltage Swing, THD=1%, 80 Hz SUB, 1 kHz TOP	78 V								
Power Bandwidth, THD=1%, ref. 1kHz, half power @ 4Ω			10 Hz 50	kHz					
Voltage Gain ref. 1 kHz			37.3 dE	}					
Input Sensitivity at rated output power, 1 kHz	0 dBu (0.775 V rms)								
THD at rated output power, MBW=80kHz, 1 kHz			< 0.05 %	6					
Max. Input Level			+22 dBu (9.76	S Vrms)					
Input Inpedance, active balanced			20 kΩ						
Damping Factor ,1kHz			> 300						
Slew Rate			30 V/μs	i					
Signal to Noise Ratio, A-weighted			102 dB						
Output Stage Topology			Class-H						
Power Requirements	240	V, 230 V, 220 V, 1	20 V or 100 V, 50	Hz 60 Hz (1	factory configur	ed)			
Power Consumption at 1/8 maximum output power @ 4 Ω			850 W						
Protections	Audio limiter	rs, High temperatu	re, DC, HF, Back-E limiters,Turn-o		rent limiters, Inr	ush current			
Cooling			Front-to-Rear, 3-s	stage-fans					
Ambient Temperature Limits		+{	5°C +40°C (40°	°F 105°F)					
Safety Class			l						
Dimensions (WxHxD), mm			483 x 88.1 x	384					
Weight			8.25 kg (18.	2 lbs)					

Optional Accesories: Rear Rackmount 15.5": D112 930 (RMS15-CL) Rear Rackmount 18.0": D112 933 (RMS18-CL)

Xa 4000



LX 2200

LX Series

TECHNICAL SPECIFICATIONS



General		LX 1600			LX 2200			LX 3000		
Load Impedance	2Ω	4Ω	8Ω	2Ω	4 Ω	8Ω	2Ω	4Ω	8Ω	
Maximum Midband Output Power, 1 kHz, THD=1%	1300 W	800 W	500 W	1600 W	1100 W	600 W	2100 W	1500 W	900 W	
Rated Output Power, 20 Hz 20 kHz, THD < 0.1%	-	700 W	350 W	-	900 W	450 W	-	1200 W	600 W	
Max. Single Channel Output Power Dynamic-Headroom, IHF-A	2200 W	1200 W	625 W	2600 W	1400 W	720 W	2900 W	1800 W	1000 W	
Max. Single Channel Output Power Continuous, 1kHz	1700 W	1000 W	550 W	2100 W	1300 W	660 W	2600 W	1700 W	950 W	
Maximum Bridged Output Power 1 kHz, THD=1%	-	2600 W	1600 W	-	3200 W	2200 W	-	4200 W	3000 W	
Maximum RMS Voltage Swing 1 kHz, THD=1%		72 V			78 V			95 V		
Power Bandwidth, THD=1%, ref. 1kHz, half power @ 4Ω		10 Hz 60 kHz								
Voltage Gain ref. 1 kHz					32 dB					
I nput Sensitivity at rated output power @ 8Ω, 1 kHz	+4.	7 dBu (1.33 V	rms)	+5.	8 dBu (1.51 V	rms)	+7.	+7.0 dBu (1.74 V rms)		
THD at rated output power MBW=80kHz, 1 kHz					< 0.05 %					
MD-SMPTE, 60 Hz, 7 kHz					< 0.02 %					
DIM 30, 3.15 kHz, 15 kHz					< 0.05 %					
Max. Input Level				+2	2 dBu (9.76 V	rms)				
Crosstalk, ref. 1 kHz at rated output power					< -80 dB					
Frequency Response, ref. 1 kHz				15 H	Hz 40 kHz (-	1dB)				
nput Inpedance, active balanced					20 kΩ					
Damping Factor ,1kHz					> 300					
Slew Rate		30 V/µs			35V/µs			38V/µs		
Signal to Noise Ratio, A-weighted		107 dB			107 dB			108 dB		
Output Stage Topology				Cla	ss-H					
Power Requirements			100 V, 120	V, 220V, 230V,	240V, 50 Hz	. 60 Hz (factor	y configured)			
Power Consumption at $1/8$ maximum output power @ 4Ω		625 W			850 W		1070 W			
Protections	Aud	io limiters, Higl	h temperature	, DC, HF, Back-	EMF, Peak curr	ent limiters, In	rush current lir	niters,Turn-on	delay	
Cooling				Front	-to-Rear, 3-sta	ge-fans				
Ambient Temperature Limits				+5°C	+40°C (40°F.	105°F)				
Safety Class					ı					
Dimensions (WxHxD), mm				4	183 x 88.1 x 38	34				
Weight	7	'.8 kg (17.2 lb:	s)	8	.15 kg (18.0 lk	os)	3	3.7 kg (19.2 lbs	s)	

Optional Accesories: Rear Rackmount 15.5": D112 930 (RMS15-CL) Rear Rackmount 18.0": D112 933 (RMS18-CL) LPN + Lo-Cut Filter: D112963 (NRS 90268)

CL Series

TECHNICAL SPECIFICATIONS

General		CL 800			CL 1200			
Load Impedance	2Ω	4Ω	8Ω	2Ω	4 Ω	8Ω		
Maximum Midband Output Power, 1 kHz, THD=1%	600 W	400 W	240 W	900 W	600 W	350 W		
Rated Output Power, 20 Hz 20 kHz, THD < 0.1%	-	300 W	150 W	-	500 W	250 W		
Max. Single Channel Output Power Dynamic-Headroom, IHF-A	1100 W	580 W	300 W	1450 W	850 W	450 W		
Max. Single Channel Output Power Continuous, 1kHz	800 W	480 W	270 W	1200 W	720 W	410 W		
Maximum Bridged Output Power 1 kHz, THD=1%	-	1200 W	800 W	-	1800 W	1200 W		
Maximum RMS Voltage Swing 1 kHz, THD=1%		50 V			62 V			
Power Bandwidth, THD=1%, ref. 1kHz, half power @ 4Ω	10 Hz 60 kHz							
Voltage Gain ref. 1 kHz	32 dB							
Input Sensitivity at rated output power @ 8Ω , 1 kHz	+1.1	3.2 dBu (1.12 V r	ms)					
THD at rated output power MBW=80kHz, 1 kHz	< 0.05 %							
IMD-SMPTE, 60 Hz, 7 kHz	< 0.02 %							
DIM 30, 3.15 kHz, 15 kHz	< 0.01 %							
Max. Input Level			+22 dBu (9,76 Vrms)				
Crosstalk, ref. 1 kHz at rated output power			< -8	80 dB				
Frequency Response, ref. 1 kHz			15 Hz 40) kHz (- 1dB)				
Input Inpedance, active balanced			20	kΩ				
Damping Factor, 1kHz			>;	300				
Slew Rate		25 V/μs			30 V/µs			
Signal to Noise Ratio, A-weighted		103.5 dB			105.5 dB			
Output Stage Topology		Class-AB			Class-H			
Power Requirements		100 V, 120V, 220	V, 230V, 240V,	50 Hz 60 Hz (fa	actory configured)			
Power Consumption at $1/8$ maximum output power @ 4Ω		600 W			500 W			
Protections	Audio limiters,	, High temperature		EMF, Peak current on delay	limiters, Inrush c	urrent limiters,		
Cooling			Front-to-Rea	r, 3-stage-fans				
Ambient Temperature Limits			+5°C +40°C	(40°F 105°F)				
Safety Class				I				
Dimensions (WxHxD), mm			483 x 88	.1 x 386.8				
Weight	1	3.5 kg (29.8 lbs)			15 kg (33.0 lbs)			

Optional Accesories: Rear Rackmount 15.5": D112 930 (NRS90262) Rear Rackmount 18.0": D112 933 (NRS90264) LPN + Lo-Cut Filter: D112963 (NRS 90268)

CL 1600



General		CL 1600			CL 2000			
Load Impedance	2Ω	4Ω	8Ω	2Ω	4Ω	8Ω		
Maximum Midband Output Power, 1 kHz, THD=1%	1100 W	800 W	500 W	1500 W	1000 W	600 W		
Rated Output Power, 20 Hz 20 kHz, THD < 0.1%	-	700 W	350 W	-	850 W	450 W		
Max. Single Channel Output Power Dynamic-Headroom, IHF-A	2200 W	1200 W	625 W	2700 W	1450 W	750 W		
Max. Single Channel Output Power Continuous, 1kHz	1500 W	950 W	550 W	1900 W	1150 W	650 W		
Maximum Bridged Output Power 1 kHz, THD=1%	-	2200 W	1600 W	-	3000 W	2000 W		
Maximum RMS Voltage Swing 1 kHz, THD=1%		72 V			80 V			
Power Bandwidth, THD=1%, ref. 1kHz, half power @ 4Ω			10 Hz	. 60 kHz				
Voltage Gain ref. 1 kHz	32 dB							
nput Sensitivity at rated output power @ 8Ω, 1 kHz	+4.	7 dBu (1.33 V rms	s)	+	5.5 dBu (1.46 V r	ms)		
FHD at rated output power MBW=80kHz, 1 kHz	< 0.05 %							
MD-SMPTE, 60 Hz, 7 kHz	< 0.02 %							
DIM 30, 3.15 kHz, 15 kHz	< 0.01 %							
Max. Input Level			+22 dBu (9.76 Vrms)				
Crosstalk, ref. 1 kHz at rated output power			< -8	0 dB				
Frequency Response, ref. 1 kHz			15 Hz 40) kHz (- 1dB)				
nput Inpedance, active balanced			20	kΩ				
Damping Factor, 1kHz			> 3	300				
Slew Rate		35 V/µs			35 V/µs			
Signal to Noise Ratio, A-weighted		107 dB			109 dB			
Output Stage Topology			Cla	ss-H				
Power Requirements		100 V, 120V, 220	V, 230V, 240V,	50 Hz 60 Hz (fa	actory configured)			
Power Consumption at 1/8 maximum output power @ 4 Ω		660 W			725 W			
Protections	Audio limiters	, High temperature		MF, Peak current n Delay	t limiters, Inrush cu	ırrent limiters		
Cooling			Front-to-Rea	r, 3-stage-fans				
Ambient Temperature Limits			+5°C +40°C	(40°F 105°F)				
Safety Class				I				
Dimensions (WxHxD), mm			483 x 88	.1 x 386.8				
Weight		16 kg (35.3 lbs)			18.2 kg (39.7 lbs	s)		

Optional Accesories: Rear Rackmount 15.5": D112 930 (NRS90262) Rear Rackmount 18.0": D112 933 (NRS90264) LPN + Lo-Cut Filter: D112963 (NRS 90268)

SL Series

TECHNICAL SPECIFICATIONS

General		SL 900			SL 1200		
Load Impedance	2 Ω	4Ω	8Ω	2Ω	4Ω	8Ω	
Maximum Midband Output Power, 1 kHz, THD=1%, Dual Channel	650 W	450 W	270 W	900 W	600 W	380 W	
Rated Output Power, 20 Hz 20 kHz, THD < 0.1%	-	400 W	200 W	-	500 W	250 W	
Max. Single Channel Output Power Dynamic-Headroom, IHF-A	1150 W	660 W	350 W	1700 W	950 W	480 W	
Max. Single Channel Output Power Continuous, 1kHz	850 W	540 W	310 W	1200 W	750 W	420 W	
Maximum Bridged Output Power 1 kHz, THD=1%	-	1300 W	900 W	-	1800 W	1200 W	
Maximum RMS Voltage Swing 1 kHz, THD=1%		55.3 V			65.1 V		
Power Bandwidth, THD=1%, ref. 1kHz, half power @ 4Ω	10 Hz 30 kHz						
Voltage Gain ref. 1 kHz	32 dB						
Input Sensitivity at rated output power @ 8Ω , 1 kHz	+2.	2 dBu (1.0 V rm	ns)	+3.	1 dBu (1.11 V ı	ms)	
THD at rated output power MBW=80kHz, 1 kHz			< 0.	03 %			
MD-SMPTE, 60 Hz, 7 kHz			< 0	.1 %			
DIM 30, 3.15 kHz, 15 kHz			< 0.	05 %			
Max. Input Level	+21 dBu (8.69 Vrms)						
Crosstalk, ref. 1 kHz at rated output power			< -8	0 dB			
Frequency Response, ref. 1 kHz			10 Hz 40	kHz (± 1dB)			
Input Inpedance, active balanced			20	$k\Omega$			
Damping Factor, 1kHz			> 3	800			
Slew Rate		25 V/μs			26 V/µs		
Signal to Noise Ratio, A-weighted		106 dB			107 dB		
Output Noise, A-weighted			< -71	l dBu			
Output Stage Topology			Clas	s-AB			
Power Requirements	1	00 V, 120V, 23	OV, 240V, 50	Hz 60 Hz (fac	ctory configured	I)	
Power Consumption at $1/8$ maximum output power @ 4Ω		550 W			700 W		
Mains Fuse		OV / 230V: T10A OV / 100V: T20A			0V / 230V: T12 0V / 100V: T25		
Protections	Audio limite	ers, High tempe		F, Back-EMF, Pe s,Turn-on delay		ers, Inrush	
Cooling			Front-to-Rear	, 3-stage-fans			
Ambient Temperature Limits		+	5°C +40°C	(40°F 105°F)		
Safety Class				I			
Dimensions (WxHxD), mm			483 x 88.	1 x 421.5			
Weight	12	2.6 kg (27.8 lbs)	1	4.8 kg (32.6 lb	s)	

Optional Accesories: 2-Way crossover, internal filter card, 24dB, LR 330Hz (NRS 90249), 500Hz (NRS 90250) 800Hz (NRS 90251), 1200Hz (NRS 90252)

SL 1200



general	1	SL 1800		I	SL 2400	
oad Impedance	2 Ω	4Ω	8Ω	2 Ω	4Ω	8Ω
Maximum Midband Output Power, 1 kHz, THD=1%, Dual Channel	1250 W	900 W	550 W	1800 W	1200 W	750 W
Rated Output Power, 20 Hz 20 kHz, THD < 0.1%	-	800 W	400 W	-	1100 W	550 W
Max. Single Channel Output Power Dynamic-Headroom, IHF-A	2450 W	1400 W	700 W	3400 W	1800 W	950 W
Aax. Single Channel Output Power Continuous, 1kHz	1700 W	1100 W	630 W	2400 W	1500 W	850 W
Maximum Bridged Output Power 1 kHz, THD=1%	-	2800 W	1800 W	-	3600 W	2400 W
Maximum RMS Voltage Swing 1 kHz, THD=1%		78.8 V	1000 W		90.6 V	2400 11
Power Bandwidth, THD=1%, ref. 1kHz, half power @ 4\Omega		70.0 V	10 Hz	. 30 kHz	30.0 V	
Voltage Gain ref. 1 kHz				dB		
nput Sensitivity at rated output power @ 8Ω, 1 kHz	, E	1 dBu (1.39 Vrn			.6 dBu (1.66 Vr	-ma\
	+5	1 ubu (1.59 viii			.0 UDU (1.00 VI	1115)
'HD at rated output power MBW=80kHz, 1 kHz	< 0.03 % < 0.1 %					
MD-SMPTE, 60 Hz, 7 kHz						
DIM 30, 3.15 kHz, 15 kHz	< 0.05 %					
Max. Input Level			+21 dBu (8	•		
Crosstalk, ref. 1 kHz at rated output power				0 dB		
requency Response, ref. 1 kHz				kHz (± 1dB)		
nput Inpedance, active balanced				kΩ		
Damping Factor, 1kHz			> 3	00		
ilew Rate		27 V/μs			30 V/µs	
ignal to Noise Ratio, A-weighted		109 dB			110 dB	
Output Noise, A-weighted			<-71			
Output Stage Topology			Clas	ss-H		
Power Requirements	10	00 V, 120V, 230	OV, 240V, 50 I	Hz 60 Hz (fac	ctory configured	d)
Power Consumption at $1/8$ maximum output power @ 4Ω		700 W			850 W	
Aains Fuse		OV / 230V: T15A OV / 100V: T25A	•		0V / 230V: T15 0V / 100V: T30	
Protections	Audio limite	ers, High tempe		, Back-EMF, Pe s,Turn-on delay		ters, Inrush
Cooling			Front-to-Rear	, 3-stage-fans		
Ambient Temperature Limits		+	5°C +40°C	(40°F 105°F	-)	
afety Class						
Dimensions (WxHxD), mm			483 x 88.			

Optional Accesories: 2-Way crossover, internal filter card, 24dB, LR 330Hz (NRS 90249), 500Hz (NRS 90250) 800Hz (NRS 90251), 1200Hz (NRS 90252)

DSA Series - Multi-Channel

TECHNICAL SPECIFICATIONS

Code Maximum Middand Output Power, 14Hz, FHD-1%, 40 450 500 W VLD-500 W VLD	General			DSA 8405					DSA 8805			
Power, 1 Hz	Load Impedance	2 Ω	4Ω	8Ω			2 Ω	4Ω	8Ω			
2.0 Hz, THO < 0.3%, 4 channels driven ch	Power, 1 kHz, THD=1%,	500 W	500 W		500 W	500 W	500 W	500 W		500 W	500 W	
1 kHz, THD-1% 20 Ω 40 Ω 20 Ω 45 Ω 70 √ 100 ∨ 32 ∨ 45 ∨ 70 √ 100 ∨ 32 ∨ 45 ∨ 70 √ 100 ∨ 100 ∨ 32 ∨ 45 ∨ 70 √ 100 ∨ 100 ∨ 100 ∨ 32 ∨ 45 ∨ 70 √ 100 ∨ 100 ∨ 100 ∨ 100 ∨ 100 ∨ 100 ∨ 100 ∨ 100 ∨ 100 ∨ 100 ∨ 100 ∨ 100 ∨ 100 ∨ 100 ∨ 100 ∨ 100 ∨ 100 ∨ 100 ∨ 100 ∨ 100 ∨ 100 ∨ 100 ∨ 100 ∨ 100 ∨ 100 ∨ 100 ∨ 100 ∨ 100 ∨ 100 ∨ 100 ∨ 100 ∨ 100 ∨ 100 ∨ 100 ∨ 100 ∨ 100 ∨ 100 ∨ 100 ∨ 100 ∨ 100 ∨ 100 ∨ 100 ∨ 100 ∨ 100 ∨ 100 ∨ 100 ∨ 100 ∨ 100 ∨ 100 ∨ 100 ∨ 100 ∨ 100 ∨ 100 ∨ 100 ∨ 100 ∨ 100 ∨ 100 ∨ 100 ∨ 100 ∨ 100 ∨ 100 ∨ 100 ∨ 100 ∨ 100	20 Hz 20 kHz, THD < 0.3%, 4	450 W	450 W		450 W	450 W	450 W	450 W		450 W	450 W	
1kHz, THD=1% 0 0 0 0 0 0 0 0 0 0 0 0 0 0 0 0 0 0 0 0 0 0 0 0 0 0 0 0 0 0 0 0 0 0 0 0 0 0 0 0 0 0 0 0 0 0 0 0 0 0 0 0 0 0 0 0 0 0 0 0 0 0 0 0 0 0 0 0 0 0 0 0 0 0 0 0 0 0 0 0 0 0 0 0 0 0 0 0 0 0 0 0 0 0 0 <		-	1000 W	1000 W			-	1000 W	1000 W			
rafed power, 1 kHz Power Bandwidth, THD=1%, ref. 1 kHz Power Requirements Power Requirements		32 V		45 V	70 V	100 V	32 V	•	45 V	70 V	100 V	
Voltage Gain ref. 1 kHz Sa2 dB Sa3 dB Sa6 dB Sa2 dB Sa6 dB	•											
THD at rated output power MBW+80kHz, 1 kHz IMD-SMPTE, 60 Hz, 7 kHz DIM 30, 3.15 kHz, 15 kHz Crosstalk, ref. 1 kHz at rated output power Ref. 1 kHz, 8 Ω load Ref. 1 kHz, 8 Ω Ref.		10	Hz 25 k	Hz	50 Hz	. 25 kHz	10) Hz 25 k	Hz	50 Hz	. 25 kHz	
MBW+80kHz, 1 kHz IMD-SMPTE, 60 Hz, 7 kHz DIM 30, 3.15 kHz, 15 kHz Ax. Input Level Frequency Response, ref. 1 kHz at rated output power Frequency Response, ref. 1 kHz, 8 Ω load Imput Inpedance, active balanced Damping Factor, 1 kHz, 8 Ω Signal to Noise Ratio, A-weighted 98 dB 100 dB 104 dB	Voltage Gain ref. 1 kHz		32 dB		33 dB	36 dB		32 dB		33 dB	36 dB	
Max Input Level State			< 0.05 %									
Max. Input Level +22 dBu (9.76 Vrms) Crosstalk, ref. 1 kHz, a trated output power +22 dBu (9.76 Vrms) Frequency Response, ref. 1 kHz, 8 Ω load 15 Hz 30 kHz (± 1dB) Input Inpedance, active balanced 20 kΩ Damping Factor, 1 kHz, 8 Ω 28 V/μs Siew Rate 28 V/μs Signal to Noise Ratio, A-weighted 98 dB 100 dB 106 dB 98 dB 100 dB 104 dB 40 dB	IMD-SMPTE, 60 Hz, 7 kHz		< 0.05 %									
Crosstalk, ref. 1 kHz at rated output power < 80 dB	DIM 30, 3.15 kHz, 15 kHz					< 0.0	2 %					
Frequency Response, ref. 1 kHz at rated output power 15 Hz 30 kHz (± 1dB) Frequency Response, ref. 1 kHz, 8 Ω load 15 Hz 30 kHz (± 1dB) Input Inpedance, active balanced 20 kΩ Damping Factor, 1kHz, 8 Ω 28 V/µs Signal to Noise Ratio, A-weighted 98 dB 100 dB 104 dB 98 dB 100 dB 104 dB 106 dB 104 dB 106 dB 104 dB 104 dB	Max. Input Level					+22 dBu (9	.76 Vrms)					
ref. 1 kHz, 8 Ω load Input Inpedance, active balanced 20 kΩ Damping Factor, 1 kHz, 8 Ω > 24 V Siew Rate 28 V/µs Signal to Noise Ratio, Aweighted 98 dB 100 dB 104 dB 98 dB 100 dB 104 dB 106 dB 106 dB 1	•					< -80	dB					
Damping Factor, 1kHz, 8 Ω > 240 Siew Rate 28 V/μs Signal to Noise Ratio, A-weighted 98 dB 100 dB 104 dB 98 dB 100 dB 98 dB 100 dB 104 dB 106 dB 98 dB 100 dB 106 dB 98 dB 100 dB 40 dB 40 dB 406 dB 40 dB 406 dB 40						15 Hz 30 k	Hz (± 1dB)					
Slew Rate Slew Rate Signal to Noise Ratio, A-weighted 98 dB 100 dB 104 dB 106 dB 98 dB 100 dB 104 dB 106 dB 106 dB 100 dB 104 dB 106 dB 100 dB 104 dB 106 dB 100 dB	Input Inpedance, active balanced					20 k	Ω					
Signal to Noise Ratio, A-weighted 98 dB 100 dB 104 dB 106 dB 98 dB 100 dB 46 dBu	Damping Factor, $1\text{kHz}, 8\Omega$					> 24	10					
Output Noise, A-weighted 4-66 dBu Class-D Power Requirements Power Consumption at 1/8 maximum output Audio Limiters, High Temperature, DC, HF, Short Circuit, Peak Current Limiters, Inrush Current Limiters, Turn-on Delay, Mains Circuit Breaker Protection, Mains Over/Undervoltage Protection Cooling Front-to-Rear, temperature controlled fans Ambient Temperature Limits Fafety Class J Water Consumption at 1/8 maximum output Audio Limiters, High Temperature, DC, HF, Short Circuit, Peak Current Limiters, Inrush Current Limiters, Turn-on Delay, Mains Circuit Breaker Protection, Mains Over/Undervoltage Protection Front-to-Rear, temperature controlled fans Ambient Temperature Limits 481 x 88.0 x 421	Slew Rate					28 V,	/µs					
Output Stage Topology Power Requirements 220-240V, 50-60 Hz or 120 V, 50-60 Hz or 100 V, 50-60 Hz Power Consumption at 1/8 maximum output Protections Audio Limiters, High Temperature, DC, HF, Short Circuit, Peak Current Limiters, Inrush Current Limiters, Turn-on Delay, Mains Circuit Breaker Protection, Mains Over/Undervoltage Protection Cooling Front-to-Rear, temperature controlled fans Ambient Temperature Limits 5°C+40°C (40°F105°F) Safety Class I Dimensions (WxHxD), mm	Signal to Noise Ratio, A-weighted	98 dB	1	00 dB	104 dB	106 dB	98 dB	10	00 dB	104 dB	106 dB	
Power Requirements 220-240V, 50-60 Hz or 100 V, 50-60 Hz Power Consumption at 1/8 maximum output Protections Audio Limiters, High Temperature, DC, HF, Short Circuit, Peak Current Limiters, Inrush Current Limiters, Turn-on Delay, Mains Circuit Breaker Protection, Mains Over/Undervoltage Protection Cooling Front-to-Rear, temperature controlled fans Ambient Temperature Limits +5°C+40°C (40°F105°F) Safety Class I Dimensions (WxHxD), mm	Output Noise, A-weighted	< -66 dBu	< -	65 dBu	< -65 dBu	< -64 dBu	< -66 dBu	< -(35 dBu			
Power Consumption at 1/8 maximum output 490 W 930 W Protections Audio Limiters, High Temperature, DC, HF, Short Circuit, Peak Current Limiters, Inrush Current Limiters, Turn-on Delay, Mains Circuit Breaker Protection, Mains Over/Undervoltage Protection Cooling Front-to-Rear, temperature controlled fans Ambient Temperature Limits +5 °C+40 °C (40 °F105 °F) Safety Class I Dimensions (WxHxD), mm 481 x 88.0 x 421	Output Stage Topology					Class	s-D					
at 1/8 maximum output Protections Audio Limiters, High Temperature, DC, HF, Short Circuit, Peak Current Limiters, Inrush Current Limiters, Turn-on Delay, Mains Over/Undervoltage Protection Cooling Front-to-Rear, temperature controlled fans Ambient Temperature Limits Front-to-Rear, temperature Controlled fans I Dimensions (WxHxD), mm AB1 x 88.0 x 421	Power Requirements			220-	240V, 50-60	Hz or 120 V,	50-60 Hz or 10	00 V, 50-60	Hz			
Circuit Breaker Protection, Mains Over/Undervoltage Protection Cooling Front-to-Rear, temperature controlled fans Ambient Temperature Limits +5°C+40°C (40°F105°F) Safety Class I Dimensions (WxHxD), mm 481 x 88.0 x 421	•			490 W					930 W			
Ambient Temperature Limits +5 °C+40 °C (40 °F105 °F) Safety Class I Dimensions (WxHxD), mm 481 x 88.0 x 421	Protections	Audio Limit	ers, High Te							Turn-on Dela	ay, Mains	
Safety Class I Dimensions (WxHxD), mm 481 x 88.0 x 421	Cooling				Front-to-	Rear, tempera	ature controlle	d fans				
Dimensions (WxHxD), mm 481 x 88.0 x 421	Ambient Temperature Limits	+5 °C+40 °C (40 °F105 °F)										
	Safety Class					I						
Weight 11.1 kg (24.3 lbs) 13.9 kg (28.7 lbs)	Dimensions (WxHxD), mm					481 x 88.	0 x 421					
	Weight		1	1.1 kg (24.3 lb	os)			13	.9 kg (28.7 lbs)		

DSA 8805



General			DSA 8410					
Load Impedance	2 Ω	4Ω	8Ω	70 V / 5Ω	100 V / 10Ω			
Maximum Midband Output Power, 1 kHz, THD=1%, 4 channels driven	1000 W	1000 W	500 W VLD:1000 W	1000 W	1000 W			
Rated Output Power, 20 Hz 20 kHz, THD <0.3%, 4 channels driven	900 W	900 W	450 W VLD:900 W	900 W	900 W			
Maximum Bridged Output Power 1 kHz, THD=1%	-	2000 W	2000 W	2000 W / 10 Ω	2000 W /20 Ω			
Maximum RMS Voltage Swing 1 kHz, THD=1%	45 V	6	3 V	70 V	100 V			
Input Sensitivity, rated power, 1 kHz	1.1 V (+3.0 dBu)	1. (+6.		55 V 0 dBu)				
Power Bandwidth, THD=1%, ref. 1kHz, half power @ rated load		10 Hz 25 kHz		50 Hz .	25 kHz			
Voltage Gain ref. 1 kHz		32 dB		33 dB	36 dB			
THD at rated output power MBW=80kHz, 1 kHz	< 0.05 %							
IMD-SMPTE, 60 Hz, 7 kHz			< 0.05 %					
DIM 30, 3.15 kHz, 15 kHz			< 0.02 %					
Max. Input Level			+22 dBu (9.76 Vrr	ns)				
Crosstalk, ref. 1 kHz at rated output power			< -80 dB					
Frequency Response, ref. 1 kHz, 8Ω load		1	5 Hz 30 kHz (± 3	1dB)				
Input Inpedance, active balanced			20 kΩ					
Damping Factor, 1kHz , 8Ω			> 240					
Slew Rate			28 V/µs					
Signal to Noise Ratio, A-weighted	101 dB	10	3 dB	104 dB	106 dB			
Output Noise, A-weighted	< -66 dBu	< -6	5 dBu	< -65 dBu	< -64 dBu			
Output Stage Topology			Class-D					
Power Requirements	2:	20-240V, 50-60 F	Hz or 120 V, 50-60	Hz or 100 V, 50-60	Hz			
Power Consumption at 1/8 maximum output			840 W					
Protections				t, Peak Current Limi on, Mains Over/Unde				
Cooling		Front-to-R	ear, temperature c	ontrolled fans				
Ambient Temperature Limits		+5 °(C+40 °C (40 °F	105°F)				
Safety Class			I					
Dimensions (WxHxD), mm			481 x 88.0 x 42	1				
Weight			11.1 kg (24.3 lbs	s)				

DSA Series - Dual-Channel

TECHNICAL SPECIFICATIONS

General		DSA 8204		DSA 8206				
Load Impedance	2Ω	4Ω	8Ω	2Ω	4Ω	8Ω		
Maximum Midband Output Power, 1 kHz, THD=1%, Dual Channel	650 W	450 W	270 W	900 W	600 W	380 W		
Rated Output Power, 20 Hz 20 kHz, THD < 0.1%	-	400 W	200 W	-	500 W	250 W		
Max. Single Channel Output Power Dynamic-Headroom, IHF-A	1150 W	660 W	350 W	1700 W	950 W	480 W		
Max. Single Channel Output Power Continuous, 1kHz	850 W	540 W	310 W	1200 W	750 W	420 W		
Maximum Bridged Output Power 1 kHz, THD=1%	-	1300 W	900 W	-	1800 W	1200 W		
Maximum RMS Voltage Swing 1 kHz, THD=1%		55.3 V			65.1 V			
Power Bandwidth, THD=1%, ref. 1kHz, half power @ 4Ω			10 Hz	z 30 kHz				
Voltage Gain ref. 1 kHz			;	32 dB				
Input Sensitivity at rated output power @ 8Ω , 1 kHz	+2.2	dBu (1.0 V r	ms)	+3	3.1 dBu (1.11 V	rms)		
THD at rated output power MBW=80kHz, 1 kHz			<	0.03 %				
IMD-SMPTE, 60 Hz, 7 kHz			<	0.1 %				
DIM 30, 3.15 kHz, 15 kHz			<	0.05 %				
Max. Input Level			+21 dBı	ı (8.69 Vrms)				
Crosstalk, ref. 1 kHz at rated output power	<-80 dB							
Frequency Response, ref. 1 kHz			10 Hz 4	40 kHz (± 1dB)			
Input Inpedance, active balanced				20 kΩ				
Damping Factor, 1kHz			:	> 300				
Slew Rate		25 V/µs			26 V/µs			
Signal to Noise Ratio, A-weighted		106 dB			107 dB			
Output Noise, A-weighted			< -	71 dBu				
Output Stage Topology			C	lass-AB				
Power Requirements	10	00 V, 120V, 2	30V, 240V, 5	0 Hz 60 Hz	(factory configur	ed)		
Power Consumption at 1/8 maximum output power @ 4Ω		550 W			700 W			
Mains Fuse		/ / 230V: T10 V / 100V: T20			40V / 230V: T12 20V / 100V: T25			
Protections	Audio lii			DC, HF, Back-E imiters,Turn-o	MF, Peak curren n delay	t limiters,		
Cooling			Front-to-Re	ear, 3-stage-fa	ns			
Ambient Temperature Limits			+5°C +40°	°C (40°F 10	5°F)			
Safety Class				I				
Dimensions (WxHxD), mm			483 x 8	38.1 x 421.5				
Weight	12	.6 kg (27.8 lb	s)		14.8 kg (32.6 lb	s)		
Remote Power On		Power r	emote via sw	itch, delay tim	e selectable			
Signal Processing			Lo-Cut 50Hz	/ 18dB, switch	nable			
Ontingel Assessmine								

Optional Accesories: 2-Way crossover, internal filter card, 24dB, LR 330Hz (NRS 90249), 500Hz (NRS 90250) 800Hz (NRS 90251), 1200Hz (NRS 90252)

DSA 8212



Load impedance 2 0 4 0 8 0 2 0 4 0 1 0 Maximum Midhand Output Power, 1 kHz, THD = 1%, Dual Channel 1 250 W 500 W 550 W 1800 W 1 200 W 7 50 W Rated Output Power, 20 Hz, 20 kHz, THD = 0.1% 2 450 W 400 W 700 W 300 W 1 00 W 550 W 850 W 950 W	General		DSA 8209		DSA 8212		
Rated Output Power, 20 Hz 20 kHz, THD < 0.1%	Load Impedance	2 Ω	4Ω	8Ω	2Ω	4Ω	8Ω
Max. Single Channel Output Power Dynamic Headroom, IHF-A 2450 W 1400 W 700 W 3400 W 1800 W 950 W Max. Single Channel Output Power Londinuous, 1kHz 1700 W 1100 W 630 W 2400 W 1500 W 2400 W Maximum Bridged Output Power 1kHz, THD-1% - 2800 W 1800 W - 3600 W 2400 W Power Bandwidth, THD=1%, ref. 1kHz, half power @ 4Ω 78.8 V 90.6 V 90.6 V 90.6 V Voltage Gain ref. 1 kHz 181 degrate output power MBW-80kHz, 1 kHz +5.1 dBu (1.39 Vms) +6.6 dBu (1.66 Vms) - IMD-SMPTE, 60 Hz, 7 kHz +5.1 dBu (1.39 Vms) +6.6 dBu (1.66 Vms) - - - - - - - - - - - - - - - - - - - - - - - - - - - - - - - - - - - - - - - - - - - - <t< th=""><th>Maximum Midband Output Power, 1 kHz, THD=1%, Dual Channel</th><th>1250 W</th><th>900 W</th><th>550 W</th><th>1800 W</th><th>1200 W</th><th>750 W</th></t<>	Maximum Midband Output Power, 1 kHz, THD=1%, Dual Channel	1250 W	900 W	550 W	1800 W	1200 W	750 W
Max. Single Channel Output Power Continuous, 1kHz 1700 W 1100 W 630 W 2400 W 1500 W 850 W Maximum Bridged Output Power 1 kHz, THD-1% 2800 W 1800 W 3600 W 2400 W Power Bandwidth, THD-13%, ref. 1kHz, half power @ 4Ω 78.8 V 90.6 V Voltage Gain ref. 1 kHz 110 Hz30 kHz 32 dB Imput Sensitivity at rated output power @ 6Ω, 1 kHz +5.1 dBu (1.39 Vrms) +6.6 dBu (1.66 Vrms) THD at rated output power MBW-80kHz, 1 kHz +5.1 dBu (1.39 Vrms) +6.6 dBu (1.66 Vrms) IMD-SMPTE, 60 Hz, 7 kHz -0.03 %	Rated Output Power, 20 Hz 20 kHz, THD < 0.1%	-	800 W	400 W	-	1100 W	550 W
Maximum Bridged Output Power 1 kHz, THD=1% 2800 W 1800 W 3600 W 2400 W	Max. Single Channel Output Power Dynamic-Headroom, IHF-A	2450 W	1400 W	700 W	3400 W	1800 W	950 W
Maximum RMS Voltage Swing 1 kHz, THD-1% 78.8 V 90.6 V Power Bandwidth, THD-1%, ref. 1kHz, half power @ 4Ω 10 Hz 30 kHz Voltage Gain ref. 1 kHz 32 dB Input Sensitivity at rated output power @ 8Ω, 1 kHz +5.1 dBu (1.39 Vrms) +6.6 dBu (1.66 Vrms) THD at rated output power MBW+80kHz, 1 kHz < 0.03 %	Max. Single Channel Output Power Continuous, 1kHz	1700 W	1100 W	630 W	2400 W	1500 W	850 W
Power Bandwidth, THD=1%, ref. 1kHz, half power @ 4Ω 10 Hz 30 kHz Voltage Gain ref. 1 kHz 32 dB Input Sensitivity at rated output power @ 80, 1 kHz +5.1 dBu (1.39 Vrms) +6.6 dBu (1.66 Vrms) THD at rated output power MBW+80kHz, 1 kHz +5.1 dBu (1.39 Vrms) +6.6 dBu (1.66 Vrms) IMD-SMPTE, 60 Hz, 7 kHz <0.03 %	Maximum Bridged Output Power 1 kHz, THD=1%	-	2800 W	1800 W	-	3600 W	2400 W
Voltage Gain ref. 1 kHz 32 dB Input Sensitivity at rated output power @ 80, 1 kHz +5.1 dBu (1.39 Vrms) +6.6 dBu (1.66 Vrms) THD at rated output power MBW-80kHz, 1 kHz < 0.03 %	Maximum RMS Voltage Swing 1 kHz, THD=1%		78.8 V			90.6 V	
Input Sensitivity at rated output power @ 80, 1 kHz	Power Bandwidth, THD=1%, ref. 1kHz, half power @ 4Ω			10 Hz	z 30 kHz		
THD at rated output power MBW+80kHz, 1 kHz < 0.03 % IMD-SMPTE, 60 Hz, 7 kHz < 0.1 % DIM 30, 3.15 kHz, 15 kHz < 0.05 % Max. Input Level +21 dBu (8.69 Vrms) Crosstalk, ref. 1 kHz at rated output power < 80 dB Frequency Response, ref. 1 kHz 10 Hz 40 kHz (± 1 dB) Input Input Input Inpedance, active balanced 20 kΩ Damping Factor, 1 kHz > 300 Slew Rate 27 V/µs 30 V/µs Signal to Noise Ratio, A-weighted 109 dB 110 dB Output Noise, A-weighted < 71 dBu Output Noise, A-weighted < 71 dBu Power Requirements 100 V, 120V, 230V, 240V, 50 Hz 60 Hz (factory configured) Power Requirements 100 V, 120V, 230V, 240V, 50 Hz 60 Hz (factory configured) Power Consumption at 1/8 maximum output power @ 4 Ω 700 W 850 W Mains Fuse 240V / 230V: 115AH, 120V / 100V: 125AH 120V / 100V: 130AH Protections Audio limiters, High temperature, DC, HF, Back-EMF, Peak current limiters, Inrustructurent limiters, Irrun-to-Rear, 3-stage-fans Ambient Temperature Limits +5°C +40°C (40°F 105°F) Safety Class	Voltage Gain ref. 1 kHz			;	32 dB		
MD-SMPTE, 60 Hz, 7 kHz	Input Sensitivity at rated output power @ 8Ω, 1 kHz	+5.1	dBu (1.39 Vı	rms)	+6	6.6 dBu (1.66 V	rms)
DIM 30, 3.15 kHz, 15 kHz	THD at rated output power MBW=80kHz, 1 kHz			<	0.03 %		
Max. Input Level +21 dBu (8.69 Vrms) Crosstalk, ref. 1 kHz at rated output power < -80 dB Frequency Response, ref. 1 kHz 10 Hz 40 kHz (± 1dB) Input Inpedance, active balanced 20 kΩ Damping Factor, 1kHz > 300 Siew Rate 27 V/μs 30 V/μs Signal to Noise Ratio, A-weighted 109 dB 110 dB Output Noise, A-weighted < -71 dBu Output Stage Topology Class H Power Requirements 100 V, 120V, 230V, 240V, 50 Hz 60 Hz (factory configured) Power Consumption at 1/8 maximum output power @ 4 Ω 700 W 850 W Mains Fuse 240V/230V: T15AH, 240V/230V: T15AH, 120V/100V: T25AH 120V/100V: T30AH Protections Audio limiters, High temperature, DC, HF, Back-EMF, Peak current limiters, Inrush current limiters, Iurn-on delay Cooling Front-to-Rear, 3-stage-fans Ambient Temperature Limits +5°C +40°C (40°F 105°F) Safety Class I Dimensions (WxHxD), mm 483 x 88.1 x 421.5 Weight 16.3 kg (35.9 lbs) 17.7 kg (39.0 lbs) Remote Power On Power remote via switch, delay time selectable	IMD-SMPTE, 60 Hz, 7 kHz			<	0.1%		
Crosstalk, ref. 1 kHz at rated output power < 80 dB Frequency Response, ref. 1 kHz 10 Hz 40 kHz (± 1dB) Input Inpedance, active balanced 20 kΩ Damping Factor, 1kHz > 300 Slew Rate 27 V/μs 30 V/μs Signal to Noise Ratio, A-weighted 109 dB 110 dB Output Noise, A-weighted < -71 dBu Output Stage Topology Class -H Power Requirements 100 V, 120V, 230V, 240V, 50 Hz 60 Hz (factory configured) Power Consumption at 1/8 maximum output power @ 4 Ω 700 W 850 W Mains Fuse 240V / 230V: T15AH, 120V / 100V: T25AH 120V / 100V: T30AH Protections Audio limiters, High temperature, DC, HF, Back-EMF, Peak current limiters, Inrush current limiters, Iurn-on delay Cooling Front-to-Rear, 3-stage-fans Ambient Temperature Limits +5°C +40°C (40°F 105°F) Safety Class I Dimensions (WxHxD), mm 483 x 88.1 x 421.5 Weight 16.3 kg (35.9 lbs) 17.7 kg (39.0 lbs) Remote Power On Power remote via switch, delay time selectable	DIM 30, 3.15 kHz, 15 kHz			<	0.05 %		
Frequency Response, ref. 1 kHz 10 Hz 40 kHz (± 1dB) Input Inpedance, active balanced 20 kΩ Damping Factor, 1 kHz > 300 Slew Rate 27 V/μs 30 V/μs Signal to Noise Ratio, A-weighted 109 dB 110 dB Output Noise, A-weighted < -71 dBu	Max. Input Level	+21 dBu (8.69 Vrms)					
Input Inpedance, active balanced 20 kΩ	Crosstalk, ref. 1 kHz at rated output power	<-80 dB					
Damping Factor, 1kHz > 300 Slew Rate 27 V/μs 30 V/μs Signal to Noise Ratio, A-weighted 109 dB 110 dB Output Noise, A-weighted <-71 dBu	Frequency Response, ref. 1 kHz	10 Hz 40 kHz (± 1dB)					
Slew Rate 27 V/μs 30 V/μs Signal to Noise Ratio, A-weighted 109 dB 110 dB Output Noise, A-weighted < -71 dBu Output Stage Topology Class-H Power Requirements 100 V, 120V, 230V, 240V, 50 Hz 60 Hz (factory configured) Power Consumption at 1/8 maximum output power @ 4 Ω 700 W 850 W Mains Fuse 240V / 230V: T15AH, 120V / 100V: T25AH 240V / 230V: T15AH, 120V / 100V: T30AH Protections Audio limiters, High temperature, DC, HF, Back-EMF, Peak current limiters, Inrush current limiters, Inrush current limiters, Inrush current limiters, Turn-on delay Cooling Front-to-Rear, 3-stage-fans Ambient Temperature Limits +5°C +40°C (40°F 105°F) Safety Class I Dimensions (WxHxD), mm 483 x 88.1 x 421.5 Weight 16.3 kg (35.9 lbs) 17.7 kg (39.0 lbs) Remote Power On Power remote via switch, delay time selectable	Input Inpedance, active balanced	20 kΩ					
Signal to Noise Ratio, A-weighted 109 dB 110 dB Output Noise, A-weighted <-71 dBu Output Stage Topology Class-H Power Requirements 100 V, 120V, 230V, 240V, 50 Hz 60 Hz (factory configured) Power Consumption at 1/8 maximum output power @ 4 Ω 700 W 850 W Mains Fuse 240V / 230V: T15AH, 120V / 100V: T25AH 120V / 100V: T30AH Protections Audio limiters, High temperature, DC, HF, Back-EMF, Peak current limiters, Inrush current limiters, Turn-on delay Cooling Front-to-Rear, 3-stage-fans Ambient Temperature Limits +5°C +40°C (40°F 105°F) Safety Class I Dimensions (WxHxD), mm 483 x 88.1 x 421.5 Weight 16.3 kg (35.9 lbs) 17.7 kg (39.0 lbs) Remote Power On Power remote via switch, delay time selectable	Damping Factor, 1kHz			:	> 300		
Output Noise, A-weighted < -71 dBu	Slew Rate		27 V/μs			30 V/µs	
Output Stage Topology Class-H Power Requirements 100 V, 120V, 230V, 240V, 50 Hz 60 Hz (factory configured) Power Consumption at 1/8 maximum output power @ 4 Ω 700 W 850 W Mains Fuse 240V / 230V: T15AH, 120V / 100V: T25AH 240V / 230V: T15AH, 120V / 100V: T30AH Protections Audio limiters, High temperature, DC, HF, Back-EMF, Peak current limiters, Inrush current limiters, Turn-on delay Cooling Front-to-Rear, 3-stage-fans Ambient Temperature Limits +5°C +40°C (40°F 105°F) Safety Class I Dimensions (WxHxD), mm 483 x 88.1 x 421.5 Weight 16.3 kg (35.9 lbs) 17.7 kg (39.0 lbs) Remote Power On Power remote via switch, delay time selectable	Signal to Noise Ratio, A-weighted		109 dB			110 dB	
Power Requirements 100 V, 120V, 230V, 240V, 50 Hz 60 Hz (factory configured) Power Consumption at 1/8 maximum output power @ 4 Ω 700 W 850 W Mains Fuse 240V / 230V: T15AH, 120V / 100V: T25AH 240V / 230V: T15AH, 120V / 100V: T30AH Protections Audio limiters, High temperature, DC, HF, Back-EMF, Peak current limiters, Inrush current limiters, Turn-on delay Cooling Front-to-Rear, 3-stage-fans Ambient Temperature Limits +5°C +40°C (40°F 105°F) Safety Class I Dimensions (WxHxD), mm 483 x 88.1 x 421.5 Weight 16.3 kg (35.9 lbs) 17.7 kg (39.0 lbs) Remote Power On Power remote via switch, delay time selectable	Output Noise, A-weighted			< -	-71 dBu		
Power Consumption at 1/8 maximum output power @ 4 Ω 700 W 850 W Mains Fuse 240V / 230V: T15AH, 120V / 100V: T25AH 240V / 230V: T15AH, 120V / 100V: T30AH Protections Audio limiters, High temperature, DC, HF, Back-EMF, Peak current limiters, Inrush current limiters, Turn-on delay Cooling Front-to-Rear, 3-stage-fans Ambient Temperature Limits +5°C +40°C (40°F 105°F) Safety Class I Dimensions (WxHxD), mm 483 x 88.1 x 421.5 Weight 16.3 kg (35.9 lbs) 17.7 kg (39.0 lbs) Remote Power On Power remote via switch, delay time selectable	Output Stage Topology			C	Class-H		
Mains Fuse 240V / 230V: T15AH, 120V / 100V: T25AH 240V / 230V: T15AH, 120V / 100V: T30AH Protections Audio limiters, High temperature, DC, HF, Back-EMF, Peak current limiters, Inrush current limiters, Turn-on delay Cooling Front-to-Rear, 3-stage-fans Ambient Temperature Limits +5°C +40°C (40°F 105°F) Safety Class I Dimensions (WxHxD), mm 483 x 88.1 x 421.5 Weight 16.3 kg (35.9 lbs) 17.7 kg (39.0 lbs) Remote Power On Power remote via switch, delay time selectable	Power Requirements	10	00 V, 120V, 2	30V, 240V, 5	0 Hz 60 Hz	(factory configu	red)
Protections Audio limiters, High temperature, DC, HF, Back-EMF, Peak current limiters, Inrush current limiters, Turn-on delay Cooling Front-to-Rear, 3-stage-fans Ambient Temperature Limits +5°C +40°C (40°F 105°F) Safety Class I Dimensions (WxHxD), mm 483 x 88.1 x 421.5 Weight 16.3 kg (35.9 lbs) 17.7 kg (39.0 lbs) Remote Power On	Power Consumption at 1/8 maximum output power @ 4Ω		700 W			850 W	
Cooling Front-to-Rear, 3-stage-fans Ambient Temperature Limits +5°C +40°C (40°F 105°F) Safety Class I Dimensions (WxHxD), mm 483 x 88.1 x 421.5 Weight 16.3 kg (35.9 lbs) 17.7 kg (39.0 lbs) Remote Power On Power remote via switch, delay time selectable	Mains Fuse		•				
Ambient Temperature Limits +5°C +40°C (40°F 105°F) Safety Class I Dimensions (WxHxD), mm 483 x 88.1 x 421.5 Weight 16.3 kg (35.9 lbs) 17.7 kg (39.0 lbs) Remote Power On Power remote via switch, delay time selectable	Protections	Audio lii					it limiters,
Safety Class I Dimensions (WxHxD), mm 483 x 88.1 x 421.5 Weight 16.3 kg (35.9 lbs) 17.7 kg (39.0 lbs) Remote Power On Power remote via switch, delay time selectable	Cooling			Front-to-Re	ear, 3-stage-fa	ns	
Dimensions (WxHxD), mm 483 x 88.1 x 421.5 Weight 16.3 kg (35.9 lbs) 17.7 kg (39.0 lbs) Remote Power On Power remote via switch, delay time selectable	Ambient Temperature Limits			+5°C +40°	°C (40°F 10	5°F)	
Weight16.3 kg (35.9 lbs)17.7 kg (39.0 lbs)Remote Power OnPower remote via switch, delay time selectable	Safety Class				I		
Remote Power On Power remote via switch, delay time selectable	Dimensions (WxHxD), mm			483 x 8	38.1 x 421.5		
	Weight	16	.3 kg (35.9 lb	os)		17.7 kg (39.0 lb	os)
Signal Processing Lo-Cut 50Hz / 18dB, switchable	Remote Power On		Power	remote via sw	itch, delay tim	e selectable	
	Signal Processing			Lo-Cut 50Hz	/ 18dB, switch	nable	

Optional Accesories: 2-Way crossover, internal filter card, 24dB, LR 330Hz (NRS 90249), 500Hz (NRS 90250) 800Hz (NRS 90251), 1200Hz (NRS 90252)

PCL Series

TECHNICAL SPECIFICATIONS

PCL 1125T



General	PCL 1415 PCL 1245 PCL 1240T								
Load Impedance	8Ω	4Ω	8Ω	4Ω	8Ω	4Ω	100 V	70 V	50 V
Max. Midband Output (THD < 0.2 %, 20 Hz20 kHz)	100 W	160 W	300 W	480 W	215 W	430 W		430 W	
Rated Output Power (THD < 0.2 %, 20 Hz20 kHz)	75 W	150 W	225 W	450 W	200 W	400 W		400W	
Channels		4	2	2			2		
Max. RMS Voltage Swing (THD = 1 %, 1 kHz)	32	.1 V	44.	7 V	44	.7 V	117 V	82 V	59 V
Voltage Gain (at 1 kHz)	30	dB	34.3	3 dB	34.	3 dB	42.2 dB	39.1 dB	36.2 dB
Power Handling (at 1/8 max. output power, limited pink)	-	385 W	-	530W	-	-	545 W	-	-
Input Sensitivity (at ROP or Voltage, 1 kHz)	0 dBu (775 mV)								
THD (MBW = 80 kHz, 1 kHz)	< 0.1 %								
Frequency Response (-1 dB, ref. 1 kHz)	< 10 Hz – 40 kHz 65 Hz – 40 kHz								
Input Impedance (20 Hz20 kHz symmetr.)					> 20 kΩ				
Damping Factor (at $100 \text{Hz} / 1 \text{kHz}, 4 \Omega$)		> 2	250		> 2	250		-	
Signal to Noise Ratio S/N (A-weighted)	10	1 dB	104	l dB			103 dB		
Power Requirements				230	V / 50 Hz –	60 Hz			
Protection	audio limiters, thermal overload, peak current limiters, power-on delay								
Cooling	front to rear								
Safety Class	I								
Dimensions (WxHxD), mm	483 x 88 x 405 mm, 19" / 2 HU								
Weight	18 kg 16.5 kg 26 kg								

PCL 1415



General		PCL 1225T PCL 11						.25T	
Load Impedance	8Ω	4 Ω	4Ω 100 V 70 V 50 V				70 V	50 V	
Max. Midband Output (THD < 0.2 %, 20 Hz20 kHz)	135 W	270 W		270 W			270 W		
Rated Output Power (THD < 0.2 %, 20 Hz20 kHz)	125 W	250 W	250 W 40 Ω	250 W 19.6 Ω	250 W 10 Ω	250 W 40 Ω	250 W 19.6 Ω	250 W 40 Ω	
Channels			2				1		
Max. RMS Voltage Swing (THD = 1 %, 1 kHz)	35	.4 V	117 V	82 V	59 V	117 V	82 V	59 V	
Voltage Gain (at 1 kHz)	32.	2 dB	42.2 dB	39.1 dB	36.2 dB	42.2 dB	39.1 dB	36.2 dB	
Power Handling (at 1/8 max. output power, limited pink)	-	-	330 W	-	-	170 W	-	-	
Input Sensitivity (at ROP or Voltage, 1 kHz)	0 dBu (775 mV)								
THD (MBW = 80 kHz, 1 kHz)	< 0.1 %								
Frequency Response (-1 dB, ref. 1 kHz)				65 Hz -	- 40 kHz				
Input Impedance (20 Hz20 kHz symmetr.)				> 20	0 kΩ				
Damping Factor (at $100 \text{Hz} / 1 \text{kHz}, 4 \Omega$)	> 2	250		-			-		
Signal to Noise Ratio S/N (A-weighted)			103 dB				103 dB		
Power Requirements				230 V / 50	Hz – 60 Hz				
Protection	ā	udio limite	rs, thermal	overload, p	eak current	limiters, po	wer-on dela	ау	
Cooling	front to rear								
Safety Class		ı							
Dimensions (WxHxD), mm		483 x 88 x 405 mm, 19" / 2 HU							
Weight	23.5 kg 16.5 kg								

DPA 4000 Series

TECHNICAL SPECIFICATIONS

General	DPA 4410	DPA 4411	DPA 4120	DPA 4140		
Load Impedance	'	V, 50 Ω / 70 V V, 4 Ω / 20 V	50 Ω / 100 V, 25 Ω / 70 V 12.5 Ω / 50 V, 4 Ω / 28 V	25 Ω / 100 V, 12.5 Ω / 70 V 6.25 Ω / 50 V, 4 Ω / 40 V		
Rated Output Power (Mains)	(acc. to IEC 2 2 x 200 W c	00 W 268-3 / 19.4) configurable 00 W configurable	200 W (acc. to IEC 268-3 / 19.4)	400 W (acc. to IEC 268-3 / 19.4)		
Power Output Characteristics		balance	d, floating			
Input Characteristics		bala	anced			
Input Sensitivity		775 m	V / 0 dBu			
Input Impedance		≥ 1	.0 kΩ			
Distortion @ 1 kHz and Nom. Outp. Power		≤	1 %			
Interference Voltage (A)		≤ 1.2 m\	//-56 dBu			
Frequency Response		60 Hz	20 kHz			
Load Impedance (monitor)		60	00 Ω			
Nominal Output Voltage (monitor)		2 V / +	8.2 dBu			
Output Characteristics (monitor)	unbalanced					
Output Stage Topology	Class-AB, Transformer, Floating					
Power Requirements	$115V/230VAC,\pm10\%/50$ - $60Hz$ or $24VDC,$ - $10/\pm30\%$					
Mains Power Consumption	1010 VA at n	ominal output	520 VA at nominal output	1020 VA at nominal output		
	377 VA driv	en at -10 dB	200 VA driven at -10 dB	380 VA driven at -10 dB		
	62 VA no signal	67 VA no signal	30 VA no signal	44 VA no signal		
24 V DC Power Consumption	18 A at non	ninal output	9.1 A at nominal output	17.3 A at nominal output		
	7.5 A drive	n at -10 dB	3.7 A driven at -10 dB	7.1 A driven at -10 dB		
	1.0 A no signal / 2.5 mA in stand-by					
Protection		High Temperature, Inrush C	Current Limiters, Short Circuit			
Cooling		Front-to-Rear, tem	perature controlled			
Ambient Temperature Limits		+5° C +40° C	C (40° F 105° F)			
Safety Class			I			
Dimensions (WxHxD), mm		483 x 132 x 34	5 mm, 19" / 3 HU			
Installation Depth without Connectors		34	0 mm			
Installation Depth including Connectors		max.	410 mm			
Weight	22.3 kg	22.5 kg	13.2 kg	16.7 kg		
Color		anth	nracite			
Optional	Extension-kits for the DPA 4410 / DPA 4411: NRS 90206 Pilot Tone Monitoring (for four amplifiers) NRS 90207 Ground-Fault Monitoring (for four amplifiers) NRS 90227 Output Transformer (floating, balanced monitor outputs) for DPA 4411 Additional Version DPA 4411: DPA 4411N: DPA 4411 + NRS 90206 + NRS 90207 Extension-kits for the DPA 4120 / DPA 4140: NRS 90222 Remote module (note: not supplied with the DPA 4120/DPA 4140) NRS 90225 Standard input module (note: not supplied with the DPA 4120/DPA 4140) NRS 90225 Standard input module (note: not supplied with the DPA 4120/DPA 4140) NRS 90227 Output transformer (floating, balance output) Additional Version DPA 4140: DPA 4140N: DPA 4140+ NRS 90222 + NRS 9022					

DPA 4411



General	DPA 4245	DPA 4260					
Load Impedance	28.5 Ω / 100V	20 Ω / 100V					
	14Ω/70V	9.8Ω/70V					
	1.8 Ω / 25 V	1.25 Ω / 25 V					
	4Ω/37.4V	4Ω/44.7V					
Rated Output Power	350 W (acc. to IEC 268-3 / 19.4)	500 W (acc. to IEC 268-3 / 19.4)					
Maximum Output Power	$450W$ into 4Ω	600 W into 4 Ω					
Output Power in Bridged-Operation	700 W (acc. to IEC 268-3)	1000 W (acc. to IEC 268-3)					
Power Output Characteristics:	balanced	l, floating					
nput Characteristics:	electronical	lly balanced					
nput Sensitivity	775 mV	/ / 0 dBu					
nput Impedance	20	kΩ					
Distortion @ 1kHz and Nom. Outp. Power	≤ 0.	.1 %					
requency Response	45 Hz 22	kHz (-3 dB)					
ignal to Noise Ratio	> 10	> 100 dB					
Output Stage Topology	Class-AB, Trans	Class-AB, Transformer, Floating					
Power Requirements Mains	230 V AC /	50 - 60 Hz					
Mains Power Consumption	1714 VA at nominal output	2268 VA at nominal output					
	635 VA driven at -10 dB	842 VA driven at -10 dB					
	78 VA no signal	131 VA no signal					
Protection		F, Back-EMF, peak current limiter, initial cer, power-on delay, or output transformers					
Cooling	Front-to-Rear, temp	perature controlled					
Ambient Temperature Limits	+5° C +40° C	(40° F 105° F)					
Safety Class		I					
Dimensions (WxHxD), mm	483 x 132.5 x 38	4 mm, 19" / 3 HU					
nstallation Depth without Connectors	377	mm					
nstallation Depth including Connectors	max. 4	37 mm					
Weight	20.5 kg	22.5 kg					
Color	anthi	racite					
Optional	Extension-kits for the NRS 90208 Input trans						

DPA 8000 Series

TECHNICAL SPECIFICATIONS

General	DPA 8150							
Load Impedance	50 V / 5 Ω	100 V / 20 Ω						
Rated Output Power, 1kHz, THD < 0.5%		500 W						
Rated RMS Voltage Swing, 1kHz, THD=1%	50 V	70 V	100 V					
Input Sensitivity, rated power @ rated load, 1kHz		1.55 V (6 dBu)						
Voltage Gain ref. 1kHz	30.2 dB	33.1 dB	36.2 dB					
THD at rated output power MBW=80kHz, 1kHz		< 0.5 %						
IMD-SMPTE, 60Hz, 7kHz		< 2.0 %						
DIM 30, 3,15kHz, 15kHz		< 0.2 %						
Max. Input Level		6.15 V (18 dBu)						
Crosstalk, ref. 1 kHz at rated output power		< -80 dB						
Frequency Response, ref. 1 kHz, rated load		50 Hz20kHz						
Input Impedance, active balanced		20 kΩ						
Signal to Noise Ratio, A-weighted		> 102 dB						
Output Stage Topology		Class-D, Transformer, Floating						
Power Requirements	115 V / 230 V AC (-10% / +6%), 50-60 Hz or 24 V DC (-10% / +30%)							
Power Consumption, at rated Output Power		990 W (Mains) / 900 W (Battery)						
Monitor - rated Output Voltage - rated Load Impedance		$1.3\text{V}(4.5\text{dBu})$ 600Ω						
CAN		10500 kBit/s, 2 x RJ-45						
Control Port		pole Euro Block, 3 Control Inputs/Ou utputs (15 V, 100 mA/GND), 1 Read						
Protection		Audio Limiters, High Temperature, DC, Short Circuit, Mains Over / Undervoltage Protection, DC Supply Undervoltage Protection, Inrush Current Limiter, Ground Fault						
Cooling	Fro	nt-to-Rear, temperature controlled f	ans					
Ambient Temperature Limits		-5 °C +45 °C						
Safety Class		Class I						
Dimensions (WxHxD), mm		483 x 88 x 376 mm, 19"/2 HE						
Weight	16 kg							

DPA 8412



General	DPA 8225 DPA 8412				DPA 8412		
Load Impedance	50 V / 10 Ω	70 V / 19.6 Ω	100 V / 40 Ω	50 V / 20 Ω	70 V / 39,2 Ω	100 V / 80 Ω	
Rated Output Power, 1kHz, THD < 0.5%		250 W			125 W		
Rated RMS Voltage Swing, 1kHz, THD=1%	50 V	70 V	100 V	50 V	70 V	100 V	
Input Sensitivity, rated power @ rated load, 1kHz			1.55	V (6 dBu)			
Voltage Gain ref. 1kHz	30.2 dB	33.1 dB	36.2 dB	30.2 dB	33.1 dB	36.2 dB	
THD at rated output power MBW=80kHz, 1kHz			<	0.5 %			
IMD-SMPTE, 60Hz, 7kHz		< 2.0 %			< 1.0 %		
DIM 30, 3,15kHz, 15kHz		< 0.2 %			< 0.1 %		
Max. Input Level			6.15	V (18 dBu)			
Crosstalk, ref. 1 kHz at rated output power			<	-80 dB			
Frequency Response, ref. 1 kHz, rated load			50 H	z20kHz			
Input Impedance, active balanced		20 k Ω					
Signal to Noise Ratio, A-weighted		> 102 dB					
Output Stage Topology		Class-D, Transformer, Floating					
Power Requirements		115 V / 230	V AC (-10% / +6%),	50-60 Hz or 24 V I	DC (-10% / +30%)		
Power Consumption, at rated Output Power			990 W (Mains) / 900 W (Battery)			
Monitor - rated Output Voltage - rated Load Impedance				(4.5 dBu) 600 Ω			
CAN			10500 k	Bit/s, 2 x RJ-45			
Control Port			x 8-pole Euro Block e Outputs (15 V, 10				
Protection	Audio	Audio Limiters, High Temperature, DC, Short Circuit, Mains Over / Undervoltage Protection, DC Supply Undervoltage Protection, Inrush Current Limiter, Ground Fault					
Cooling	Front-to-Rear, temperature controlled fans						
Ambient Temperature Limits			-5 ℃	+45 °C			
Safety Class	Class I						
Dimensions (WxHxD), mm	483 x 88 x 376 mm, 19" / 2 HE						
Weight		16 kg			18 kg		

AMERICAS

HEADQUARTERS AMERICAS

Bosch Security Systems, Inc.
12000 Portland Ave South
Burnsville, MN 55337, USA
USA—Phone: 1-800-392-3497
Fax: 1-800-955-6831
Canada—Phone: 1-866-505-5551
Fax: 1-866-336-8467
Latin America—Phone:
1-952-887-5532
Fax: 1-952-736-4212

EMEA

HEADQUARTERS EUROPE, AFRICA & MIDDLE -EAST

Bosch Sicherheitssysteme GmbH Robert-Koch-Strasse 100 D-85521 Ottobrunn, Germany

Contact & Visitor Address
EVI Audio GmbH
Hirschberger Ring 45
D-94315 Straubing, Germany
Phone: +49 9421 706-0
Fax: +49 9421 706-265

FRANCE

EVI Audio France S.A.
Parc de Courcerin
Allée Lech Walesa
F 77185 Lognes, France
Phone: +33 1-6480-0090
Fax: +33 1-6006-5103

ASIA & PACIFIC RIM

HEADQUARTERS ASIA

Singapore: Telex Pte. Ltd. 3015A Ubi Road 1 05-10 Kampong Ubi Industrial Estate Singapore 408705 Phone: +65 6746-8760 Fax: +65 6746-1206

JAPAN

EVI Audio Japan Ltd. 5-3-8 Funabashi, Setagaya-Ku Tokyo, Japan 156-0055 Phone: +81 3-5316-5020 Fax: +81 3-5316-5031

HONG KONG

Telex EVI Audio (HK) Ltd. Unit 5,1/F, Topsail Plaza 11 On Shum Street Shek Mun,Shatin HK Phone: +852 2351-3628 Fax: +852 2351-3329

CHINA

Telex EVI Audio (Shanghai) Ltd.
Room 2210-2215, Tower B
Far East International Plaza
No. 317, Xianxia Road
Shanghai, China
PC: 200051
Phone: +86 21-6235-1677

© Bosch Sicherheitssysteme GmbH \cdot Art.Nr. D164669 \cdot Printed in Germany (F&W/DR) \cdot 12000/01/09 \cdot Subject to change without prior notice! www.dynacord.com



Free Manuals Download Website

http://myh66.com

http://usermanuals.us

http://www.somanuals.com

http://www.4manuals.cc

http://www.manual-lib.com

http://www.404manual.com

http://www.luxmanual.com

http://aubethermostatmanual.com

Golf course search by state

http://golfingnear.com

Email search by domain

http://emailbydomain.com

Auto manuals search

http://auto.somanuals.com

TV manuals search

http://tv.somanuals.com