# Continental

## Designation WARMERS



#### **Models Available**

**DL2WI-SS-E** 

Consult Factory

#### Heating System-(Range 90°F to 180°F)

Electrically operated heating system is controlled by means of a highly sensitive calibrated thermostat mounted on the cabinet front. Fin strip heating elements are located at the base of the interior. Air circulating blower located in a top mounted, concealed "plug" housing distributes heat throughout product zone, assuring uniform cabinet temperatures. Cabinet top has a built-in humidity relief vent. The entire "plug" system is mounted on a sturdy steel, rail-type base which can be easily removed if refrigerator or freezer conversion is desired. A strict quality assurance team inspects all material and components to certify that each model conforms to the most exacting standards. All models are factory performance tested for a minimum of 16 hours prior to crating.

#### **Cabinet Construction**

All materials are of top quality, assembled to conform with strict quality-assurance requirements. The cabinet front and doors are constructed of heavy-gauge polished stainless steel for durability. All cabinet joints and seams are sealed vapor-tight. Case is of all metal, welded construction and internally supported and braced for a rigid unit construction. Cabinet design eliminates overlapping panels with raw edges. Cabinet body and doors are insulated with non-CFC, foamed-in-place polyurethane foam with an average thickness of 3 inches to ensure increased energy efficiency. Automatic interior lighting is controlled by door openings. Cabinets are equipped with an easily removable, stainless steel ramp and interior rack guides.

### Refrigerator

ROLL-IN WARMERS 90° TO 180° RANGE

EXTENDED HEIGHT (72" CART CAPACITY)


#### **Standard Features**

- · Modern, State-of-the-Art Styling
- Top Mounted Heating Plenum "Plug" Design with Circulating Fans for Uniform Temperature Distribution
- · Humidity Relief Vent
- 27<sup>3</sup>/<sub>8</sub>" Wide, 72<sup>1</sup>/<sub>2</sub>" High Door Openings
- 3" Non-CFC Polyurethane Foam Insulation
- · Cam-Action Lift-Off Hinges
- · Self-Closing Doors
- Automatic Interior Lighting
- · Cylinder Lock In Each Door
- Exterior Thermostat Control with master On/Off Control Switch
- · Removable Stainless Steel Ramps
- · Magnetic Snap-In Door Gasket
- · Exterior Digital Thermometer
- · Removable Stainless Steel Rack Guides

Standard (S/S Front, Aluminum Ends & Interior) Suffix SA (S/S Exterior, Aluminum Interior) Suffix SS (S/S Exterior & Interior)

#### **Door Construction**

Door shells are constructed of heavy-gauge stainless steel and are internally braced and urethane-foam-insulated for rigidity. Door corners are of welded construction and polished. Door gaskets are self-adjusting, heavy-duty, magnetic type. Door handles and hinges are chrome-plated and non-corrosive. Doors are provided with built-in cylinder locks which are keyed alike. Hinges are cam action, lift-off type featuring positive safety stop at 120 degrees.

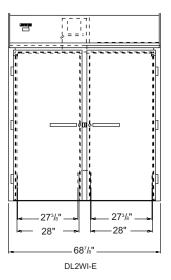




	DL1WI-SS-E	DL2WI-SS-E	DL3WI-SS-E
CHARACTERISTICS	Roll-In	Roll-In	Roll-In
<b>DIMENSIONAL DATA</b>			
Net Capacity (cu. ft.)	34	68	102
Width, Overall (in.)	35 <sup>1</sup> / <sub>4</sub>	681/2	101 <sup>3</sup> / <sub>4</sub>
Depth, Overall (Incl. Hdls.) (in.)	35 <sup>1</sup> / <sub>2</sub>	351/2	35 <sup>1</sup> / <sub>2</sub>
Depth (Less Door(s)) (in.)	32	32	32
Depth (Doors(s) Open 90°) (in.)	65	65	65
Clear Door Width (in.)	273/8	273/8	273/8
Clear Full-Door Height (in.)	<b>72</b> <sup>1</sup> / <sub>2</sub>	<b>72</b> <sup>1</sup> / <sub>2</sub>	<b>72</b> <sup>1</sup> / <sub>2</sub>
Height, Overall (in.)	92	92	92
No. of Full Door(s)	1	2	3
Rack Capacity*	1	2	3
ELECTRICAL DATA			
Cabinet Specifications	115/208-230/60/1	115/208-230/60/1	115/208-230/60/1
Feed Wires (Incl. Ground)	4	4	4
Total Amperes	7.8	14.5	22.4
Total Wattage @ 208-230 Volts	1500	3000	4500
Power Supply Cord	no	no	no
SHIPPING DATA			
Height – crated (in.)	94	94	94
Width – crated (in.)	43	77	109
` ,	42	42	42
Depth – crated (in.)	98	42 176	249
Volume – crated (cu.ft.)	90 415	680	840
Weight SS crated (lbs.)		720	
Weight Std	505		925
Weight Std – uncrated (lbs.)	330	540	670

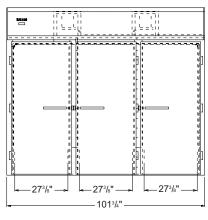
405

	6" — 29'/ <sub>k</sub> " — 32 <sup>3</sup> / <sub>s</sub> "
DL1WI-E	SIDE VIEW



Note: All Specifications subject to change without notice

Weight SS – uncrated (lbs.)



DL3WI-E



A Division of National Refrigeration & A/C Products, Inc. 539 Dunksferry Road Bensalem, PA 19020 (800) 523-7138 Fax: (215) 244-9579 www.continentalrefrigerator.com

575

740

<sup>\*</sup>Maximum Rack Size including wheels - 27"W x 29"D x 72"H  $\,$ 

Free Manuals Download Website

http://myh66.com

http://usermanuals.us

http://www.somanuals.com

http://www.4manuals.cc

http://www.manual-lib.com

http://www.404manual.com

http://www.luxmanual.com

http://aubethermostatmanual.com

Golf course search by state

http://golfingnear.com

Email search by domain

http://emailbydomain.com

Auto manuals search

http://auto.somanuals.com

TV manuals search

http://tv.somanuals.com