DESCRIPTION

233 "Schoolhouse" and "Sphere" feature classic glass globes and are available in two sizes.

Catalog #	Туре
Project	
Comments	Date
Prepared by	

SPECIFICATION FEATURES

Material

Painted or chrome plated cold rolled steel or solid brass canopy with a white opal glass globe.

Finish

Standard: Matte White (MW). Premium: Satin Brass (SB), Polished Brass (PB), Polished Chrome (PC), Polished Copper (PCP), Satin Chrome (SC), Satin Copper (SCP), Oxidized Brass (OBRS), Satin Nickel (SN), Polished Nickel (PN), Lacquered Satin Nickel (SNL), Lacquered Satin Chrome (SCL), or Custom Color (CC).

Optics

Refer to

www.shaperlighting.com for complete photometrics.

Ballast

Integral electronic HPF, multi-volt 120/277V (347V Canada), thermally protected with end-of-life circuitry to accommodate the specified lamp wattage.

Lamp/Socket

12"; One (1) or two (2) 26W or 32W (GX24q-3) 4-pin triple CFL lamps or one (1) 100W A-19 lamp.

14": One (1) or two (2) 26W, 32W (GX24q-3) or 42W (GX24q-4) 4-pin triple CFL lamps or one (1) 100W A-19 lamp. CFL socket injection molded plastic. INC socket fired ceramic rated for 660W-250V. Lamps furnished by others.

Installation

Supplied with a universal circular strap for a standard 4" J-box or plaster ring.

Options

CFL Dimming Ballast - Contact the factory for ballast options (DM), 16" High Impact Polyethylene Schoolhouse Globe (PS), Acrylic Sphere (AG), Remote Emergency Battery -Supplied by others (REM), Damp Location (DL): All Painted Finishes, Lacquered Satin Nickel (SNL) and Lacquered Satin Chrome (SCL) finishes only. Energy Star Rating - Contact Factory. MRI Applications (INC only) - Contact Factory.

Labels

U.L. and C.U.L. approved for indoor and damp location. See options for damp location finishing requirements.

Modifications

Shaper's skilled craftspeople with their depth of experience offer the designer the flexibility to modify standard surface luminaires for project specific solutions. Contact the factory regarding scale options, unique finishes, mounting, additional materials/colors, or decorative detailing.



shaperlighting.com



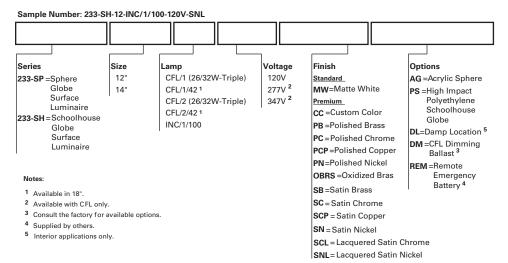
233 SERIES

Surface Luminaires
"Schoolhouse" and
"Sphere"





ORDERING INFORMATION





Specifications and dimensions subject to change without notice.

Consult your representative for additional options and finishes.

Download from Www.Somanuals.com. All Manuals Search And Download.

ENERGY STAR

Shaper now offers a wide variety of fixtures that can be provided with an Energy Star Rating.



MAGNETIC RESONANCE IMAGING (MRI)

Lighting fixtures for MRI facilities are specialized and unique, requiring nonferrous construction. Fluorescent fixtures cannot be used due to the ferrous parts in ballasts and lampholders. Modified incandescent fixtures meet the requirements.

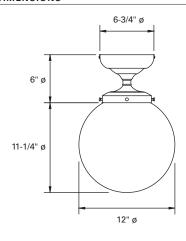


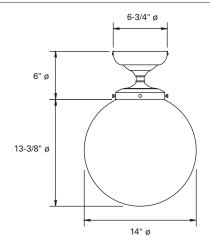
QUICK SHIP (QS)

Shaper's Quick Ship program features over thirty-four fixtures with finish options such as Satin Chrome, Natural Aluminum and Satin Brass, and a wide variety of lamp selections. All products ship in five days from receipt of order.

Refer to the Icon Legend

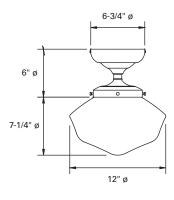
DIMENSIONS 233 SERIES SURFACE LUMINAIRE

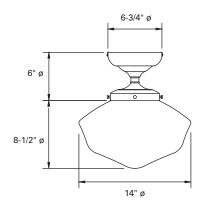




233 - 12" ø SPHERE (SP) STANDARD

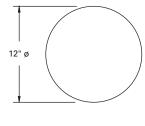
233 - 14" ø SPHERE (SP) STANDARD

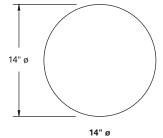




233 - 12" Ø SCHOOLHOUSE GLOBE (SH) STANDARD

233 - 14" Ø SCHOOLHOUSE GLOBE (SH) STANDARD





12" ø

COMPANION PRODUCTS





Free Manuals Download Website

http://myh66.com

http://usermanuals.us

http://www.somanuals.com

http://www.4manuals.cc

http://www.manual-lib.com

http://www.404manual.com

http://www.luxmanual.com

http://aubethermostatmanual.com

Golf course search by state

http://golfingnear.com

Email search by domain

http://emailbydomain.com

Auto manuals search

http://auto.somanuals.com

TV manuals search

http://tv.somanuals.com