COOPER LIGHTING - LUMARK®

DESCRIPTION

The Lumark QZ Wedge is a compact, economical alternative to traditional outdoor floodlighting. The black or white finishes provide lasting durability with optics that deliver optimum beam control. U.L. listed and labeled for wet locations. CSA certified.

SPECIFICATION FEATURES

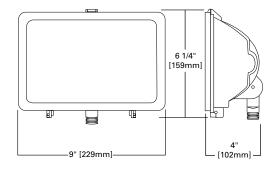
- Die-cast aluminum housing finished in black or white paint for lasting durability
- Adjustable stem mounting arm fits 1/2" NPS outlet box cover
- Anodized aluminum reflector provides maximum beam control and efficiency
- Porcelain lamp sockets for 300-500W quartz lamp
- · Heat- and weatherresistant gasketing seals out external contaminants
- · Hinged door frame has toolless entry latch
- U.L. listed for wet locations, CSA certified
- Approximate net weight: 3 lbs. (1 kgs.)



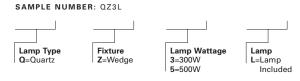
WEDGE

300-500W Quartz

FLOODLIGHT



ORDERING INFORMATION



Options (add as suffix) WHT=White

Accessories (order separately) NKS-BZ=2" Slipfitter—Bronze NKS-WHT=2" Slipfitter—White

NOTES: 1 Standard unit has 1/2" NPT threaded knuckle for mounting. 2" slipfitter is available as an accessory. 2 120 Volt operation only. 3 Specifications and dimensions subject to change without notice

DESCRIPTION

The Lumark LQL1500 has a heat- and impact-resistant clear glass lens, mounted in a gasketed, die-cast hinged aluminum door with captive screw fasteners for positive latching. U.L. listed and labeled for wet locations. CSA certified.

SPECIFICATION FEATURES

- Captive screw fasteners provide positive weatherproof seal
- Finished in dark bronze naint
- Clear tempered glass lens is heat- and impact-resistant
- Quartz lamp provides white light for excellent color rendition
- Die-cast aluminum door is sealed with fullcircumference gasketing to die-cast aluminum housing installation to J-box and can be wall or eaves mounted
- · Integral hinge design permits hands-free relamping and easy door removal
- Adjustable stem mounting arm fits 1/2" NPT outlet box cover
- · U.L. listed for wet locations. CSA certified
- Approximate net weight: 4.5 lbs. (2.5 kgs.)

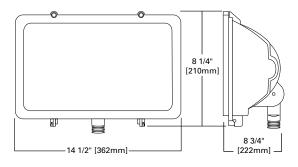


LQL1500 QUARTZ FLOOD

1500W (Max.) Quartz

FLOODLIGHT

[240V LAMP INCLUDED]



ORDERING INFORMATION

SAMPLE	NUMBER:	LQL1500WL240

Catalog	Lamp	Lamp			
Number	Wattage	Type	Voltage	Color	
LQL1500WL240	1500W	T3 Quartz	240V	Bronze	

NOTES: 1 240V T3 lamp included. 2 Specifications and dimensions subject to change without notice. 3 Products also available in non-US voltages and frequencies for international markets. 4 Consult your Cooper Lighting Representative for availability and ordering information.

Free Manuals Download Website

http://myh66.com

http://usermanuals.us

http://www.somanuals.com

http://www.4manuals.cc

http://www.manual-lib.com

http://www.404manual.com

http://www.luxmanual.com

http://aubethermostatmanual.com

Golf course search by state

http://golfingnear.com

Email search by domain

http://emailbydomain.com

Auto manuals search

http://auto.somanuals.com

TV manuals search

http://tv.somanuals.com