DESCRIPTION

The 1250 Direct/Indirect High Performance Luminous Pendant is available in three diameters with multiple mounting options.

Catalog #	Туре
Project	
Comments	Date
Prepared by	
Frepared by	

SPECIFICATION FEATURES

Material/Mounting

Painted and plated cold rolled steel or natural aluminum with a matte white acrylic bowl.

Single Stem (Standard): 5/8" stem with a standard hang height of 28" (OA) for the 26" dia., 32" (OA) for the 36" dia. and 42" (OA) for the 44" dia. Minimum overall hang height is 18" (OA). Maximum overall hang height for one piece stem assembly is 8'(OA). 9' to 30' (OA) stems are supplied in multiple sections and require field assembly. Supplied with a swivel canopy which will accommodate up to 45° adjustment.

Finish

Standard: Matte White (MW). Premium: Natural Aluminum (NA) [Sustainable Design], Satin Chrome (SC), Polished Chrome (PC), Satin Brass (SB), Polished Brass - only (PB), Oxidized Brass (OBRS), Lacquered Satin Aluminum (SAL), Satin Copper (SCP), Polished Copper - only (PCP), Satin Nickel (SN), Polished Nickel (PN), Oxidized Copper (OCP), Gun Metal (GNM), Lacquered Satin Chrome (SCL), Lacquered Satin Nickel (SNL) or Custom Color (CC). **Custom Decorative Metals:** (Specify a Color and Pattern) Colors - Clear (CLR), Cabernet (CBT), Sapphire (SPE), Sage (SGE), Brass (BRS), Copper (CPR), Black Pearl (BPL), Slate Green (SGN), Champagne (CMP), Chocolate (CLE), Indigo (IDO), Royal Blue (RBE), or Pewter (PWR). Patterns - Coral (COL), Seashell (SHL) or Smooth (SMT). Note: Select a standard or premium finish for the stem(s), canopy and solid or floating rod trims. Example: CLR (Clear color) - COL (Coral pattern) - SC (Satin chrome) stems, canopy and trim. Minimum quantity is 5 for one color/pattern. Contact the factory for lead-time.

Optics

Dedicated CFL lamp optics with a "kick reflector" formed out of 94% reflective specular anodized aluminum. Three or four individual T6 metal halide or halogen dedicated optic systems. The main reflector is formed with 94% reflective specular anodized aluminum and the upper reflector is formed out of 94% reflective semi-specular anodized aluminum. Refer to www.shaperlighting.com for complete photometrics.

Integral CFL electronic HPF, multi-volt 120/277V (347V Canada), thermally protected with end-of-life circuitry to accommodate the specified lamp wattage. Metal Halide ballast is electronic HPF, multi-volt (120V/277V) for the specified lamp wattage. 347V MH ballast contact factory.

Lamp/Socket

26" - Three (3) or six (6) 27W (2G11) high lumen CFL lamps, three (3) 32W (GX24q-3) or 42W (GX24q-4) 4-pin triple CFL lamps, or three (3) 39W or 70WT6 CDM metal halide lamps, or three (3) T4 (DC Bay) clear linear halogen lamps.

One (1) 22W (2GX13)T5 circular lamp (bowl illumination). Downlight: (Optional) One (1) 20W MHMR-16 (Twist lock, GX10) metal halide, 39W MHMR-16 (Twist lock, GX10) metal halide (Contact factory for availability) or 50W HMR-16 (BI-PIN, GX5.3) halogen lamp (Contact factory for other halogen MR-16 base options).

36" - Three (3) or six (6) 27W, 39W, 40W, 50W or 55W (2G11) high lumen CFL lamps, three (3) 32W (GX24q-3), 42W (GX24q-4) 4-pin triple CFL lamps, 57W (GX24g-5) or 70W (GX24g-6) 4pin triple HO CFL lamps, three (3) 39W, 70W or 150WT6 CDM metal halide lamps, or three (3) 150W T4 (DC Bay) clear linear halogen lamps.

One (1) 40W (2GX13)T5 circular lamp (bowl lumination). Downlight: (Optional) One (1) 20W MHMR-16 (Twist lock, GX10) metal halide, 39W MHMR-16 (Twist lock, GX10) metal halide (Contact factory for availability) or 50W HMR-16 (BI-PIN, GX5.3) halogen lamp. (Contact factory for other halogen MR-16 base

44" - Four (4) or eight (8) 27W, 39W, 40W, 50W or 55W (2G11) high lumen CFL lamps, four (4)57W (GX24q-5) or 70W (GX24q-6) 4-pin triple HO CFL lamps, four (4) 70W or 150WT6 CDM metal halide lamps or four (4) 150WT4 (DC Bay) clear linear halogen lamps.

One (1) 40W (2GX13)T5 circular lamp (bowl illumination). Downlight: (Optional) One (1) 20W MHPAR-20 (MED BAS) metal halide or 39W MHPAR-20 (MED BAS) metal halide. CFL sockets injection molded plastic. Metal halide socket ceramic pulse-rated, 4KV. Lamps furnished by others.

Installation

Installation requires 1/4-20 UNC-2A AllThread rod. AllThread (supplied by others) through a standard J-box to an integral support canopy support system. The 1/4-20 UNC-2A All Thread rod must be attached to the building structure to support the fixture's weight.

Ontions

Dimming Ballast - Except 27W and DM bowl illumination as a MOD with T5 55W only, contact factory for ballast options (DM), Sloped Ceiling Adaptor - Specify up to 45° (SCA), Triple Stem (3S), Single Stem with Aircraft Cable (1SAC), Aircraft Cable with White SJ Cord (SJWAC), Aircraft Cable with Clear SJ Cord (SJCAC),



1250 SERIES

shaperlighting.com

High Performance Pendant Luminaire Indirect/Direct Luminous Shallow Bowl With Four Trim Options



New Custom **Decorative Metals Finish**



HIGH PERFORMANCE

Shaper offers a line of products that offer optically-engineered, high performance optics for compact fluorescent, metal halide and halogen



Shaper has a long-standing history of offering environmentally-friendly fixtures. The copper and bronze alloys used in our exterior luminaires feature up to 98% recycled content, contribute less undesirable air emissions compared to painted aluminum and are easy to

Refer to the Icon Legend Link on shaperlighting.com.



Quad Pod - 44" only (QP), Tri-Pod - 26" and 36" only (TP), Hand Painted Faux Alabaster Bowl (FB), Hand Painted Faux Linen Bowl (LNB), Remote Emergency Battery (REM) - contact factory. Separate Switching (SSW), Factory Fuse (FF), Damp Location (DL): All Painted Finishes, Lacquered Satin Chrome (SCL) and Lacquered Satin Nickel (SNL)

finishes only. Contact factory for Multi-bowl and alternative mounting options.

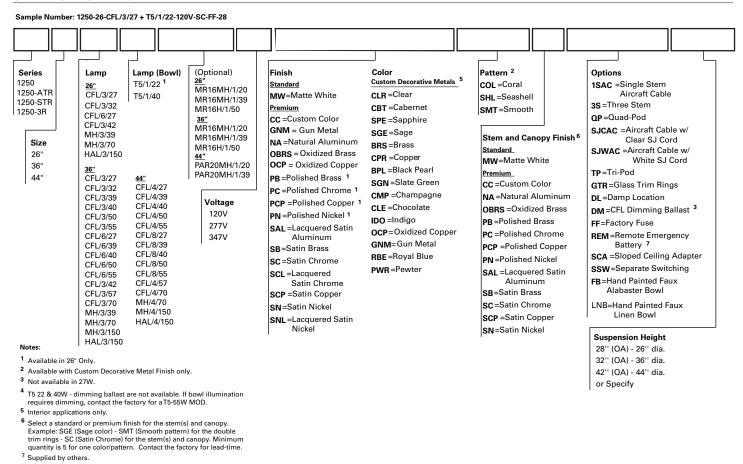
Lahele

U.L. and C.U.L approved for indoor and damp location. See Options for damp location finishing requirements.

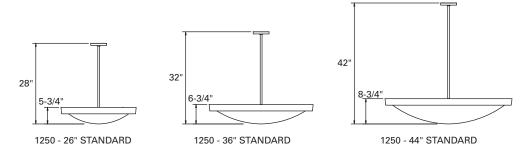
Modifications

Shaper's skilled craftspeople with their depth of experience offer the designer the flexibility to modify standard high performance pendant luminaires for project specific solutions. Contact the factory.

ORDERING INFORMATION



DIMENSIONS





SUSPENSION OPTIONS

Triple Stem (3S): 5" cast canopy with a 1 1/2" swivel ball. One 5/8" stem with a standard hang height of 24" (OA), minimum 18" (OA). Maximum overall hang height for one piece stem assembly is 5' (OA). Lengths from 5' to 25' a collector body (CB) will be provided. Specify SCA for sloped ceilings up to 45°.

Single Stem Aircraft Cable (1SAC): Three or four 3/8" stems with a standard hang height of 24" (OA), minimum 18" (OA). Maximum overall hang height is 8' (OA). Contact factory for lengths above 8'. Specify SCA for sloped ceilings up to 45°.

Aircraft Cable with a White SJ Cord (SJWAC): One 5/8" stem and 3/32" cables with a standard hang height of 24" (OA), minimum 18" (OA). Optional clear SJ cord (SJCAC).

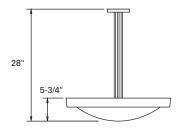
Tri-Pod (TP): 3/32" cables with a standard hang height of 24" (OA), minimum 18" (OA). Maximum overall hang height is 25' (OA). Contact factory for lengths above 25'. Specify SCA for sloped ceilings up to 45°. 26" & 36" dia. only.

Quad-Pod (QP): 3/32" cables with a standard hang height of 24" (OA), minimum 18" (OA). Maximum overall hang height is 25' (OA). Contact factory for lengths above 25'. Specify SCA for sloped ceilings up to 45°. 44"dia. only.

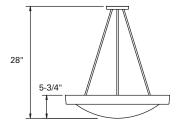
INSTALLATION

Contractor to provide appropriate structural support for fixture weight. Refer to the installation drawings for details. Integral safety cable provided.

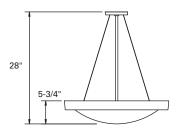
1250 - SUSPENSION OPTIONS STANDARD



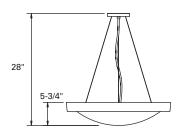
1250 - TRIPLE STEM (3S)



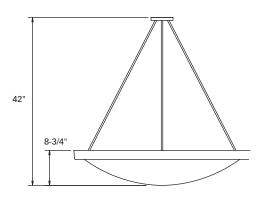
1250 - TRI-POD - 26" & 36" (TP)



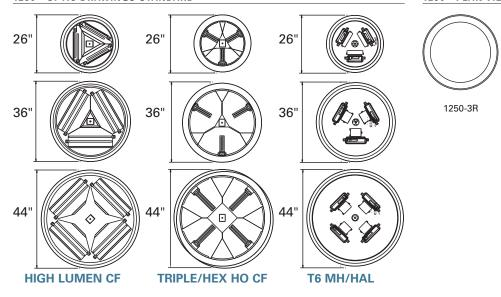
1250 - SINGLE STEM AIRCRAFT CABLE (1SAC)



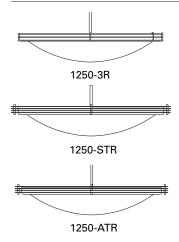
1250 - AIRCRAFT CABLE WITH SJ CORD (SJWAC)



1250 - QUAD-POD HANGER - 44" (QP)



1250 - TRIM DETAIL STANDARD



COMPANION PRODUCTS





Free Manuals Download Website

http://myh66.com

http://usermanuals.us

http://www.somanuals.com

http://www.4manuals.cc

http://www.manual-lib.com

http://www.404manual.com

http://www.luxmanual.com

http://aubethermostatmanual.com

Golf course search by state

http://golfingnear.com

Email search by domain

http://emailbydomain.com

Auto manuals search

http://auto.somanuals.com

TV manuals search

http://tv.somanuals.com