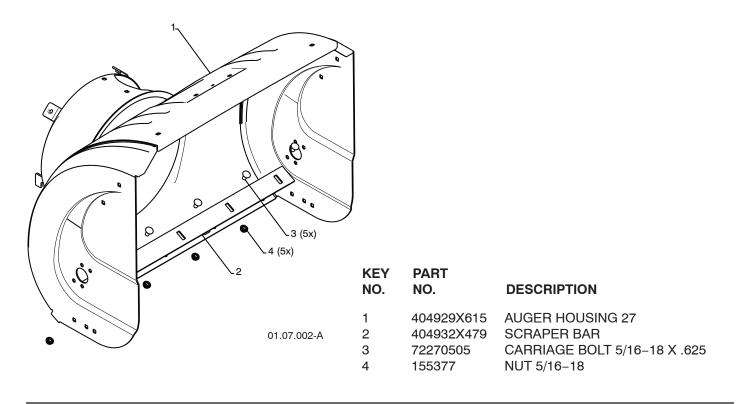
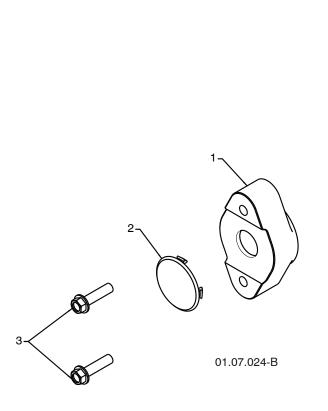
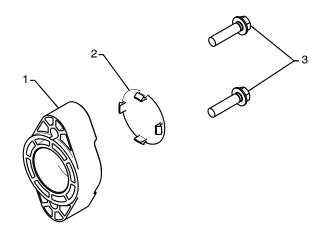


REPAIR PARTS MANUAL MODEL NUMBER 253560
1350 Series B&S Engine
27" Two-Stage Power-Propelled SNOW THROWER

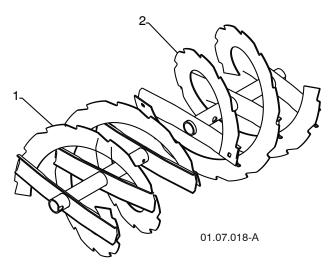




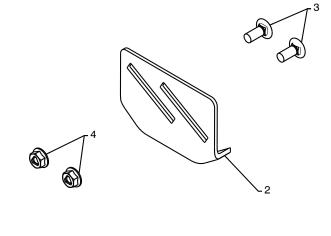


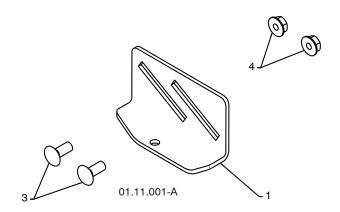


KEY	PART	
NO.	NO.	DESCRIPTION
1	420478	AUGER BEARING
2	411939	BEARING PLUG
3	179582	SCREW 5/16-18 X 1.00

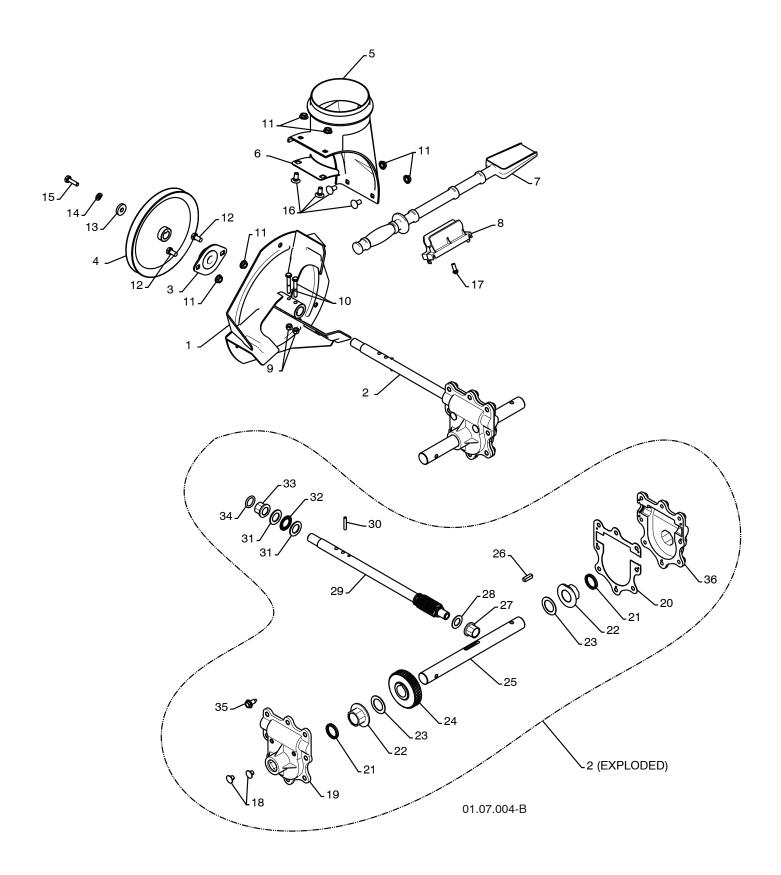


KEY NO.	PART NO.	DESCRIPTION
1	420495X479	AUGER 27 LH
2	420496X479	AUGER 27 RH



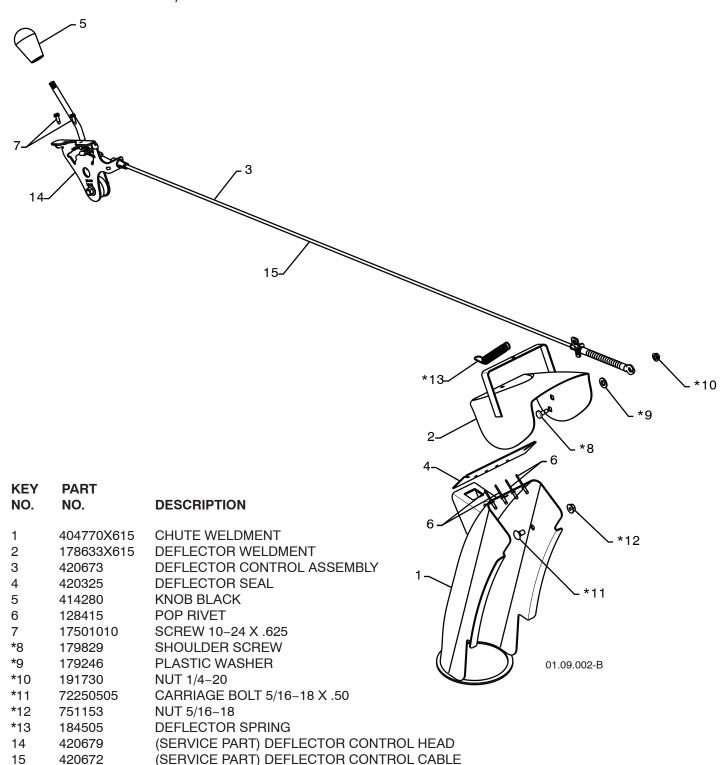


KEY NO.	PART NO.	DESCRIPTION
1	174762X479	SKID PLATE LH
2	178777X479	SKID PLATE RH
3	72270506	CARRIAGE BOLT 5/16-18 X .75
4	751153	NUT 5/16-18



PART	
NO.	DESCRIPTION
175321X479	IMPELLER
196710	GEARBOX ASSEMBLY
188909	BEARING
191079	IMPELLER PULLEY
175322	DISCHARGE BASE
	CORNER BRACKET
	CLEAN OUT TOOL
	TOOL CLIP
	NUT 1/4-20
	SCREW 1/4-20 X .625
	NUT 5/16–18
	SCREW 5/16-18 X .625
	WASHER
	LOCKWASHER 5/16
	SCREW 5/16-18 X 1.00
	CARRIAGE BOLT
	SCREW 13-16 X .625 PLUG
	GEARBOX COVER RH
	GASKET
	SEAL
	BEARING
	THRUST WASHER 1.00
	WORM GEAR
	AUGER SHAFT
	SQUARE KEY
407758	BEARING
174683	THRUST WASHER
407757	IMPELLER SHAFT
7836M	ROLL PIN
174681	THRUST WASHER
174684	THRUST BEARING
407769	BEARING
407768	O-RING
407767	SCREW 5/16-18 X .750
407765	GEARBOX COVER LH
	NO. 175321X479 196710 188909 191079 175322 178675X008 192199 405400 73800400 74780426 155377 163183 19111507 10040500 74940516 180355 194189 407760 407761 407766 407770 407762 174697 407763 407763 407764 189282 407758 174683 407757 7836M 174681 174684 407769 407768 407769

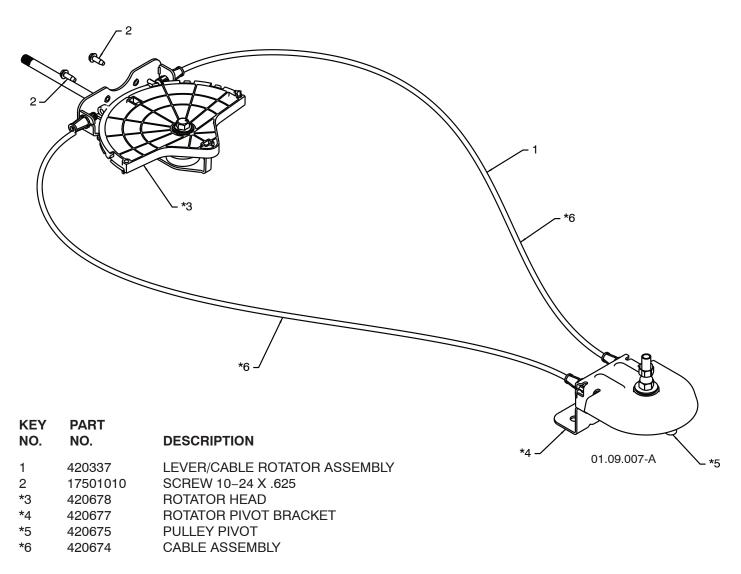
REPAIR PARTS CRAFTSMAN SNOW THROWER - MODEL NO. **253560**CONTROL PANEL / DISCHARGE CHUTE



NOTE:

1. ALL ITEMS INDICATED WITH AN * ARE PROVIDED IN THE BAG OF ITEMS SHIPPED LOOSE WITH PRODUCT. 2. ITEMS 14 AND 15 ARE SERVICE PART NUMBERS TO ALLOW PURCHASE OF INDIVIDUAL ITEMS IF NECESSARY.

REPAIR PARTS CRAFTSMAN SNOW THROWER - MODEL NO. **253560**CONTROL PANEL / DISCHARGE CHUTE



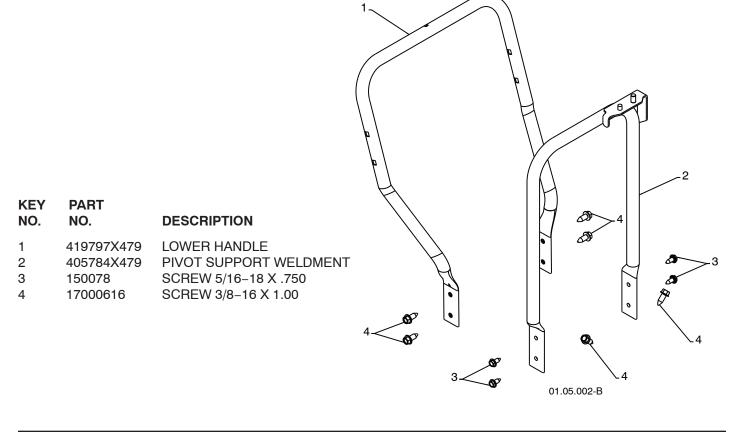
NOTES:

1. ITEMS INDICATED WITH AN * ARE LISTED AS REFERENCE FOR SERVICE PARTS ONLY.

REPAIR PARTS

CRAFTSMAN SNOW THROWER - MODEL NO. 253560



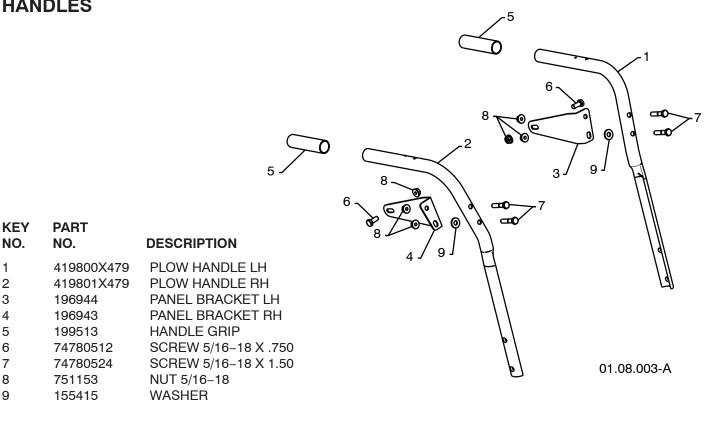


KEY NO.	PART NO.	DESCRIPTION	
1 2 3	183351 184471 175262	CONSOLE PANEL SHOULDER SCREW 10-24 X 1.25 SCREW 10-24 X 1.25	
		35	01.10.005-A

REPAIR PARTS

CRAFTSMAN SNOW THROWER - MODEL NO. 253560

HA	NDI	LES

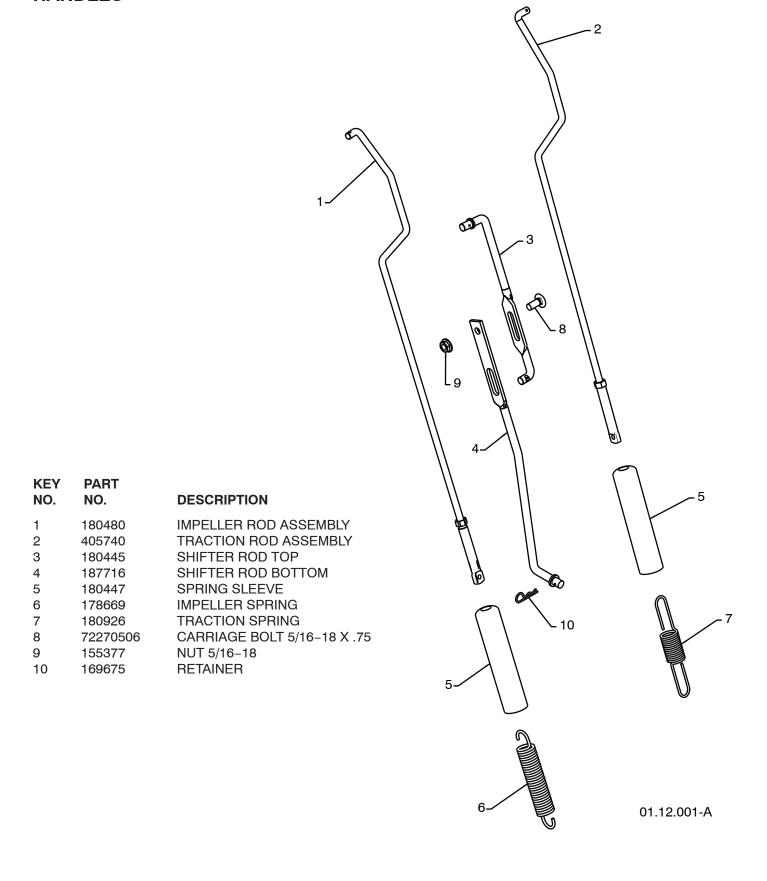


KEY NO.	PART NO.	DESCRIPTION		
1 2 3	412675X004 414572 178831	INTERLOCK SPRING INTERLOCK CAM TORSION SPRING	/ -4	
4 5 6	169675 17060410 421252X004	RETAINER SCREW 1/4-20 X .625 INTERLOCK STOP		B
			5_2	3
			6	01.08.007-B

REPAIR PARTS

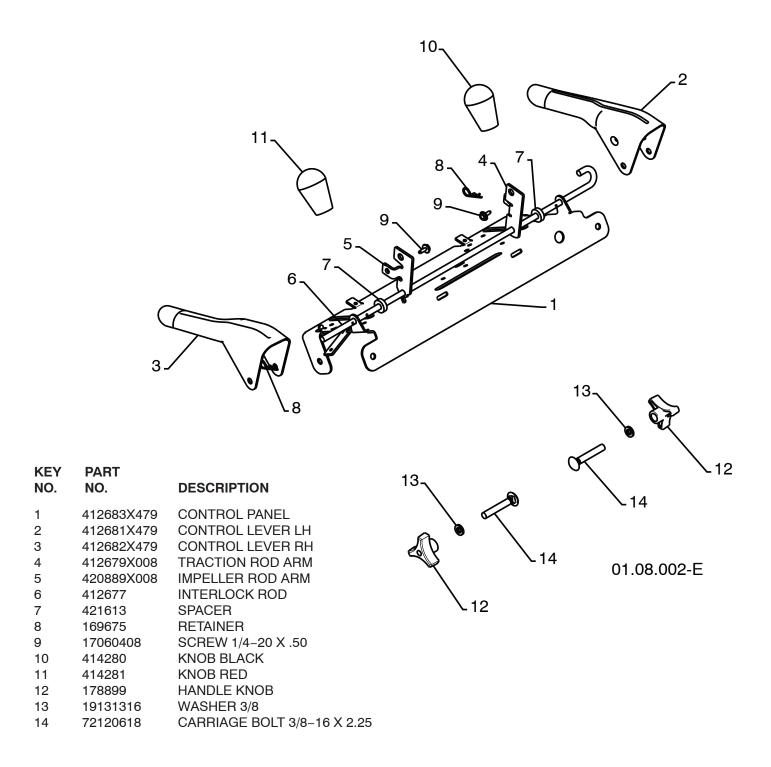
CRAFTSMAN SNOW THROWER - MODEL NO. 253560

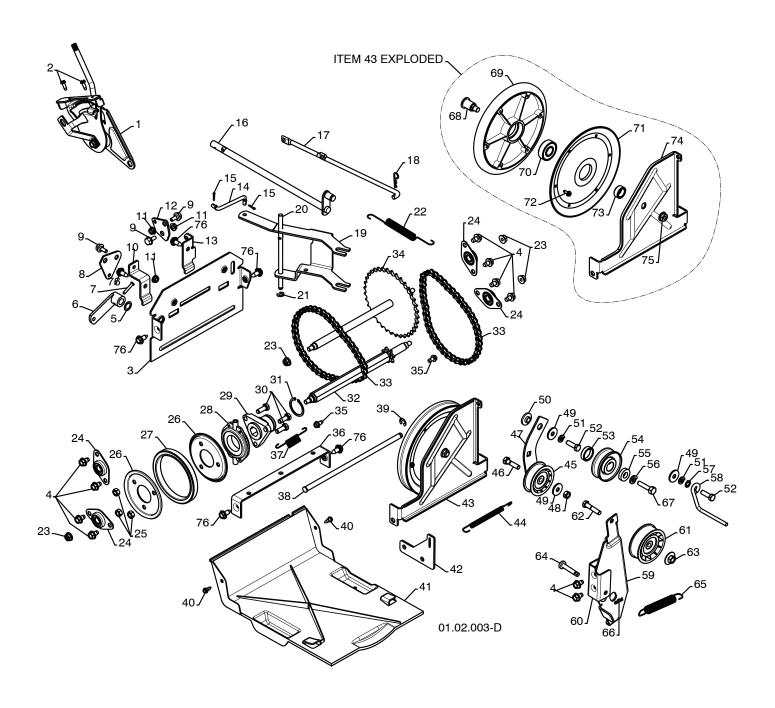
HANDLES



CRAFTSMAN SNOW THROWER - MODEL NO. 253560

HANDLES

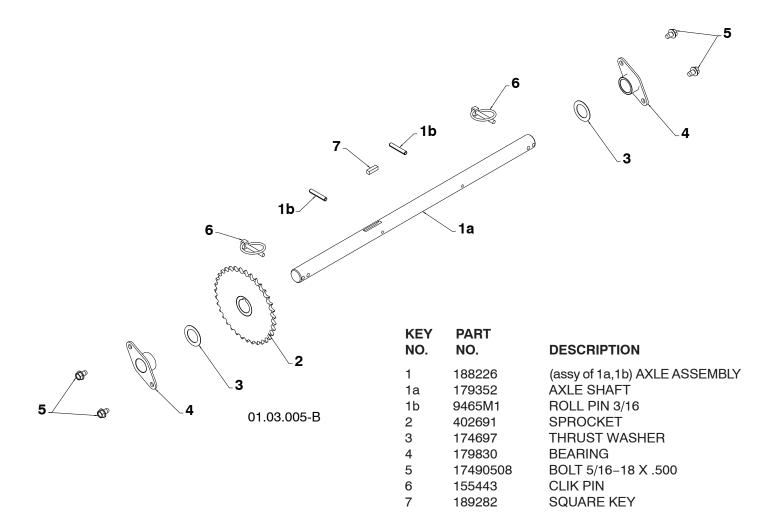




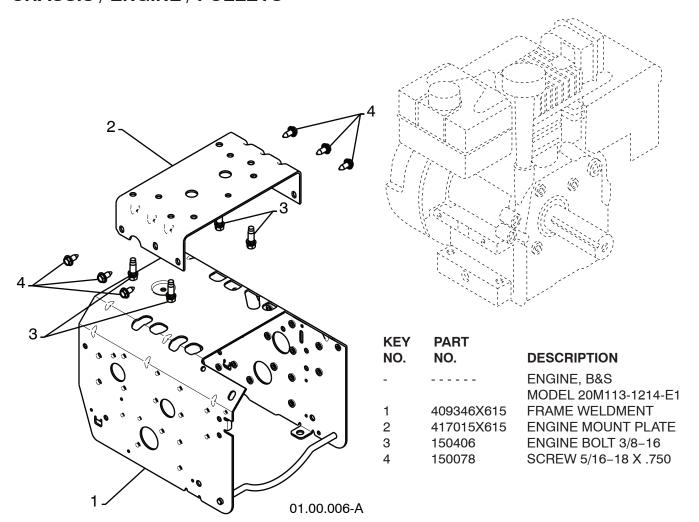
KEY NO.	PART NO.	DESCRIPTION	KEY NO.	PART NO.	DESCRIPTION
1	198474	SPEED SELECTOR ASSEMBLY	39	12000007	E-RING .375
2	17501010	SCREW 10-24 X .625	40	184471	SHOULDER SCREW
3	402685X615	END PLATE	41	410877	BOTTOM PAN
4	17490508	SCREW 5/16-18 X .50	42	413429X479	SPRING BRACKET
5	57079	WASHER	43	402689	DRIVE PLATE ASSEMBLY
6	405485	CONTROL ARM	44	414557	IDLER SPRING
7	198580	CLEVIS PIN	45	180522	IDLER PULLEY
8	403097X004	SHIFTER PLATE	46	74780520	SCREW 5/16-18 X 1.25
9	402881	SHOULDER BOLT	47	187786	IDLER ARM
10	403096X004	SHIFTER BRACKET	48	73930500	NUT 5/16-18
11	191730	NUT 1/4-20	49	59289	WASHER
12	402856X004	CLUTCH PLATE	50	175331	PIVOT BUSHING
13	416717X004	CLUTCH BRACKET	51	10040500	LOCKWASHER 5/16
14	187101	SHIFTER LINK	52	74610516	SCREW 5/16-18 X 1.00
15	700279	RETAINER	53	409475	SPACER
16	406109	CONTROL SHAFT	54	180478	TRACTION PULLEY
17	402568	CLUTCH ROD	55	400026	WASHER 3/8
18	169675	RETAINER	56	850263	LOCKWASHER 3/8
19	401732	SHIFTER YOKE	57	11050500	LOCKWASHER
20	402310	PIVOT ROD	58	155452	BELT GUIDE
21	402882	RETAINER	59	419925X479	IDLER ARM
22	402878	RETURN SPRING	60	175324X479	IDLER BRACKET
23	751153	NUT 5/16-18	61	180523	IDLER PULLEY
24	408981	BEARING	62	74780524	SCREW 5/16-18 X 1.50
25	73930500	NUT 5/16-18	63	166785	NUT 5/16-18
26	198176X479	RUBBER WHEEL PLATE	64	175330	PIN IDLER PIVOT
27	179831	RUBBER RING	65	178828	IDLER SPRING
28	175344	BEARING	66	85179	RETAINER
29	178613	WHEEL HUB	67	851084	SCREW 3/8-24 X 1.375
30	74760514	SCREW 5/16-18875	68	402504	PULLEY SHAFT
31	12000012	RETAINER RING	69	401820	DRIVE PLATE
32	402187	HEX SHAFT	70	198791	BEARING
33	401619	CHAIN	71	402393	PULLEY HALF
34	417234	SPROCKET SHAFT	72	17541008	SCREW 10-24 X .50
35	17490408	SCREW 1/4-20 X .50	73	402511	SPACER BEARING
36	401984X479	SHIFTER BRACKET	74	418894X479	SWING PLATE
37	180135	SPRING	75	132010	NUT 3/8-16
38	402652	PLATE PIVOT ROD	76	150078	SCREW 5/16-18 X .750

REPAIR PARTS DRIVE

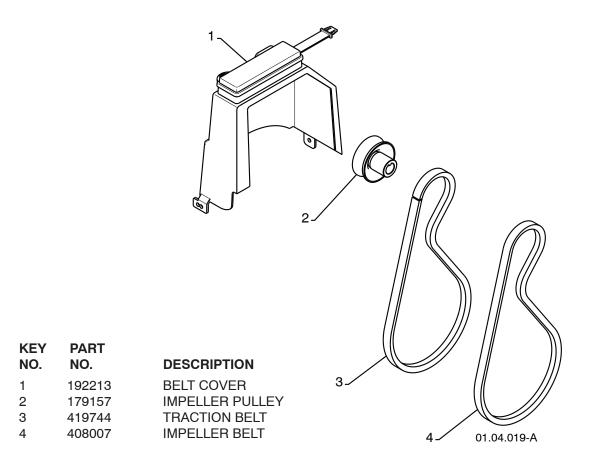
CRAFTSMAN SNOW THROWER - MODEL NO. 253560



REPAIR PARTS CRAFTSMAN SNOW THROWER - MODEL NO. **253560** CHASSIS / ENGINE / PULLEYS

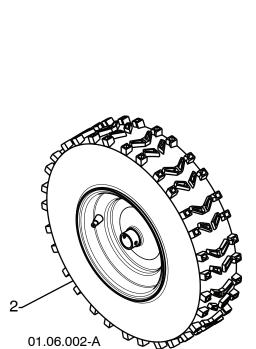


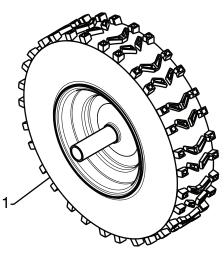
REPAIR PARTS CRAFTSMAN SNOW THROWER - MODEL NO. **253560** CHASSIS / ENGINE / PULLEYS



REPAIR PARTS WHEELS

CRAFTSMAN SNOW THROWER - MODEL NO. 253560

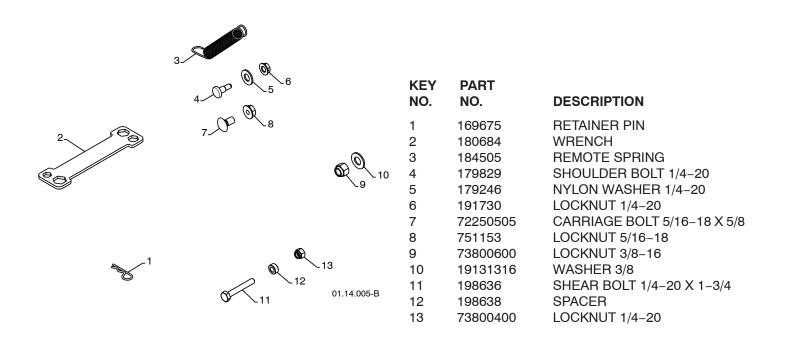




NO.	NO.	DESCRIPTION
1	187833X417	WHEEL ASSEMBLY LH
2	187865X417	WHEEL ASSEMBLY BH

REPAIR PARTSBAG OF PARTS

CRAFTSMAN SNOW THROWER - MODEL NO. 253560

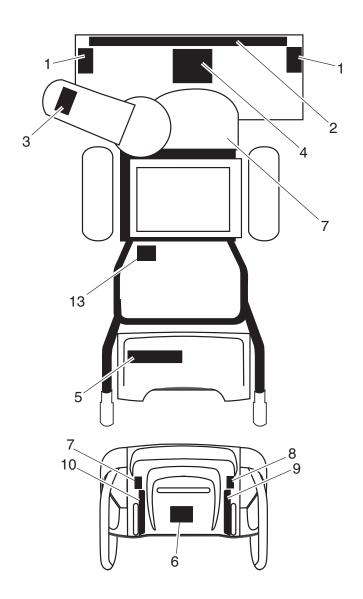




KEY NO.	PART NO.	DESCRIPTION
1	103071	SAFETY IGNITION KEY

REPAIR PARTS DECALS

CRAFTSMAN SNOW THROWER - MODEL NO. 253560



KEY		DECORIDATION
NO.	NO.	DESCRIPTION
1	199683	Decal, Danger
2	422725	Decal, Craftsman, 1350 S / 69 cm
3	199682	Decal, Danger, Deflector
4	184045	Decal, Danger
5	422638	Decal, Craftsman
6	184030	Decal, Instruction
7	415393	Decal, Traction Lever
8	415392	Decal, Auger Lever
9	415477	Decal, Speed Control
10	184031	Decal, Remote Deflector
13	180433	Decal, Sound Level
	422620	Operator's Manual, European
	422621	Operator's Manual, Scandinavian
	422615	Repair Parts Manual, English

LIMITED 2-YEAR WARRANTY ON CRAFTSMAN SNOW THROWER

When used and maintained according to the operator's manual instructions, if this snow thrower fails due to a defect in material or workmanship within two years from the date of purchase, call 1-800-4-MY-HOME® to arrange for free repair.

During the first 30 days of purchase, there will be no charge to service the product in your home. For your convenience, in-home warranty service will still be available after the first 30 days of purchase, but a trip charge will apply. This charge will be waived if you transport the product to an authorized Craftsman drop-off location. For the nearest authorized location, call 1-800-4-MY-HOME®.

Warranty coverage does not include:

- · Expendable items that become worn during normal use, including but not limited to spark plugs, shear pins, belts.
- Standard maintenance servicing, oil changes, or tune-ups.
- Tire replacement or repair caused by punctures from outside objects, such as nails, thorns, stumps, or glass.
- Repairs necessary because of operator abuse, including but not limited to damage caused by impacting objects that bend the frame, crankshaft or auger, or over-speeding the engine.
- Repairs necessary because of operator negligence, including but not limited to damage caused by improper storage, failure to use the proper grade and amount of engine oil, or failure to maintain the equipment according to the instructions contained in the operator's manual
- Engine (fuel system) cleaning or repairs necessary because of fuel determined to be contaminated or oxidized (stale). In general, fuel should be used within 30 days of its purchase date.
- Normal deterioration and wear of the exterior finishes, or product label replacement.

This warranty applies for only 90 days if this product is used for commercial or rental purposes.

This warranty applies only while this product is within the United States.

This warranty gives you specific legal rights, and you may also have other rights, which vary, from state to state.

Sears, Roebuck And Co., Dept. 817WA, Hoffman Estates, IL 60179



Free Manuals Download Website

http://myh66.com

http://usermanuals.us

http://www.somanuals.com

http://www.4manuals.cc

http://www.manual-lib.com

http://www.404manual.com

http://www.luxmanual.com

http://aubethermostatmanual.com

Golf course search by state

http://golfingnear.com

Email search by domain

http://emailbydomain.com

Auto manuals search

http://auto.somanuals.com

TV manuals search

http://tv.somanuals.com