

When you've finished, turn the switch on the sound device to **OFF** (\bigcirc). If you forget, the device will turn itself off after a few minutes.

To fold the floor panel:

Hold the floor panel like a diamond. Pinch the opposite corners with your fingertips. Bring your hands together. The panel will collapse as you fold it.

For even more fun, visit cranium.com!

TROUBLESHOOTING

Are you having trouble with your Jungle Adventure?

- If your motion-activated sound device won't make sounds, try installing three new AG13/LR44 button cell batteries.
- To save battery power, make sure you turn the switch on the sound device to OFF(O) when you've finished playing with it.

If you've tried these steps and are still having trouble ...

• In the U.S., go to cranium.com/support or call I-877-CRANIUM • Outside the U.S., go to cranium.com/worldwidesupport

We value your input and we'll do our best to help!

CHANGING THE BATTERIES

Need to change the batteries? Ask an adult to get three new AG13/LR44 button cell batteries and follow these instructions.

To replace sound device batteries:

Using a screwdriver, open the battery cover on the device. Insert new batteries. Replace the cover and tighten the screw.

BATTERY SAFETY

- Do not put the batteries in backwards. Positive (+) and negative (-) ends must be inserted in the correct directions following the polarity (+/-) diagram in the battery compartment.
- Do not mix alkaline, standard (carbon-zinc), or rechargeable (nickel-cadmium) batteries.
- Only batteries of the same or equivalent type as recommended are to be used.
- Do not mix old and new batteries.
- Rechargeable batteries must be removed before recharging.
- Rechargeable batteries must be recharged by an adult only.
- Batteries must be installed and removed by an adult only.
- Remove exhausted batteries and dispose of them properly.
- Do not try to recharge non-rechargeable batteries.
- The supply terminals are not to be short-circuited.

NOT MACHINE WASHABLE. Clean only with a warm, damp cloth Foam tubes are not to be used as flotation devices.



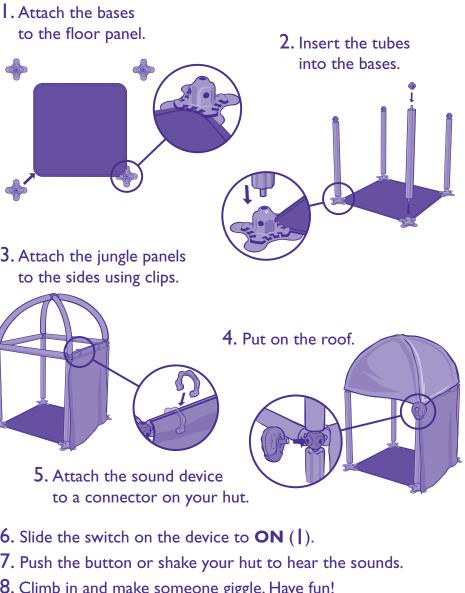
WARNING:

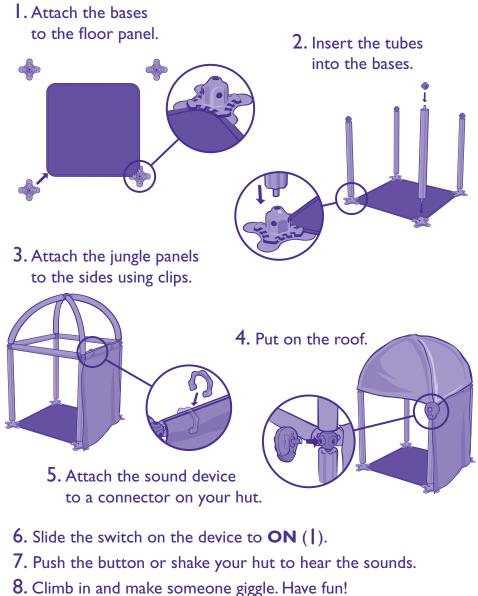
CHOKING HAZARD—Contains small parts. Foam pieces may tear and cause a choking hazard. Toy contains magnets. If magnets are swallowed, they can cause serious harm. Not for children under 3 years.

U.S. and foreign patents pending.

© 2007 CRANIUM, INC. ALL RIGHTS RESERVED. THE FOLLOWING ARE TRADEMARKS OR REGISTERED TRADEMARKS OF CRANIUM, INC. IN THE U.S. AND/OR OTHER JURISDICTIONS: CREATIVE CAT, DATA HEAD, EVERYONE SHINES, MAGNABALL, STAR PERFORMER, SUPER FORT, WORD WORM, THE CRANIUM LOGO, AND THE BRAIN LOGO. WE PACK EVERY CRANIUM TOY WITH A VARIETY OF OUTRAGEOUS ACTIVITIES. IT'S UP TO YOU TO USE CAUTION, PLAY IT SMART, AND HAVE FUN.

GET STARTED!

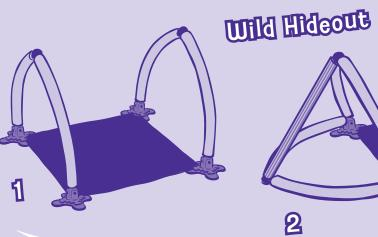






Welcome to Cranium Jungle Adventure

Create your own hideaway with real jungle sounds!





* 2 *

How to Build

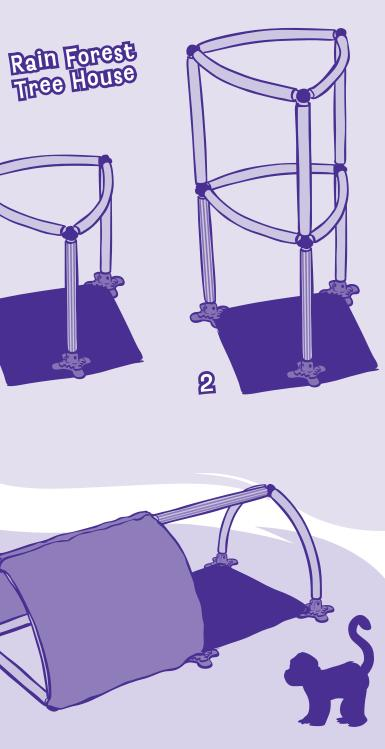
Playtime Ideas:

- Play jungle hide-and-seek with your friends.
- Tell a spooky jungle story with a friend!
- Make jungle animal sounds in your rain forest tree house.
- Go on a safari, find some stuffed animals, and hide them in your safari tent.
- Play jungle drums on the floor of your wild hideout!



k

3



ſ

Free Manuals Download Website <u>http://myh66.com</u> <u>http://usermanuals.us</u> <u>http://www.somanuals.com</u> <u>http://www.4manuals.cc</u> <u>http://www.4manuals.cc</u> <u>http://www.4manuals.cc</u> <u>http://www.4manuals.com</u> <u>http://www.404manual.com</u> <u>http://www.luxmanual.com</u> <u>http://aubethermostatmanual.com</u> Golf course search by state

http://golfingnear.com Email search by domain

http://emailbydomain.com Auto manuals search

http://auto.somanuals.com TV manuals search

http://tv.somanuals.com