223S/223XS Crossover Stereo 2-Way/Mono 3-Way Crossover CHANIEL ONE NOT: ONLY MARKET TO NO

More sound to your amps and speakers

The secret to making speakers sound great lies with the crossover you use. With the dbx® 223s and 223xs Crossovers you'll get great performance, ultra low-noise, rugged reliability and four decades of dbx knowledge and expertise in building the world's finest processors. The 223 uses precision filters to separate the audio signal and direct the correct frequencies to your loudspeaker drivers. By directing only the specific frequency bands to each speaker driver the 223 leaves your amplifiers free to use their full power on the usable signal eliminating distortion and giving your PA system a cleaner and better sound.

The dbx 223 is a dual channel crossover with all the features you would expect from a professional product. They feature Linkwitz-Riley 24dB per octave filters, independent output gain controls for level matching, output phase inversion, 40 Hz low cut filter, and optional mono summing of the low frequency (subwoofer) output. Everything in the design exudes great precision from the solid "click" controls to the high quality 1/4" TRS (223s) and XLR (223xs) inputs and outputs.

Features

- ▶ TRS differentially balanced ins and outs (223s)
- XLR balanced ins and outs (223xs)
- Mode switch for stereo 2-way or mono 3-way operation
- ▶ Low frequency summed (subwoofer) output
- ▶ x10 range switch on both channels
- 40 Hz high pass (low cut) filter both channels
- ► Phase reverse switch on all outputs
- ► Individual level controls on all outputs
- ➤ 24dB per octave Linkwitz-Riley filters (the professional standard)
- Stereo/Mono status LEDs indicate the selected mode
- dbx 2 year parts and labor as standard
- CSA NRTL/C approved
- ► CE compliant

Who uses this product:







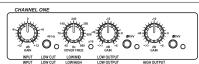


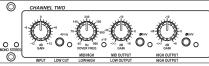


223s/223xs Crossover

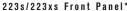
Stereo 2-Way/Mono 3-Way Crossover







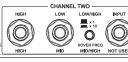
















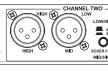




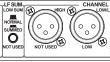














Mono:

223xs Rear Panel

Specifications

INPUTS:

Connectors: 1/4" TRS (223s) / Female XLR (223xs) (pin 2 hot) Electronically balanced/unbalanced, RF filtered Type: Impedance: $>50k\Omega$ Balanced, $>25k\Omega$ unbalanced Max Input Level: >+22dBu balanced or unbalanced

OUTPUTS (223s):

1/4" TRS Connectors:

Impedance-balanced/unbalanced, RF filtered

Impedance: Balanced 200 Ω , unbalanced 100 Ω >+21dBu balanced/unbalanced into $2k\Omega$ or greater Max Output Level:

OUTPUTS (223xs):

Connectors:

Electronically-balanced/unbalanced, RF filtered Type:

Balanced 60Ω , Unbalanced 30Ω

Max Output Level: >+20dBu balanced/unbalanced into 600Ω or greater

CROSSOVER FREQUENCIES:

Stereo Mode:

Impedance:

Low/High: 45 Hz to 960 Hz or 450 Hz to 9.6 kHz (x10 setting)

Mono Mode:

Low/Mid: 45 Hz to 960 Hz or 450 Hz to 9.6 kHz (x10 setting) Mid/High: 45 Hz to 960 Hz or 450 Hz to 9.6 kHz (x10 setting)

Linkwitz-Riley, 24 dB/octave, state-variable Filter Type:

FUNCTION SWITCHES:

Front Panel:

Low Cut: Activates 40 Hz Butterworth, 12 dB/octave high-pass

filter, one switch per channel

Phase Invert: Inverts the phase at the output, one switch per

output

Rear Panel: x10:

Multiplies crossover frequency range by 10, one switch

Selects stereo/mono and 2/3-way operation. Mode: Selects normal (stereo) or mono-summed low LF Sum:

frequency operation

INDICATORS:

Stereo Operation: Green LED Mono Operation: Yellow LED Low Cut: Red LED per channel

x10∙ Green LED per channel

Phase Invert: Red LED per output (3 per channel)

SYSTEM PERFORMANCE:

Bandwidth: 20Hz to 20kHz, +0/-0.5dB Frequency Response: < 3Hz to > 90kHz, +0/-3dBDynamic Range: >106dB, unweighted, any output THD+N.

< 0.004% at +4 dBu, 1 kHz < 0.04% at +20 dBu, 1 kHz

Interchannel Crosstalk: <-80dB, 20Hz to 20kHz Common Mode Rejection: >40dB, typically >55dB @ 1kHz Signal-to-Noise: Ref: +4dBu, 22kHz measurement bandwidth Stereo:

Low Output: > 94dB > 94dB Mid Output: > 93dB High Output: > 91dB > 91dB

POWER SUPPLY:

Power Requirements 15 Watts

Operating Voltage 100 VAC 50/60Hz; 120VAC 60Hz; 230 VAC 50/60 Hz

Operating Temperature 32°F to 113°F (0°C to 45°C)

PHYSICAL:

Dimensions 1.75" x 6.9" x 19" (4.5cm x 17.5cm x 48.26cm)

Weight. Net Weight: 3.7 lbs/1.7 Kg

5.4 lbs/2.5 Kg Shipping Weight:

dbx engineers are constantly working to improve the quality of our products. Specifications are, therefore subject to change without notice.

dbx Professional **Products**

8760 S. Sandy Pkwy. Sandy, Utah 84070

1.801.568.7660 PHONE 1.801.568.7662 FAX

1.801.568.7583 INT'L FAX customer@dbxpro.com

www.dbxpro.com

Free Manuals Download Website

http://myh66.com

http://usermanuals.us

http://www.somanuals.com

http://www.4manuals.cc

http://www.manual-lib.com

http://www.404manual.com

http://www.luxmanual.com

http://aubethermostatmanual.com

Golf course search by state

http://golfingnear.com

Email search by domain

http://emailbydomain.com

Auto manuals search

http://auto.somanuals.com

TV manuals search

http://tv.somanuals.com