

DESCRIPTION

EAW SB subwoofers are premium products designed for the most demanding professional applications. A broad range of capabilities and sizes provide designers with selections that can be specifically matched to the application. Top quality drivers, engineered by EAW, supply the highest output and best sonic performance possible for a given form factor. All SB models are direct radiating, with optimally tuned, vented enclosures. SB subwoofers are the choice where the absolute best sonic performance, highest reliability, and most robust physical construction are required.

The SB1002 is a large-format, high-output subwoofer system that can be ground-stacked or easily flown via an integral rigging system, making it ideal for a wide range of live and installed sound applications. It offers the fatter-sounding output of dual 18-inch cone drivers, with the mounting of these drivers maximizing cone area and minimizing front area, providing the acoustical performance and physical configuration well suited for creating large subwoofer arrays. The drivers are designed specifically for the SB1002, offering very large (4.5-inch) voice coils as well as powerful neodymium magnet structures that also reduce weight.

The SB1002 is designed to be used with sophisticated digital signal processing to optimize the LF response. EAW UX and MX Series processors are recommended for the required crossover and equalization.

The rigging system, similar to that of EAW's popular KF760 Series line arrays, features a fast, easy-to-use two-point approach that accommodates flown arrays of up to 12 SB1002 units. A handle on the rear upper corner of the SB1002 enclosure provides added guidance and convenient "push-pull" ability in the flying process.

Applications include large live music and dance clubs, houses of worship, performing arts/auditoriums, corporate events, and concert touring.

Six Year Warranty.

DUAL 18 INCH SUBWOOFER

See NOTES TABULAR DATA for details

CONFIGURATIO	ON	
Subsystem		
	Transducer	Loading
SU	B 2x 18 in cone	Vented
Operating Mode		
	Amplifier Channels	External Signal Processing
Single-am	p LF1/LF2	DSP w/1-way filter
Dual-am	p LF1, LF2	DSP w/1-way filter
PERFORMANCI	Ē	
Operating Range	28 Hz to 160 Hz	
Nominal Beamwic	lth	
Но	rz 360°	
Ve	ert 360°	
Axial Sensitivity (SPL)	
LF1/LF2 (whole spa	ace) 95 dB	28 Hz to 160 Hz
(half space	e) 101 dB	28 Hz to 160 Hz
Input Impedance	(ohms)	
	Nominal	Minimum
LF1/LF	2 4	3.8 @ 30 Hz
LF1, LF	2 8 (each)	7.5 @ 30 Hz (each)
High Pass Filter		
High Pas	ss =>30 Hz, 12 dB/octav	re
Accelerated Life T	est	
System LF1/LF	² 98 V	2400 W @ 4 ohm
LF1, LF	2 98 V (each)	1200 W @ 8 ohm (each)
Transducer (AES)	1200 W (each)	
Calculated Axial C	Output Limit (whole space	e SPL)
	Average	Peak
LF1/LF2 (whole space) 129 dB		135 dB
(half spac	/	141 dB
ORDERING DAT	-	
Description		Part Number

Description	Part Number		
SB1002 Dual 18 inch Subwoofer Black	0023835		
Optional Accessories			
FB1SB Subwoofer Fly Bar	0023840		
PLT1K2 Caster Pallet	0023841		

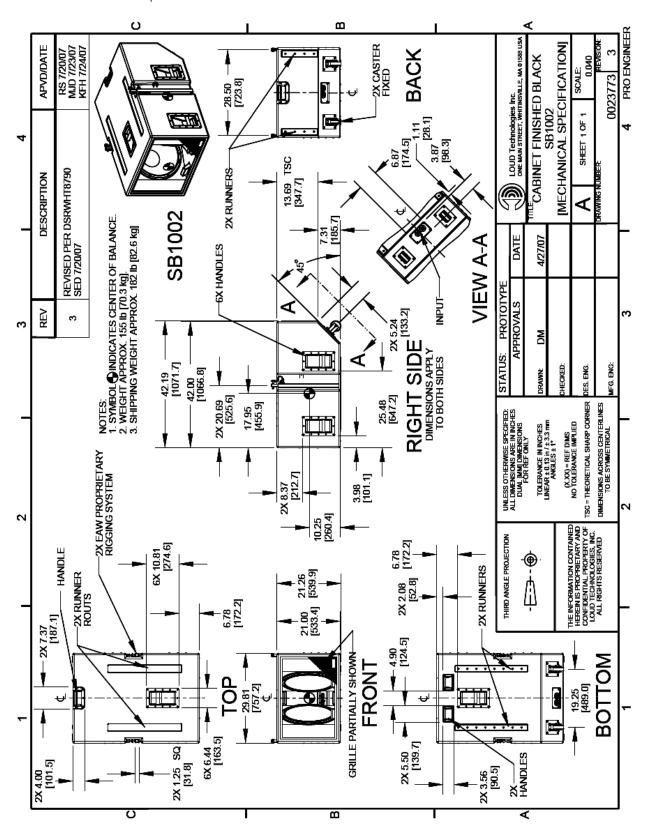


ENCLOSURE

Material Baltic birch plywood

Finish RoadCoat[™] wear resistant textured black paint

Grille Powder-coated perforated steel



NOTES: This drawing has been reduced. Do not scale.

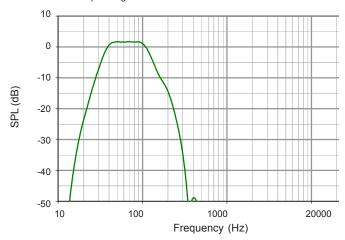


PERFORMANCE DATA

See NOTES GRAPHIC DATA for details

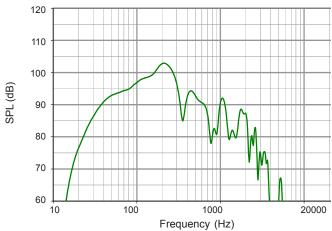
Frequency Response: Processed

LF1/2 Whole Space = green



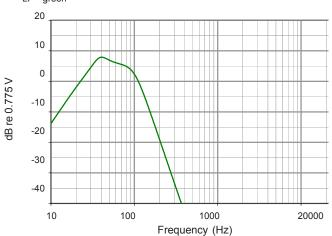
Frequency Response: Unprocessed

LF1/2 Whole Space = green

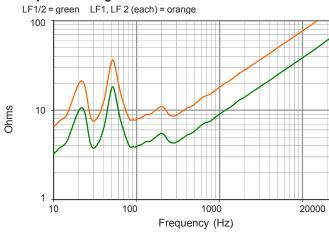


Frequency Response: Digital Signal Processor

LF = green



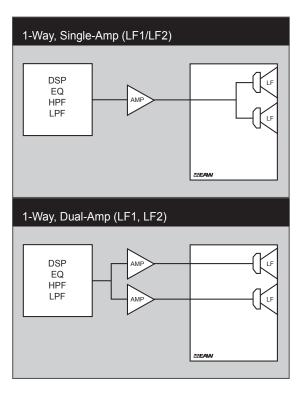
Impedance Magnitude



INPUT PANEL

PIN 1-...LF1PIN 1-...LF2PIN 2-...LF2PIN 2-...LF2PIN 2-...LF2 DATE DATE CE SETAN SB1 002 S/N DESCRIPTION ACCOUNTS WORKS SH 1 MANUACACTURED IN COMA

SIGNAL DIAGRAM



LEGEND

DSP: User-supplied Digital Signal Processor.

HPF: High Pass Filter for crossover or specified High Pass Filter.

LPF: Low Pass Filter for crossover.

LF/MF/HF: Low Frequency / Mid Frequency / High Frequency.

AMP: User-supplied Power Amplifier.

XVR: Passive LPFs, HPFs, and EQ integral to the loudspeaker

NOTES

TABULAR DATA

- 1. Measurement/Data Processing Systems: Primary FChart: proprietary EAW software; Secondary Brüel & Kjær 2012.
- 2. Microphone Systems: Earthworks M30; Brüel & Kjær 4133
- 3. Measurements: Dual channel FFT; length: 32 768 samples; sample rate: 48 kHz; logarithmic sine wave sweep.
- 4. Measurement System Qualification (includes all uncertainties): SPL: accuracy +/-0.2 dB @ 1 kHz, precision +/-0.5 dB 20 Hz to 20 kHz, resolution 0.05 dB; Frequency: accuracy +/-1 %, precision +/-0.1 Hz, resolution the larger of 1.5 Hz or 1/48 octave; Time: accuracy +/-10.4 µs, precision +/-0.5 µs, resolution 10.4 µs; Angular: accuracy +/-1°, precision +/-0.5°, resolution 0.5°.
- 5. Environment: Measurements time-windowed and processed to eliminate room effects, approximating an anechoic environment. Data processed as anechoic or fractional space, as noted.
- 6. Measurement Distance: 7.46 m. Acoustic responses represent complex summation of the subsystems at 20 m. SPL is referenced to other distances using the Inverse Square Law.
- 7. Volts: Measured rms value of the test signal.
- 8. Watts: Per audio industry practice, "loudspeaker watts" are calculated as voltage squared divided by rated nominal impedance. Thus, these are not True Watt units of energy as defined by International Standard.
- 9. SPL: (Sound Pressure Level) Equivalent to the average level of a signal referenced to 0 dB SPL = 20 microPascals.
- 10. Subsystem: This lists the transducer(s) and their acoustic loading for each passband. Sub = Subwoofer, LF = Low Frequency, MF = Mid Frequency, HF = High Frequency.
- 11. Operating Mode: User selectable configurations. Between system elements, a comma (,) = separate amplifier channels; a slash (/) = single amplifier channel. DSP = Digital Signal Processor. IMPORTANT: To achieve the specified performance, the listed external signal processing must be used with EAW-provided settings.
- 12. Operating Range: Range where the processed Frequency Response stays within -10 dB SPL of the power averaged SPL within this range; measured on the geometric axis. Narrow band dips are excepted.
- 13. Nominal Beamwidth: Design angle for the -6 dB SPL points, referenced to 0 dB SPL as the highest level.
- 14. Axial Sensitivity: Power averaged SPL over the Operating Range with an input voltage that would produce 1 W at the nominal impedance; measured with no external processing on the geometric axis, referenced to 1 m.
- 15. Nominal Impedance: Selected 4, 8, or 16 ohm resistance such that the minimum impedance point is no more than 20% below this resistance over the Operating Range.
- 16. High Pass Filter: This helps protect the loudspeaker from excessive input signal levels at frequencies below the Operating Range.
- 17. Accelerated Life Test: System: Maximum test input voltage applied with an EIA-426B defined spectrum; measured with specified signal processing; Transducer: AES2-1984 R 1997.
- 18. Calculated Axial Output Limit: Highest average and peak SPLs possible during the Accelerated Life Test. The Peak SPL represents the 2:1 (6 dB) crest factor of the Life Test signal.

GRAPHIC DATA

- 1. Resolution: To remove insignificant fine details, 1/12 octave cepstral smoothing was applied to acoustic frequency responses and 1/3 octave cepstral smoothing was applied to the beamwidth and impedance data. Other graphs are plotted using raw data.
- 2. Frequency Responses: Variation in acoustic output level with frequency for a constant input signal. Processed: normalized to 0 dB SPL. Unprocessed inputs: 2 V (4 ohm nominal impedance), 2.83 V (8 ohm nominal impedance), or 4 V (16 ohm nominal impedance) referenced to a distance of 1 m.
- 3. Processor Response: The variation in output level with frequency for a constant input signal of 0.775 V = 0 dB reference.
- 4. Impedance: Variation in impedance magnitude, in ohms, with frequency without regard to voltage/current phase. This means the impedance values may not be used to calculate True Watts (see 8 above).



Part Number: RD0442 SB1002 November 2007

Free Manuals Download Website

http://myh66.com

http://usermanuals.us

http://www.somanuals.com

http://www.4manuals.cc

http://www.manual-lib.com

http://www.404manual.com

http://www.luxmanual.com

http://aubethermostatmanual.com

Golf course search by state

http://golfingnear.com

Email search by domain

http://emailbydomain.com

Auto manuals search

http://auto.somanuals.com

TV manuals search

http://tv.somanuals.com