

Download from Www.Somanuals.com. All Manuals Search And Download.

Table of Content

Page# 2-3...Warranty Information and Guidelines

Page# 4.....Focus Component System Features, Tweeter & Crossover Specifications and Mounting Information

Page# 5.....Focus Component System Specifications & Included Items

- Page# 6.....Focus Coaxial Features, Specifications and Mounting Information
- Page# 7.....Focus Coaxial Included Items
- Page# 8.....Custom and Factory Replacement Guide Lines
- Page# 9.....Tweeter Installation

Page# 10.....Component set wiring diagram

Regarding Your Warranty:

Thank you for choosing Earthquake Sound's line of Focus coaxial and component speakers for superior enhancement of your vehicle's audio system. With proper installation and responsible listening, your Focus speakers will give you years of phenomenal listening enjoyment.

We strongly recommend you to have your new Focus speakers installed by an authorized Earthquake Sound dealer: Installation professionals employed by your dealer have the correct tools and knowledge to install your speakers neatly and successfully. Also, when your new products are installed by an authorized dealer, your product will include a FIVE YEAR LIMITED WARRANTY. If you choose to perform your own installation, your warranty will be subject to limitations. Over the counter authorized dealer warranties may very from one dealer to the next. Please read the warranty information in its entirety and use good judgment when making these vital decisions.

Warranty and Guide Lines

Five (5) year limited warranty:

Earthquake warrants the original purchaser that all Factory Sealed New Audio Products be free from defects in material and workmanship under normal and proper use for a period of five (5) years from the date of purchase (as shown on the original bill of sale with serial number affixed/written on it). The five (5) year warranty period is valid only if an authorized Earthquake dealer properly installs the product and the warranty registration card is properly filled out and sent to Earthquake Sound Corporation. If a non-authorized party installs the product a ninety (90) day warranty period will be applied.

(A) Five (5) years limited warranty plan coverage guidelines:

• **First year:** Earthquake pays for labor, parts, and ground freight (only in US mainland, not including Alaska and Hawaii).

• Second year: Earthquake pays for labor and parts only, customer must pay freight both ways.

• Third, fourth & fifth year: Earthquake pays labor only. Customer must pay for parts and freight both ways.

(B) Warning:

Products (sent for repair) that are tested by Earthquake technicians and deemed to have no problem(s) will not be covered by the five (5) year limited warranty. Customer will be charged a minimum of one (1) hour of labor (ongoing rates) plus shipping charges back to customer.

Warranty Continued

(C) Earthquake will repair or replace - at our option - all defective products/parts subject to the following provisions:

• Defective products/parts have not been altered or repaired by other than an Earthquake factory approved technician.

• Products/parts are not subjected to negligence, misuse, improper use, or accident, damaged by improper line voltage, used with incompatible products, or have its serial number or any part of it altered, defaced or removed, or have been used in any way that is contrary to Earthquake's written instructions.

(D) Warranty Limitations:

Warranty does not cover products that have been modified or abused. Including but not limited to the following:

• Damages to speaker cabinet and cabinet finish due to misuse, abuse, or use of improper use of cleaning materials/methods.

• Bent speaker frame, broken speaker connectors, holes in speaker cone, surround & dust cap, burnt speaker voice coil.

- Fading, deterioration of speaker components & finish due to improper exposure to elements.
- Bent amplifier casing, damaged finish on the casing due to abuse, misuse, or improper use of cleaning material.
- Burnt tracers on PCB.
- Product/part damaged due to poor packaging or abusive shipping conditions.
- Subsequent damage to other products.

A warranty claim will not be valid if the warranty registration card is not properly filled & returned to Earthquake with a copy of the sales invoice.

(E) Service Request:

To receive product/s service, contact Earthquake service department at (510) 732-1000 and request an RMA number (Return Material Authorization), items shipped without a valid RMA number will be refused. Make sure you provide us with your complete/correct shipping address, a valid phone number, and a brief description of the problem you are experiencing with the product. In most cases, our technicians might be able to resolve the problem over the phone, thus eliminating the need to ship the product.

(F) Shipping Instructions:

Product/s must be packaged in its original protective box(s) to minimize transport damage. Shipper claims regarding items damaged in transit must be presented to carrier. Earthquake Sound Corporation reserves the right to refuse product improperly packed. Original bill of sale must accompany product returned for service. We encourage you to include with the package a written description of the problem. Ship product to: Earthquake Sound Corp. 2727 Mc Cone Avenue, Hayward, CA 94545. Ph (510) 732-1000. You are responsible for the cost of shipping the product to Earthquake Sound Corporation.

(G) Disputes Resolution:

All disputes - between clients and Earthquake Sound Corporation - resulting from the five (5) years limited warranty policy must be resolved according to the laws & regulations of the county of Alameda -California.

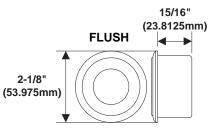
Alternatively you may register your products online at http://earthquakesound.com/form_reg.htm

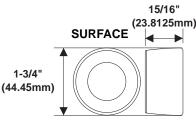
FEATURES

- · Low mass poly injection cone bodies for accuracy & soundquality
- High flow ventilation stamped steel basket design
- Over hung butyl rubber surround for more bass output
- NOMEX / ROMEX spider assemblies for strong durable suspension
- Shallow mount designs for American & foreign cars and trucks
- Multiple Tweeter Mounting Configurations:
- Flush
- Surface
- Surface Angle
- Two-way passive crossover network with high-guality. low-tolerance capacitors

TWEETERS

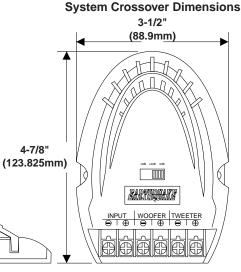
Silk Dome With Neodymium Motor Diameter (inches) 1-1/2 Diameter (mm) 38.1 Impedance 4-Ohm Frequency Response 1kHz - 22kHz Power Handling 40 - 175





SYSTEM CROSSOVER

- Crossover Frequency 3200Hz @ 4-Ohm
- Crossover Slope:
- 24dB/octave High-Pass
- 12dB/octave Low-Pass
- Poly Switch Tweeter Protection

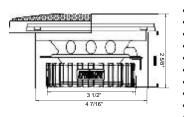


SPECIFICATIONS

System Model Diameter Impedance Frequency Response Sensitivity Power Handling Mounting Diameter (inches) Mounting Diameter (mm) Mounting Depth (inches) 2" Mounting Depth (mm)

FC5.2 5-1/4" (133.35mm) 4-Ohm 65Hz to 22kHz (±3dB) 87dB @ 1W/1M 80 • 150 Watts MAX 4-7/16" 112.71mm 50.8mm

FC6.2 6-1/2" (165.1mm) 4-Ohm 55Hz to 22kHz (±3dB) 87dB @ 1W/1M 100 • 180 Watts MAX 4-15/16" 125.41mm 1-13/16" 44.5mm



FC5.2 / 2-Way Component System: • Two Focus-C5.25, 5.0-inch (127mm) poly cone woofers

- Two Focus-TW-25S, 1-inch (25mm) silk dome tweeters
- Two Focus crossover networks
- · Two metal woofer grilles with travs
- Two compact flush-mount fixtures
- Two compact angle-mount fixtures
- Butvl adhesive putty for woofer grilles
- Eight 8 x 1 1/2" (38.1mm) wood screws
- Eight custom installation mounting clips
- Eight 8 x 1" (25mm) sheet metal screws
- · Eight factory installation mounting clips
- Two 1" (25mm) machine screws
- Two metal spring clips for tweeter fixtures
- · Four speaker wire bundles with pre-attached connectors

0.7.77.77700000000 3 6/16 4 15/1

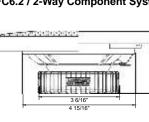
- FC6.2 / 2-Way Component System: Two Focus-C6.5, 6 1/2" (165.1mm) poly cone woofers
 - Two Focus-TW-25S, 1" (25mm) silk dome tweeters
 - Two Focus crossover networks
 - · Two metal woofer grilles with trays
 - Two compact flush-mount fixtures
 - Two compact angle-mount fixtures
 - · Butyl adhesive putty for woofer grilles
 - Eight 8 x 1 1/2" (38.1mm) wood screws
 - Eight custom installation mounting clips
 - Eight 8 x 1" (25mm) sheet metal screws
 - · Eight factory installation mounting clips
 - Two 1" (25mm) machine screws
 - Two metal spring clips for tweeter fixtures
 - Four speaker wire bundles with pre-attached connectors

5

1-1/2"

(38.1mm)

V



FEATURES

- Low mass poly injection cone bodies for accuracy & soundquality
- High flow ventilation stamped steel basket design
- Over hung butyl rubber surround for more bass output
- NOMEX / ROMEX spider assemblies for strong durable suspension
- Shallow mount designs for American & foreign cars and trucks
- Swiveling 20mm silk dome tweeters with neodymium motors

SPECIFICATIONS

Model	F4.0	F5.25	F5x7	FS6.5	F6x9
Diameter (inches)	4"	5-1/4"	5" x 7"	6-1/2"	6" x 9"
Diameter (mm)	101.6mm	133.35mm	127mm x	165.1mm	152.4mm x
			177.8mm		228.6mm
Description	2-Way	2-Way	2-Way	2-Way	3-Way
Impedance	4-Ohm	4-Ohm	4-Ohm	4-Ohm	4-Ohm
Frequency Response	78Hz - 22kHz	70Hz - 22kHz	63Hz - 22kHz	55Hz - 22kHz	40Hz - 22kHz
Sensitivity	86dB	87dB	88dB	89dB	90dB
Power Handling	35 - 70 Max	45 - 90 Max	65 - 130 Max	50 - 100 Max	150 - 300
(watts)					Max

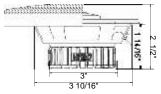
INSTALLATION

Grilles	Yes	Yes	Yes	Yes	Yes
Mounting Diameter (inches)	3-10/16"	4-7/16"	7-3/16" x 5"	4-15/16"	6" x 8-1/2"
Mounting Diameter (mm)	92.075mm	111.125mm	182.56mm x 127mm	125.41mm	152.4mm x 215.9mm
Mounting Depth (inches)	1-14/16"	2"	2-5/16"	1-13/16"	3-6/16"
Mounting Depth (mm)	47.625mm	50.8mm	58.73mm	44.45mm	85.725mm

The rubber magnet boot is for cosmetic purposes only. If the boot compromises mounting space, then you may remove it.

F4.0 / 2-Way Speaker System:

- Two 4" poly cone woofers w/ built-in adjustable 20mm silk dome tweeters
- Two matching metal woofer grilles with trays
- Butyl adhesive putty for woofer grilles
- Eight speaker mounting clips
- Eight 1" (25mm) screws
- Two speaker wire sets with pre-attached connectors



4 7/16

3 1/2"

7 3/16 x 5

F5.25 / 2-Way Speaker System:

• Two 5.25" poly cone woofers w/ built-in swivelling 20mm silk neodymium dome tweeters

- Two matching metal woofer grilles with trays
- Butyl adhesive putty for woofer grilles
- Eight speaker mounting clips
- Eight 1" (25mm) screws
- · Two speaker wire sets with pre-attached connectors

F5x7 / 2-Way Speaker System:

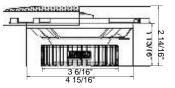
• Two 5" x 7" poly cone woofers w/ built-in swivelling 20mm silk neodymium dome tweeters

- Two matching metal woofer grilles with trays
- Butyl adhesive putty for woofer grilles
- Eight speaker mounting clips
- Eight 1" (25mm) screws
- Two speaker wire sets with pre-attached connectors

FS6.5 / 2-Way Speaker System:

• Two 6.5" shallow mount poly cone woofers w/ built-in swivelling 20mm silk neodymium dome tweeters

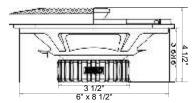
- Two matching metal woofer grilles with trays
- Butyl adhesive putty for woofer grilles
- Eight speaker mounting clips
- Eight 1" (25mm) screws
- · Two speaker wire sets with pre-attached connectors

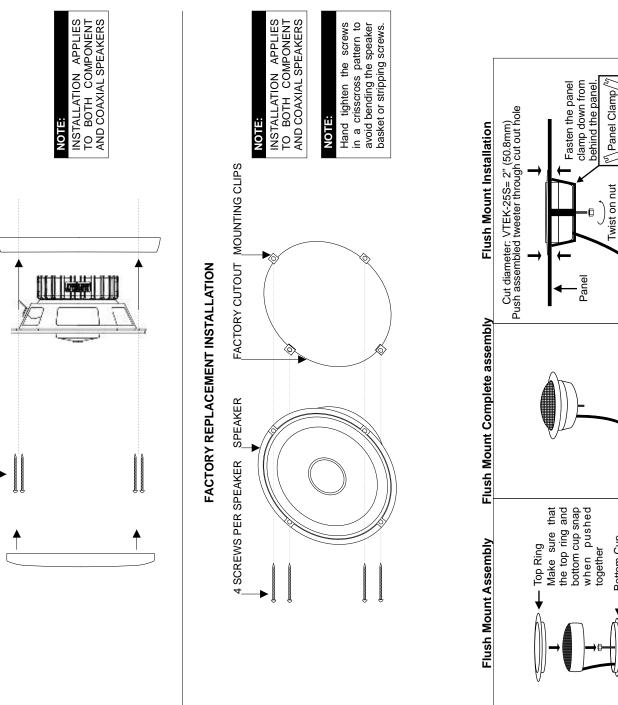


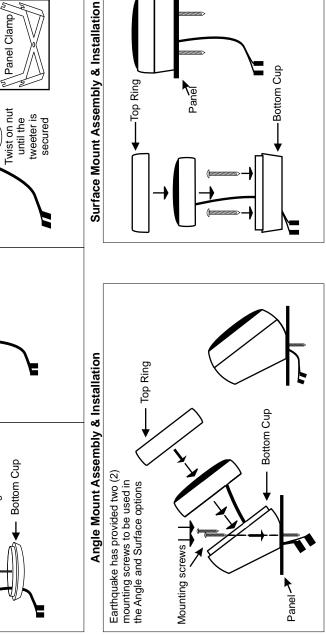
F6x9 / 3-Way Speaker System:

• Two 6" x 9" poly cone woofers w/ built-in swivelling 20mm silk neodymium dome tweeters and 2" high frequency mid-range drivers

- Two matching metal woofer grilles with trays
- Butyl adhesive putty for woofer grilles
- Eight speaker mounting clips
- Eight 1" (25mm) screws
- Two speaker wire sets with pre-attached connectors





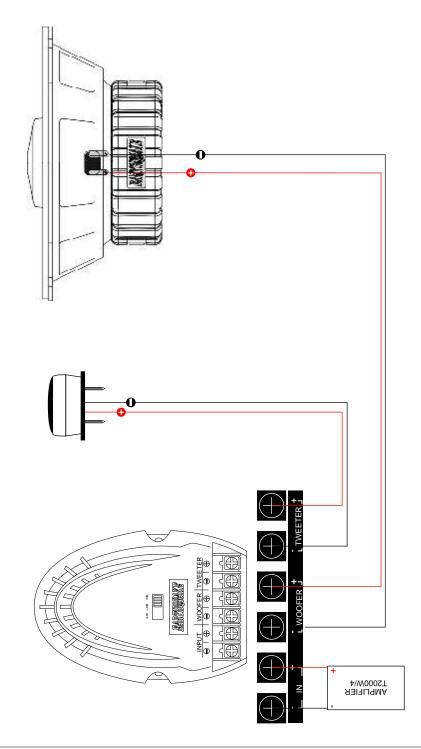


CUSTOM SPEAKER INSTALLATION

GRILLE TRAY

4 SCREWS PER SPEAKER

GRILLE



Free Manuals Download Website <u>http://myh66.com</u> <u>http://usermanuals.us</u> <u>http://www.somanuals.com</u> <u>http://www.4manuals.cc</u> <u>http://www.4manuals.cc</u> <u>http://www.4manuals.cc</u> <u>http://www.4manuals.com</u> <u>http://www.404manual.com</u> <u>http://www.luxmanual.com</u> <u>http://aubethermostatmanual.com</u> Golf course search by state

http://golfingnear.com Email search by domain

http://emailbydomain.com Auto manuals search

http://auto.somanuals.com TV manuals search

http://tv.somanuals.com