

WHITBY

Warm contemporary appeal





A stylish and compact series, ideal for creating a warm, full featured office environment.

Whitby is a stylish and compact series, ideal for creating a warm, functional office environment, yet progressive and durable enough for home office applications. With so many shapes and sizes of worktables and storage options, complete with "media support modules", Whitby is equipped to handle today's technology.

Wall Tables and Wall Extension modules are designed to function as "digital hubs" to easily accommodate CPU's, printers, scanners and supplies in a single compact unit. These worktables integrate effortlessly with wall units and storage accessories to create fully functional offices while still conserving valuable space.

To maximize vertical storage space, Whitby offers stackable 15" deep wall units and hutches in 3 heights - 29", 53" or 78". Wall units are able to accommodate most current personal electronic equipment, such as printers, speakers, fax machines and scanners.

To complete your personalized workstation, options include silver or black tapered legs, casters, feet, drawer handles, and door frames. Units accepting doors offer solid laminate or glazed styles, including clear, frosted or "rice paper" glazing for a complete workspace that looks as good as it works.





grouped together to create complete wall systems

letter and legal size filing

Modular storage components can be Hanging file drawers can accommodate Doors can be added to hutches, cabinets, wall units and towers



aluminum frame (finished in Silver or Black Nickel) with clear glazed inserts, frosted glazed inserts, or rice paper glazed inserts

Download from Www.Somanuals.com. All Manuals Search And Download.





used as returns, islands or end end caps (Delta shown above)

Many table components feature a built-in pull-out shelf to accommodate standard on all drawers and doors and pedestal and storage components and a CPU and/or printer, fax machine, scanner, etc.

Shown in Tiger Mahogany with Black Nickel trim and Azeo seating



are offered in Silver or Black Nickel



Contemporary bow shaped handles are Adjustable feet are standard on all are offered in Silver or Black Nickel



WHITBY



Introducing Whitby — modular components with a warm, contemporary appeal. Available in a large selection of Global laminate finishes.

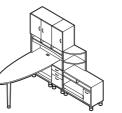
The following sample layouts are representative of the many configurations possible using Whitby components.

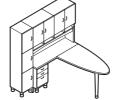




Global - Canada

The Global Group, 1350 Flint Rd., Downsview ON Canada M3J 2J7 Sales & Marketing: Tel (1-877) 446-2251 Customer Service: Fax (800) 361-3182 Government Customer Service: Fax (416) 739-6319







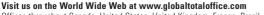


Global - U.S.A. 17 West Stow Road P.O. Box 562 Marlton New Jersey U.S.A. 08053 Tel (856) 596-3390 (800) 220-1900 Fax (856) 596-2516

Global - International 560 Supertest Road Downsview Ontario Canada M3J 2M6 Tel (416) 661-3660 (800) 668-5870 Fax (416) 667-1821

GGI Office Furniture (UK) Ltd. Global Way Darwen Lancashire UK BB3 ORW Tel +44(0) 1254 778500 Fax +44(0) 1254 778519





Offices throughout Canada, United States, United Kingdom, France, Brazil, Australia and Italy. Distribution around the world. A member of the Global Group. Download from Www.Somanuals.com. All Manuals Search And Download.





A stylish and compact series, ideal for creating a warm, full featured office environment.

Whitby is a stylish and compact series, ideal for creating a warm, functional office environment, yet progressive and durable enough for home office applications. With so many shapes and sizes of worktables and storage options, complete with "media support modules", Whitby is equipped to handle today's technology.

Wall Tables and Wall Extension modules are designed to function as "digital hubs" to easily accommodate CPU's, printers, scanners and supplies in a single compact unit. These worktables integrate effortlessly with wall units and storage accessories to create fully functional offices while still conserving valuable space.

To maximize vertical storage space, Whitby offers stackable 15" deep wall units and hutches in 3 heights - 29", 53" or 78". Wall units are able to accommodate most current personal electronic equipment, such as printers, speakers, fax machines and scanners.

To complete your personalized workstation, options include silver or black tapered legs, casters, feet, drawer handles, and door frames. Units accepting doors offer solid laminate or glazed styles, including clear, frosted or "rice paper" glazing for a complete workspace that looks as good as it works.





grouped together to create complete wall systems

letter and legal size filing

Modular storage components can be Hanging file drawers can accommodate Doors can be added to hutches, cabinets, wall units and towers



aluminum frame (finished in Silver or Black Nickel) with clear glazed inserts, frosted glazed inserts, or rice paper glazed inserts

Download from Www.Somanuals.com. All Manuals Search And Download.





used as returns, islands or end end caps (Delta shown above)

Many table components feature a built-in pull-out shelf to accommodate standard on all drawers and doors and pedestal and storage components and a CPU and/or printer, fax machine, scanner, etc.

Shown in Tiger Mahogany with Black Nickel trim and Azeo seating



are offered in Silver or Black Nickel



Contemporary bow shaped handles are Adjustable feet are standard on all are offered in Silver or Black Nickel

Free Manuals Download Website <u>http://myh66.com</u> <u>http://usermanuals.us</u> <u>http://www.somanuals.com</u> <u>http://www.4manuals.cc</u> <u>http://www.4manuals.cc</u> <u>http://www.4manuals.cc</u> <u>http://www.4manuals.com</u> <u>http://www.404manual.com</u> <u>http://www.luxmanual.com</u> <u>http://aubethermostatmanual.com</u> Golf course search by state

http://golfingnear.com Email search by domain

http://emailbydomain.com Auto manuals search

http://auto.somanuals.com TV manuals search

http://tv.somanuals.com