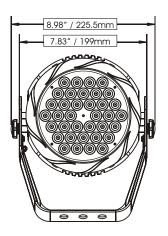
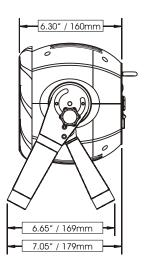
Design LED 36











The Design LED 36 (DLED 36) by Elation Professional is a high output LED color changer equipped with 36 1W Luxeon LEDs, 12 red, 12 green and 12 blue, featuring brilliant light output and infinite color possibilities. A standard beam angle of 39° is produced with the light frost filter (304 LUX / 28 FC @ 3M) and 25° beam angle without the light frost filter. Optional 15° and 45° lens kits are available. The DLED 36 also features built-in macro channel, 0-100% dimming and a strobe effect of 1-18 flashes per second. The design of the fixture is optimized providing up to 100,000 hours estimated LED life, low power consumption and minimal heat emissions with a compact case design the DLED 36 can fit into a 12" x 12" truss easily for truss warmer use. The DLED 36 is fan cooled and rated IP 20, ideal for indoor applications. This unit operates at 120V/60hz and has a built-in power supply and DMX control. DMX control is via 3 or 6 channel operation modes and display is via 12 position binary dip switch. Control data input is via 3-pin XLR connections and rigging includes installed mounting bracket and safety eye hook. Safety cable and 3-pin data cable are included.

FEATURES

- High output LED color changer
- 36 x 1W Luxeon 1 LEDs (12 each R, G, B)
- High quality Luxeon LEDs manufactured by Lumileds, USA
- Long Life L.E.D. (rated at 100,000 Hours)
- Brilliant light output, infinite color possibilities
- Strobe-effect with a maximum flash rate of 18fps
- Dimmer intensity from 0%-100%
- Beam angle: 39° with light frost filter. 25° beam angle with out light frost filter
- 304 LUX / 28 FC @ 3 M
- Compact Design
- Fits into 12" x 12" truss easily for truss warmer use
- Fan cooled
- Built-in power supply and DMX 512 control
- On/off power switch 120v 60hz
- DMX control via 3 or 6 channel operation
- 12 position binary dip switch
- Master/ Slave auto program and music trigger
- Flicker-free operation for television and film
- Low power consumption
- Minimal heat emission

TECHNICAL SPECIFICATIONS

- **DMX Channels:** 3 or 6 DMX operation, built-in macro channel, RGB
- Control: Built-in 3-pin XLR serial data connection
- Dimmer: 0 100% dimming
- Strobe: Strobe effect 1-18 flashes per second
- IP Rating: IP 20
- **Power Supply:** Built-in power supply & DMX-512 control 120V / 60hz
- Power Consumption: 50W
- Lamp: 36 x 1W Luxeon 1 LEDs (12 each R, G, B) Long-life L.E.D.s
- Lamp Life: 100,000 hrs.
- **Dimensions:** (LxWxH) 7" x 8.75" x 10" / 177.8 x 222.25 x 254 mm
- Weight: 9.5 lbs / 4.31 kg
- **Rigging:** Mounting bracket and safety I-hook installed, safety cable & 3-pin data cable included



Design LED 36

COLORS

- 36 x 1W Luxeon 1 LEDs (12 each R, G, B)
- High quality Luxeon LEDs manufactured by Lumileds, USA
- Long Life L.E.D. (rated at 100,000 Hours)
- Brilliant light output, infinite color possibilities



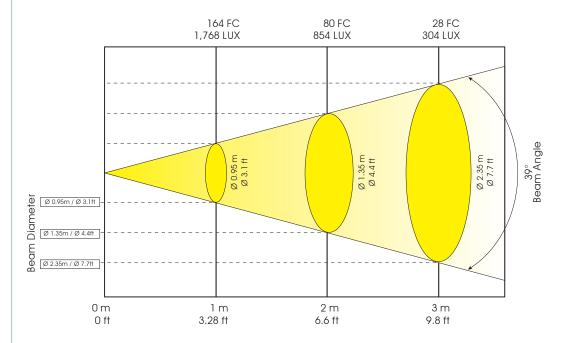


PHOTOMETRICS

Design LED 36 Photometric Beam Angle Data

Beam Angle 39°

LUX x 0.0929 = FC



DMX TRAITS

5

0 - 255

0 - 255

3 Channel Mode:

Channel	Value	Function
1	0 - 255	Red (0-100% red)
2	0 - 255	Green (0-100% green)
3	0 - 255	Blue (0-100% blue)
6 Channel Mode:		
Channel	Value	Function
Channel	Value 0 - 255	Function Red (0-100% red)
Channel 1 2		
1	0 - 255	Red (0-100% red)

Strobe

Dimming (2%-100%)

Free Manuals Download Website

http://myh66.com

http://usermanuals.us

http://www.somanuals.com

http://www.4manuals.cc

http://www.manual-lib.com

http://www.404manual.com

http://www.luxmanual.com

http://aubethermostatmanual.com

Golf course search by state

http://golfingnear.com

Email search by domain

http://emailbydomain.com

Auto manuals search

http://auto.somanuals.com

TV manuals search

http://tv.somanuals.com