FRi-152/85

15-Inch Two-Way Full-Range Passive or Active Speaker System



Key Features

- Compact, Easily Arrayable Cabinets
- RMD[™] Ring Mode Decoupled
- 2" Pure Titanium HF Compression Driver
- Switchable Passive or Active Operation
- Available in Black, White or Unfinished
- Cloth Coverable Grills
- Paintable Enclosure
- 12 Threaded Suspension Points

General Description

The Fri series of Professional Fixed Install Speakers deliver a broad range of performance options including multiple horn patterns, easily switchable passive or bi-amp operation, and EV's World renown transducer technology for response that is smooth and linear. The Fri-152/85 is an economical and flexible solution for the most demanding installations. Offering superior performance, the Fri-152/85 is equipped with twelve 3/8-16 threaded suspension points for easy flying and each cabinet includes 3, 3/8" forged eye-bolts for convenience. All Fri series speakers have a vertical box height of 28" allowing neat, concise and visually appealing arrays. The structural integrity of the Fri cabinets allow for vertical arrays up to 3 boxes in height. Fri speakers are specifically recommended for demanding, cost conscious installations such as Houses of Worship, Nightclubs, Live Music Venues, and mutli-use spaces such as Gymnasiums and Auditoriums. All Fri speakers employ EV's exclusive Ring Mode Decoupling (RMD[™]) and high performance, World Class EV transducer design and technology to ensure maximum speech intelligibility and musical clarity. Additionally, all Fri systems are available in Black, White and Unfinished options.



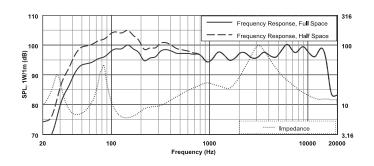
Technical Specifications

42 Hz - 15 kHz
30 Hz - 16 kHz
129 dB
80°
55°
350W Continuous, 1400W Peak
40W Continuous, 160W Peak
98 dB (1W/1m)
DL15BFH 15" (300mm) Driver, 8 ohms
DH2t 2" (51mm) exit Compression Driver, 8 ohms
Two barrier strips
7-ply cross-grain-laminated plywood
Powder Coated perforated 16GA steel
IEC 529 IP24
27.92" x 19.17" x 23.24" (711mm x 487mm x 590mm)
60 lbs (27.3 kg)
72 lbs (32.7 kg)

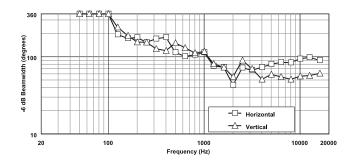
¹ Half Space Measurement.



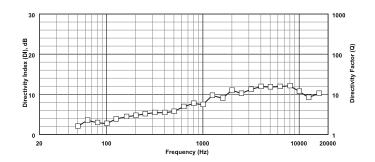
Frequency Response:



Beamwidth:

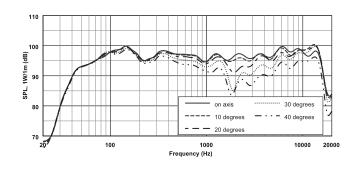


Directivity:

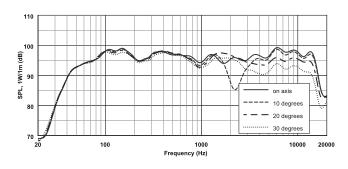


Block Diagram:

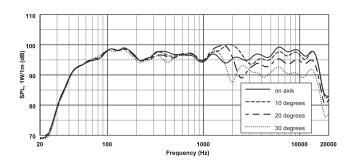
Horizontal Off Axis Frequency Response:

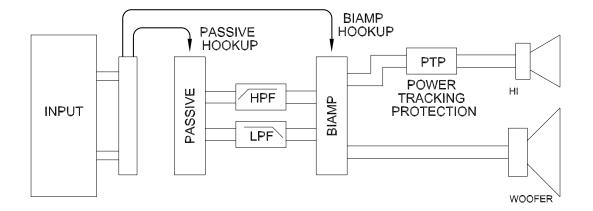


Vertical Off Axis Frequency Response (up):



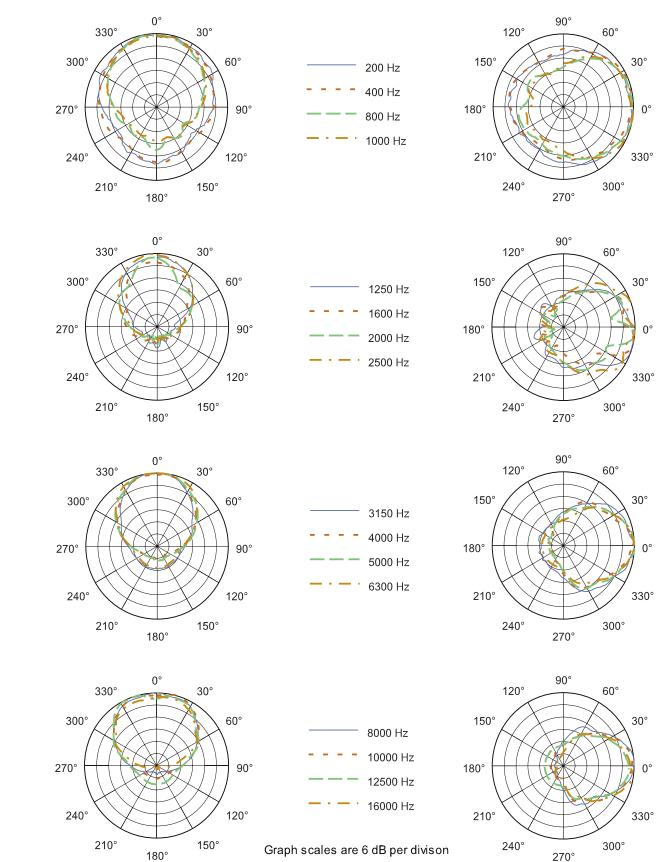
Vertical Off Axis Frequency Response (down):





Download from Www.Somanuals.com. All Manuals Search And Download.

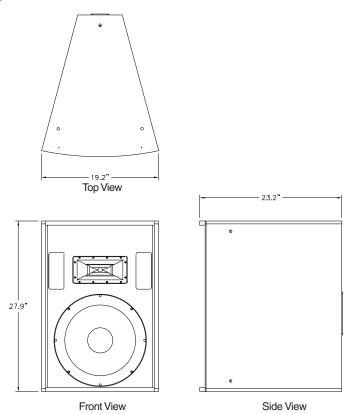
Vertical 1/3 Octave Polars:



Horizontal 1/3 Octave Polars:

Download from Www.Somanuals.com. All Manuals Search And Download.

Dimension Drawings:



Architectural & Engineering Specs:

The two-way full range loudspeaker system shall incorporate a 15" LF transducer and a 2" (51mm) voice coil HF compression driver. The LF driver shall be mounted in a vented enclosure tuned for optimum low-frequency response. The HF driver shall be loaded on a constant-directivity horn with a nominal coverage pattern of 80° (h) x 55° (v). An internal passive filter network shall provide acoustical crossover and system equalization. Input panel shall easily change from passive to biamp operation via internal connector. System frequency response shall vary no more than +/-3 dB from 42 Hz to 15 kHz measured on axis. The loudspeaker shall produce a sound pressure level (SPL) of 98 dB on axis at 1 meter. It shall handle 350 watts of amplifier power long term (EIA Standard), and shall have a nominal impedance of 8 ohms. The loudspeaker enclosure shall be trapezoidal in shape. It shall be constructed of 7-ply cross-grain-laminated plywood and shall employ extensive internal bracing. It shall be finished in aliphatic polyurethane. Input connectors shall be two at 2 terminal barrier strips. A total of twelve 3/8-16 threaded mounting/suspension points shall be provided, (three each on top and bottom, two per side, two on rear). The front of the loudspeaker shall be cloth coverable with a powder-coated perforated 16 GA steel grille.

The two-way loudspeaker shall be the Electro-Voice model FRi-152/85.

FRi-152/85 Part Numbers

- 1152-3393 Unfinished
- 1152-3386 Black
- 1152-3387 White

Ev Electro¹/oice[®]

12000 Portland Avenue South, Burnsville, MN 55337 Phone: 952/884-4051, Fax: 952/884-0043 www.electrovoice.com

© Telex Communications, Inc. 2/2003 Part Number 38110-136 Rev. A U.S.A. and Canada only. For customer orders, contact Customer Service at: 800/392-3497 Fax: 800/955-6831 Europe, Africa, and Middle East only. For customer orders, contact Customer Service at: + 49 9421-706 0 Fax: + 49 9421-706 265 Other International locations. For customer orders, contact Customer Service at: + 1 952 884-4051 Fax: + 1 952 736-4212 For warranty repair or service information, contact the Service Repair department at: 800/685-2606 For technical assistance, contact Technical Support at: 866/78AUDIO

Specifications subject to change without notice.

Free Manuals Download Website <u>http://myh66.com</u> <u>http://usermanuals.us</u> <u>http://www.somanuals.com</u> <u>http://www.4manuals.cc</u> <u>http://www.4manuals.cc</u> <u>http://www.4manuals.cc</u> <u>http://www.4manuals.com</u> <u>http://www.404manual.com</u> <u>http://www.luxmanual.com</u> <u>http://aubethermostatmanual.com</u> Golf course search by state

http://golfingnear.com Email search by domain

http://emailbydomain.com Auto manuals search

http://auto.somanuals.com TV manuals search

http://tv.somanuals.com