when power is applied and an overcurrent condition (2.0 amps or more) exists.

WARNING

Continued operation in an overload condition will cause premature power supply failure.

(5) Channel Overload LEDs — These rear panel LEDs light red to indicate that an overcurrent condition (0.6 amps or more, or a short circuit) exists for the associated output. When the Channel Overload LED lights for a specific output, that output is switched off.

Specifications

Power input	100VAC to 240VAC, 50/60 Hz, 31 watts, internal, auto-switchable
Power output	(10) 12VDC outputs (maximum current of all outputs 2.0 A)
Temperature/humidity	Storage -40° to +158°F (-40° to +70°C) / 10% to 90%, non-condensing Operating +32° to +113°F (0° to +45°C) / 10% to 90%, non-condensing
Rack mount	Yes, with optional rack shelf, part #60-190-01
Enclosure type	Metal
Enclosure dimensions	1.75" H x 4.4" W x 8.5" D
	4.4 cm H x 11.2 cm W x 21.6 cm D
Product weight	1.0 lbs (0.5 kg)
Shipping weight	3 lbs (1.4 kg)
Vibration	ISTA/NSTA 1A in carton
	(International Safe Transit Association)
Listings:	UL, CUL
Compliances:	CE
MTBF	30,000 hours
Warranty	3 years parts and labor

NOTE

Specifications are subject to change without notice.





User's Guide



P/S 100

68-527-01 Rev. C

Universal 12VDC Power Supply



Extron Electronics, USA 1230 South Lewis Street Anaheim, CA 92805 USA 714.491.1500 Fax 714.491.1517 Extron Electronics, Europe Beeldschermweg 6C 3821 AH Amersfoort The Netherlands +31.33.453.4040 Fax +31.33.453.4050 Extron Electronics, Asia 135 Joo Seng Road, #04-01 PM Industrial Building Singapore 368363 +65.6383.4400 Fax +65.6383.4664 Extron Electronics, Japan Daisan DMJ Building 6F 3-9-1 Kudan Minami Chiyoda-ku, Tokyo 102-0074 Japan +81.3.3511.7655 Fax +81.3.3511.7656

Installation

Description

The Extron P/S 100 is a 12VDC 2.0 A universal power supply with ten separate outputs on two 10-connector, 3.5mm captive screw connectors. The outputs are rated at 12V, 200 mA each. The universal power supply can power up to ten devices that require 12VDC external power, such as some Extron interfaces and products in the VersaToolsTM line of basic distribution amplifiers, switchers, and associated video accessories.

The rack mountable P/S 100 has an internal auto-switchable power supply that can accept 100VAC to 240VAC at 50 Hz to 60 Hz.

Installation

For optional rack mounting, mount up to four P/S 100s on a 19" 1U Universal Rack Shelf (Extron part #60-190-01) (figure 1).

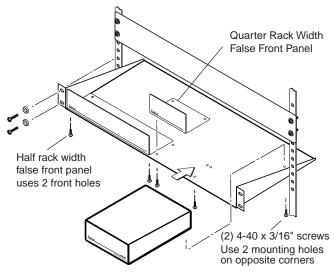


Figure 1 — Rack mounting the P/S 100

- Mount the P/S 100 on the rack shelf, using two 4-40 x 3/16" screws in opposite (diagonal) corners.
- 2. If necessary, mount the half rack width false front panel (included with the Universal Rack Shelf) and/or the quarter rack width false front panel (included with the P/S 100) to the shelf, using two $4\text{-}40 \times 3/16$ " screws in the front holes for each panel.

Rear Panel Connections

(1) Connect the power cables from the various devices that will receive power from the P/S 100 to the 3.5mm captive screw connectors (included) (figure 2).

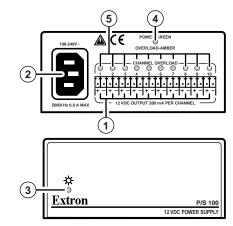


Figure 2 — P/S 100 front and rear panels

Each captive screw connector has ten poles and can support up to five power supply outputs (figure 3).

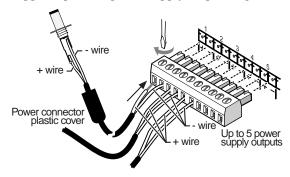


Figure 3 — Connecting power cables to P/S 100

2 Plug in the P/S 100.

Indications

- **3 Power LED** This front panel LED (figure 3) lights to indicate that the P/S 100 is receiving power.
- (4) Power/Overload LED This rear panel LED lights green when power is applied and is normal, and lights amber

Free Manuals Download Website

http://myh66.com

http://usermanuals.us

http://www.somanuals.com

http://www.4manuals.cc

http://www.manual-lib.com

http://www.404manual.com

http://www.luxmanual.com

http://aubethermostatmanual.com

Golf course search by state

http://golfingnear.com

Email search by domain

http://emailbydomain.com

Auto manuals search

http://auto.somanuals.com

TV manuals search

http://tv.somanuals.com