

P-7C



Please read these instructions before use. Do not discard: keep for future reference.

fellowes.com



KEY

A. Shredder head D. Bin F. Control switch
B. Paper entry E. See safety instructions I 1. ON
C. Card entry 0 2. OFF
R 3. Reverse

CAPABILITIES

Will shred: Paper, staples and credit cards

Will not shred: CD/DVDs, adhesive labels, continuous form paper, transparencies, newspaper, cardboard, paper clips, laminates, file folders, X-rays or plastic other than noted above

Paper shred size:

Maximum:

 Sheets per pass
 7*

 Cards per pass
 1*

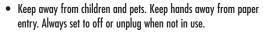
 Paper entry width
 9 in. (229mm)

*8.5 in. x 11 in., 20 lb., (75g) paper at 120V/60 Hz, 3.0Amps; heavier paper, humidity or other than rated voltage may reduce capacity. Recommended daily usage rates: 10-20 paper passes; 5 cards. () 7 sheets per pass.

WARNING: IMPORTANT SAFETY INSTRUCTIONS — Read Before Using!

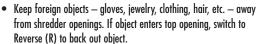




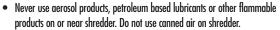














 Do not use if damaged or defective. Do not disassemble shredder. Do not place near or over heat source or water.

- Avoid touching exposed cutting blades under shredder head.
- The grounded socket-outlet shall be installed near the equipment and shall be easily accessible.

BASIC SHREDDING OPERATION



Continuous operation: 2-4 minute maximum

NOTE: Shredder runs briefly after each pass to clear entry. Continuous operation beyond 2-4 minutes will trigger a 20-minute cool down period.

PAPER/CARD



Set to Off (0) and plug in



Set to On (I)



Feed into paper/card entry and release



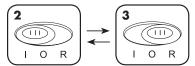
Set to Off (0) and unplug

TROUBLESHOOTING

Paper jam: Set to Off (0) and empty bin. Replace bin and follow any or all of the below procedures.



Set to Reverse (R) for 2-3 seconds



Alternate slowly back and forth



Set to Off (0) and unplug



Gently pull uncut paper from paper entry. Plug in.



Set to Reverse (R)

Shredder doesn't start:

Make sure switch is in ON position (I).

Make sure head is on basket correctly.

Check for jam.

Remove and empty basket.

Wait 20 minutes for motor to cool down.

BASIC PRODUCT MAINTENANCE

OILING SHREDDER (4



All cross-cut shredders require oil for peak performance. If not oiled, a machine may experience diminished sheet capacity, intrusive noise when shredding and could ultimately stop running. To avoid these problems, we recommend you oil your shredder each time you empty your waste bin.

FOLLOW OILING PROCEDURE BELOW AND REPEAT TWICE



Set to Off (0)



*Apply oil across entry



Set to On (I)



Shred one sheet



Set to Reverse (R) for 2-3 seconds

ACAUTION *Only use a non-aerosol vegetable oil in long nozzle container such as Fellowes 35250



LIMITED PRODUCT WARRANTY

LIMITED WARRANTY Fellowes. Inc. ("Fellowes") warrants the cutting blades of the machine to OF MERCHANTABILITY OR FITNESS FOR A PARTICULAR PURPOSE. IS HEREBY LIMITED IN DURATION be free from defects in material and workmanship for 1 year from the date of purchase by the original consumer. Fellowes warrants all other parts of the machine to be free of defects in material and workmanship for 3 years from the date of purchase by the original consumer. If any part is found to be defective during the warranty period, your sole and exclusive remedy will be repair or replacement, at Fellowes' option and expense, of the defective part. This warranty does not apply in cases of abuse, mishandling, or unauthorized repair, ANY IMPLIED WARRANTY, INCLUDING THAT

TO THE APPROPRIATE WARRANTY PERIOD SET FORTH ABOVE. In no event shall Fellowes be liable for any consequential or incidental damages attributable to this product. This warranty gives you specific legal rights. The duration, terms, and conditions of this warranty are valid worldwide, except where different limitations, restrictions, or conditions may be required by local law. For more details or to obtain service under this warranty, please contact us or your dealer.



Useful Phone Numbers

Help Line	
Australia	+1-800-33-11-77
Canada	+1-800-665-4339
Fellowes	
Australia	+61-3-8336-9700
Benelux	+31-(0)-76-523-2090
Canada	+1-905-475-6320
Deutschland	+49-(0)-5131-49770
Espana	+34-90-233-55-69
France	+33-(0)-1-78-64-91-00
Italia	+39-071-730041

Europe	00-800-1810-1810
Mexico	+1-800-234-1185
United States	+1-800-955-0959
Japan	+81-(0)-3-5496-2401
Korea	+82-(0)-2-3462-2884
Malaysia	+60-(0)-35122-1231
Polska	+48 (22) 481-96-12
Singapore	+65-6221-3811
United Kingdom	+44-[0]-1302-836836
United States	+1-630-893-1600

Free Manuals Download Website

http://myh66.com

http://usermanuals.us

http://www.somanuals.com

http://www.4manuals.cc

http://www.manual-lib.com

http://www.404manual.com

http://www.luxmanual.com

http://aubethermostatmanual.com

Golf course search by state

http://golfingnear.com

Email search by domain

http://emailbydomain.com

Auto manuals search

http://auto.somanuals.com

TV manuals search

http://tv.somanuals.com