FRIGIDAIRE

affinity



Front Load Dryers

FAQE7017K W/B



Signature Features



Fits-More™ 7.0 Cu. Ft. Dryer
The largest capacity dryer in a standard size¹ lets you dry more at once.



Save Your SettingsAutomatically saves your last dry setting so you can save time when doing laundry.



DrySense™ TechnologyDries your clothes more precisely, reducing wrinkles.



Express-Select™ ControlsEasily select options and cycles with the touch of a button.

7.0 Cu. Ft. Electric

Powerful Performance

7 Cycles Including -

Quick Cycle (Fast 25-minute dry cycle) Heavy Cycle

12 Options

Shrink Guard

Extended Tumble

- 5 Temperature Selections Including -Sanitize (NSF Certified in 1 Cycle)
- 4 Dryness Levels
- 3 Status Indicators

Electronic Moisture Sensor

6 Auto Dry Cycles

6 Timed Dry Cycles

Heater (4700W)

Performance-Driven Style

TimeWise™ Technology Painted Steel Drum

More Easy-To-Use Features

Estimated Time Remaining SilentDesign™ Interior Light

SpaceWise™ Design

Reversible Door

Optional 15" Largest Capacity² Drawer Pedestals

Classic White - PN# APWD15W

Classic Black - PN# APWD15E

NSF® International Certification

Capacities

Total Capacity 7.0 Cu Ft.

Overall Exterior Dimensions

 Height
 36"

 Width
 27"

 Depth
 29-3/4"

Available in:



¹Based on dryers 36" or less in height and 27" or less in width

²Based on manufacturer specifications.

Rear

27'

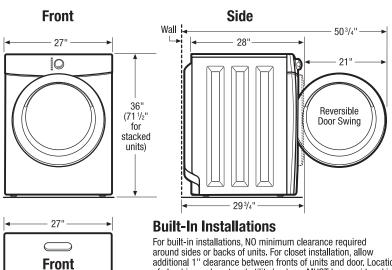
240V

Power

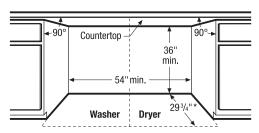
supply

61/2"

33/4"

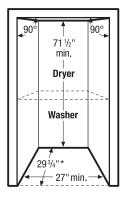


additional 1" clearance between fronts of units and door, Location of plumbing, exhaust and utility hookups MUST be considered in built-in installations. For additional installation details, refer to Product Installation Guides on web



Side-by-Side Units in Under-Counter Installation Can be installed with standard countertop and/or cabinetry.

* To achieve minimal installation depth dimensions, dryer MUST be vented straight back. For installation with quick-turn 90° elbow, refer to Product Installation Guide on web for approximate clearances incurred with multi-directional exhausting options in freestanding, pedestal-mounted, or stacked installation.



Stacked Units in Recessed or Closet Installation

For detailed stacked installation, refer to instructions included with Stacking Kit or on web. Note: Stacked installation requires modified utility hookup locations for dryer. For details, refer to Product Installation Guide on web.

Front Load Dryer Specifications

on web.

• Product Shipping Weight (approx.) - 140 Lbs.

261/4"

Side

Pedestal Installation

with pedestal or on web.

Note: Pedestal Installation

Product Installation Guide

Elevates dryer height to 51 1/4". For detailed pedestal installation, refer to instructions included

requires modified utility hookup

locations. For details, refer to

15" Drawer

151/4

- · An electrical supply with grounded three-prong receptacle is required.
- Voltage Rating 240V/60 Hz/30 Amps
- Single phase 3- or 4-wire cable, 240 Volt, 60 Hertz AC only electrical supply with ground required on separate circuit fused on both sides of line. (Do not use same circuit as washer.)
- Connected Load (kW Rating) @ 240 Volts = 5.0 kW
- Amps @ 240 Volts = 24 Amps
- Dryer MUST employ a 3-conductor NEMA 10-30 type SRDT or 4-conductor NEMA 14-30 type SRDT or ST (as required), rated at 240 volt AC minimum, 30 amp power supply cord marked for use with clothes dryers (not supplied).
- Grounding through neutral link prohibited in specific applications and certain locales, requiring use of 4-wire system. (For detailed electrical requirements, refer to Product Installation Guide on web.)
- Always consult local and national electric codes.
- Can be installed alone, with or without optional 15" Drawer Pedestal, or stacked above matching Frigidaire® Affinity Washer, which requires installation of optional Dryer Stacking Kit. (For installation details, refer to instructions included with optional pedestal or stacking kit or on web.)
- · Can be built in with matching Frigidaire® Affinity Washer in undercounter, recessed or closet installation. (Refer to Built-In Installations on this page for cutout dimensions. For additional installation details, refer to Product Installation Guide on web.)
- Closet installation requires vented door with 2 unobstructed louvered openings, minimum 60 sq. in. each, located 3" from top and bottom

- of door. Full-length 120 sq. in. opening also acceptable. Allow additional 1" clearance between fronts of units and closed door.
- Do NOT install in area exposed to dripping water or outdoor weather conditions, or where gasoline or other flammables, including automobiles, are kept or stored.
- Floor MUST be solid with 1" maximum slope. Do NOT install on carpeted surface.
- · Dryer MUST exhaust to outside of building, NOT into any concealed space.
- Exhaust installation requires minimum 4"-diameter rigid or flexible metal duct with approved vent hood having swing-out damper(s). Do NOT use flexible plastic or metal foil duct and use shortest run possible.
- Leveling legs supplied to level dryer properly and reduce excessive noise and vibration.

Note: For planning purposes only. Refer to Product Installation Guide on the web at frigidaire.com for detailed instructions.

Optional Accessories

- Drver Stacking Kit (PN# 134700600).
- •15" Classic White Drawer Pedestal (PN# APWD15W).
- 15" Classic Black Drawer Pedestal (PN# APWD15E).
- Mobile Home Installation Kit (PN# 137067200).
- Drying Rack (PN# 137067300)



Free Manuals Download Website

http://myh66.com

http://usermanuals.us

http://www.somanuals.com

http://www.4manuals.cc

http://www.manual-lib.com

http://www.404manual.com

http://www.luxmanual.com

http://aubethermostatmanual.com

Golf course search by state

http://golfingnear.com

Email search by domain

http://emailbydomain.com

Auto manuals search

http://auto.somanuals.com

TV manuals search

http://tv.somanuals.com