FRIGIDAIRE

affinity.

FAQG7072L R/N/A/W



Optional SpaceWise® Pedestal Drawer Shown

Signature Features



Ultra-Capacity Dryer The largest in its class¹, so you do more laundry with less effort.



DrySense[™] Technology Dries your clothes more precisely, reducing wrinkles.



Quick Dry Dry a full load in just 25 minutes.²



TimeWise® Technology TimeWise® technology ensures wash time equals dry time — so you don't wait for clothes to dry.



10 Dry Cycles 7.0 Cu. Ft. Gas

Product Dimensions

Height	36″
Width	27"
Depth	30-5/16″

More Easy To Use Features

One-Touch™ Wrinkle Release This option features Wrinkle Release Technology that finishes by tumbling without heat, preventing wrinkles, so your clothes look great every time.

No-Wash Sanitize Cycle

A convenient option to quickly sanitize or refresh items without washing. Perfect for delicate items or children's plush toys.

Energy Saver Option Reduces energy use up to 35%.³

Express-Select[®] Controls Easily select options with the touch of a button.

SilentDesign™ Designed for quiet operation.

Optional Pedestal Drawer



NSF* International Certification



Available in:



¹Based on 7.0 cu. ft. capacity on 36" installation platform.

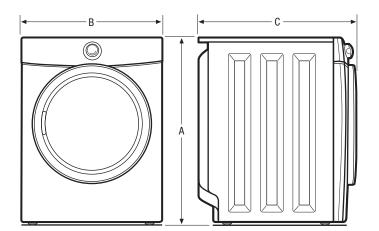
Passed on AHAM standard for 8 lb. load for various load compositions/Quick Cycle selected. Based on a 3 lb. delicate AHAM load as compared to not using energy saver option for the same model.

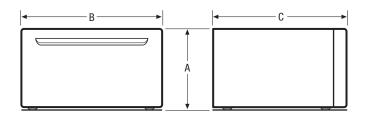
FRIGIDAIRE

affinity.

Features		
	7.0	
Total Capacity (Cu. Ft.)	7.0	
Controls	Express-Select*	
Dryer Drum Interior	Stainless Steel	
Interior Light	Yes	
Door Trim	Chrome	
Ready Steam™	N/	
DrySense™ Technology	Yes	
Wrinkle Release Technology	Yes	
TimeWise® Technology	Yes	
Moisture Sensor	Yes	
Time Remaining Indicator	Yes	
Cycle Status Lights	Yes	
Cycle Signal	Chime	
Cycle Signal "On/Off"	Yes	
Cycle Signal Volume Control	Yes	
Control Lock	Yes	
Start/Pause/Cancel Buttons	Yes	
Energy Saver Option	Yes	
Delay Start	1 to 12 Hours	
Tumble Speed (RPM)	50	
Reversible Door	Yes	
Lint Screen	Yes	
Sound Package	SilentDesign™	
Adjustable Leveling Legs	Yes	
Cycles		
Dry Cycles	10	
Specialty Cycles	0	
Options		
Temperature Selections	5	
Dryness Level Selections	5	
Timed Dry	15, 30, 45, 90	
Optional Accessories		
-		
Dryer Stacking Kit	PN# STACKIT4X	
15" Frigidaire Affinity [®] Pedestal Drawers		
Classic Red (R)	(R) PN# CFPWD15R	
Classic Blue (N)	(N) PN# CFPWD15N	
Classic Silver (A)	(A) PN# CFPWD15A	
Classic Black (B)		
Classic White (W)	(W) PN # CFPWD15W	
Mobile Home Installation Kit	PN# 137067200	
LP Gas Conversion Kit	PN# PCK4200	
Drying Rack	PN#137067300	
Certifications		
NSF* Certified Sanitize	Yes	
Specifications		
Gas Connection	Left Bottom Rear	
Power Cord Location	Right Bottom Rear	
Voltage Rating	120V/60Hz/15A	
Connected Load (kW Rating) @ 120 Volts ¹	0.5	
Amps @ 120 Volts	7	
Heating Element (BTU/HR)	20,000	
Shipping Weight (Approx.)	140 Lbs.	
For use on adequately wired 1201/ dedicated circuit baying 2-wire service		

¹For use on adequately wired 120V, dedicated circuit having 2-wire service with a separate ground wire. Appliance must be grounded for safe operation. FAQG7072L R/N/A/W 7.0 Cu. Ft. Gas





NOTE: For planning purposes only. Always consult local and national electric, gas and plumbing codes. Refer to Product Installation Guide on the web at frigidaire.com for detailed instructions.



Product Dimensions	
A-Height (Single)	36″
Height (Stacked)	71-1/2"
B-Width	27"
C-Depth	30-5/16″
Depth with Door Open 90°	51-7/16″
Pedestal Dimensions	
A-Height	15-1/4"
B-Width	27"
C-Depth	26-1/4"

Accessories information available on the web at **frigidaire.com**

FRIGID∆IRE

USA • 10200 David Taylor Drive • Charlotte, NC 28262 • 1-800-FRIGIDAIRE • frigidaire.com CANADA • 5855 Terry Fox Way • Mississauga, ON L5V 3E4 • 1-800-265-8352 • frigidaire.ca

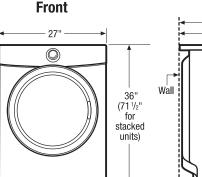
FAQG7072L 04/11

Specifications subject to change. Printed in the U.S.A.

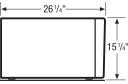
FRIGIDAIRE affinity.

Front Load Dryers

FAQG7072L R/N/A/W 7.0 Cu. Ft. Gas

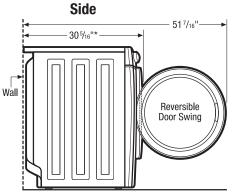






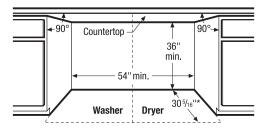
15" Drawer Pedestal Installation

Elevates dryer height to 51 1/4". For detailed pedestal installation, refer to instructions included with pedestal or on web. Note: Pedestal Installation requires modified utility hookup locations. For details, refer to Product Installation Guide on web.



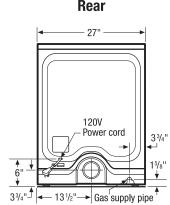
Built-In Installations

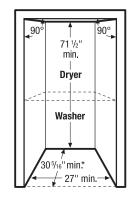
For built-in installations, NO minimum clearance required around sides or backs of units. For closet installation, allow additional 1" clearance between fronts of units and door. Location of plumbing, exhaust and utility hookups MUST be considered in built-in installations. For additional installation details, refer to Product Installation Guides on web



Side-by-Side Units in Under-Counter Installation Can be installed with standard countertop and/or cabinetry.

* To achieve minimal installation depth dimensions, dryer MUST be vented straight back. For installation with quick-turn 90° elbow, refer to Product Installation Guide on web for approximate clearances incurred with multi-directional exhausting options in freestanding, pedestal-mounted, or stacked installation.





Stacked Units in Recessed or Closet Installation For detailed stacked installation, refer to instructions included with Stacking Kit or on web. Note: Stacked installation requires modified utility hookup locations for dryer. For details, refer to Product Installation Guide on web.

Front Load Dryer Specifications

- Product Shipping Weight (approx.) 140 Lbs.
- An electrical supply with grounded three-prong receptacle is required. The power supply circuit must be installed in accordance with current edition of National Electrical Code (ANSI/NFPA 70) and local codes & ordinances. (Do not use same circuit as washer.)
- Voltage Rating 120V/60 Hz/15 Amps
- Amps @ 120 Volts = 7 Amps
- Connected Load (kW Rating) @ 120 Volts = 0.5 kW
- Equipped with 120V 3-wire power supply cord, approx. 60" long.
- Always consult local and national electric & gas codes.
- Can be installed alone, with or without optional 15" Drawer Pedestal, or stacked above matching Frigidaire® Affinity Washer, which requires installation of optional Dryer Stacking Kit. (For installation details, refer to instructions included with optional pedestal or stacking kit or on web.)
- Can be built in with matching Frigidaire® Affinity Washer in undercounter, recessed or closet installation. (Refer to Built-In Installations on this page for cutout dimensions. For additional installation details, refer to Product Installation Guide on web.)
- Closet installation requires vented door with 2 unobstructed louvered openings, minimum 60 sq. in. each, located 3" from top and bottom of door. Full-length 120 sg. in. opening also acceptable. Allow additional 1" clearance between fronts of units and closed door.
- Do NOT install in area exposed to dripping water or outdoor weather conditions; where gasoline or other flammables are kept or stored; or where dryer comes in contact with curtains, drapes or anything that will obstruct flow of combustion and ventilation air.

- For garage installation, dryer MUST be located minimum 18" above floor.
- Floor MUST be solid with 1" maximum slope. Do NOT install on carpeted surface.
- Dryer MUST exhaust to outside of building, NOT into any concealed space
- Exhaust installation requires minimum 4"-diameter rigid or flexible metal duct with approved vent hood having swing-out damper(s). Do NOT use flexible plastic or metal foil duct and use shortest run possible.
- Gas supply line should be 1/2" pipe and MUST have individual shutoff valve.
- Leveling legs supplied to level dryer properly and reduce excessive noise and vibration.

Note: For planning purposes only. Refer to Product Installation Guide on the web at frigidaire.com for detailed instructions.

Optional Accessories

- Dryer Stacking Kit (PN# STACKIT4X).
- 15" Classic Red Drawer Pedestal (PN# CFPWD15R).
- 15" Classic Blue Drawer Pedestal (PN# CFPWD15N).
- 15" Classic Silver Drawer Pedestal (PN# CFPWD15A).
- 15" Classic White Drawer Pedestal (PN# CFPWD15W).
- Mobile Home Installation Kit (PN# 137067200).
- LP Gas Conversion Kit (PN# PCK4200).
- Drying Rack (PN# 137067300).



FRIGIDAIRE

USA • 10200 David Taylor Drive • Charlotte, NC 28262 • 1-800-FRIGIDAIRE • frigidaire.com CANADA • 5855 Terry Fox Way • Mississauga, ON L5V 3E4 • 1-800-265-8352 • frigidaire.ca

FAQG7072L 10/10

Specifications subject to change Printed in the U.S.A

Free Manuals Download Website <u>http://myh66.com</u> <u>http://usermanuals.us</u> <u>http://www.somanuals.com</u> <u>http://www.4manuals.cc</u> <u>http://www.4manuals.cc</u> <u>http://www.4manuals.cc</u> <u>http://www.4manuals.com</u> <u>http://www.404manual.com</u> <u>http://www.luxmanual.com</u> <u>http://aubethermostatmanual.com</u> Golf course search by state

http://golfingnear.com Email search by domain

http://emailbydomain.com Auto manuals search

http://auto.somanuals.com TV manuals search

http://tv.somanuals.com