

GALLERY<sub>®</sub>



# Double Wall Ovens

FGET3065K F/W/B



## Signature Features



#### **Quick Preheat**

Preheat in less than six minutes.1



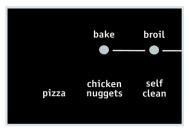
## **Express-Select® Controls**

Easily set cooking temperature or choose one-touch cooking options.



#### **True Convection**

Multi-rack baking is faster and more even with True Convection.



## **One-Touch Options**

Our ovens feature easy-to-use one-touch buttons so you can cook pizza or chicken nuggets — or even add a minute to the timer — with the touch of a button.

# 30" Electric

## **Product Dimensions**

 Height
 50-7/16"

 Width
 30"

 Depth
 24-1/2"

## More Easy-To-Use Features

#### SpaceWise® Half Rack

Flexible rack system that adjusts to cook multiple dishes at once. Remove the half rack and you'll have extra height for tall dishes

## One-Touch Keep Warm Setting

Just one touch of a button keeps food warm until everything — and everyone — is ready.

#### Real Stainless Steel<sup>2</sup>

Real stainless steel with a protective coating that reduces fingerprints and smudges so it's easy to clean.

## **Effortless™ Convection**

Takes the guesswork out of convection cooking — our oven does the converting for you.

# **Even Baking Technology**

Our latest technology ensures even baking every time.

# Auto Oven Shut-Off

As an extra safety measure, the oven will automatically shut off after six hours.

#### **Power Broil**

Added power means you can broil food more evenly.

## One-Touch Self Clean


Start the self-cleaning cycle with just the touch of a button.

# **Delay Start**

Set your oven to begin cooking on your schedule. It can be programmed from one to 24 hours.

Sabbath Mode (Star-K\* Certified)

## Available in:

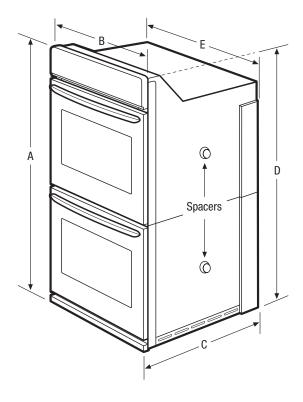


<sup>1</sup>Based on single rack cooking performance, not set temperature, using Quick Preheat. <sup>2</sup>Select models only.



GALLERY.

Features		
Oven Control/Timing System	Express-Select*	
Windows	Extra-Large	
Exterior Door Finish	Real Stainless Steel (F), Color-Coordinated (W/B)	
Handle Design	Stainless Steel (F), Color-Coordinated (W/B)	
Oven Cleaning System	Self Clean	
Oven Controls		
Bake/Broil	Voc / Variable (400 F00 %F)	
<u> </u>	Yes/Variable (400 - 500 °F)	
Convection Conversion	Effortless™	
Convection Bake/Broil/Roast	Yes/Yes/Yes	
Oven Preheat	Quick	
My Favorite		
Chicken Nugget Button	Yes	
Pizza Button	Yes	
Keep Warm	Yes	
Add-a-Minute	Yes	
Delay Start	Yes	
Self-Clean / Clean Option	Yes/Quick	
Delay Clean	2, 3, 4 Hours	
Kitchen Timer/Timed Cook Option	Yes/Yes	
Control Lock	Yes	
Auto Oven Shut-Off	Yes	
Oven Lock-Out	Yes	
Upper Oven Features		
••	4.2	
Capacity (Cu.Ft.)		
Convection System	True Convection	
Oven Light	2	
Hidden Bake Element	Yes	
Rack Configuration	1 Heavy Duty, 1 SpaceWise* Half Rack, 1 Offset Rack	
Baking System	Even Baking Technology	
Broiling System	Power Broil	
Bake/Broil Element (Watts)	2,200/4,000	
Lower Oven Features		
Capacity (Cu.Ft.)	4.2	
Convection System	True Convection	
Oven Light	2	
Hidden Bake Element	Yes	
Rack Configuration	1 Heavy Duty, 1 SpaceWise* Half Rack, 1 Offset Rack	
Baking System	Even Baking Technology	
Broiling System	Power Broil	
Bake/Broil Element (Watts)	2,200/4,000	
Optional Accessories		
3"-High Bottom Trim - Stainless Steel (F)/White (W)/Black (B)	(F) PN# 318258707 (W) PN# 318258703	
	(B) PN# 318258704	
Certifications	(B) PN# 318258704	
	(B) PN# 318258704	
Certifications	(B) PN# 318258704	
Certifications A.D.A. Compliant		
Certifications  A.D.A. Compliant  Sabbath Mode (Star-K* Certified)  Specifications	Yes	
Certifications  A.D.A. Compliant Sabbath Mode (Star-K* Certified)  Specifications  Oven Interior (H x W x D)	Yes 16-1/2" x 24-1/8" x 18-1/32"	
Certifications  A.D.A. Compliant Sabbath Mode (Star-K* Certified)  Specifications  Oven Interior (H x W x D)  Power Supply Connection Location	Yes  16-1/2" × 24-1/8" × 18-1/32"  Left Bottom Rear	
Certifications  A.D.A. Compliant Sabbath Mode (Star-K* Certified)  Specifications  Oven Interior (H x W x D)  Power Supply Connection Location Voltage Rating	Yes 16-1/2" x 24-1/8" x 18-1/32"	
Certifications  A.D.A. Compliant Sabbath Mode (Star-K* Certified)  Specifications  Oven Interior (H x W x D)  Power Supply Connection Location  Voltage Rating  Connected Load (kW Rating) @ 240/208 Volts	Yes  16-1/2" x 24-1/8" x 18-1/32"  Left Bottom Rear  240V/208V/60Hz  9.4/7.1	
Certifications  A.D.A. Compliant Sabbath Mode (Star-K* Certified)  Specifications  Oven Interior (H x W x D)  Power Supply Connection Location Voltage Rating  Connected Load (kW Rating) @ 240/208 Volts  Amps @ 240/208 Volts	Yes  16-1/2" x 24-1/8" x 18-1/32"  Left Bottom Rear  240V/208V/60Hz  9.4/7.1  39.2/34.1	
Certifications  A.D.A. Compliant Sabbath Mode (Star-K* Certified)  Specifications  Oven Interior (H x W x D)  Power Supply Connection Location  Voltage Rating  Connected Load (kW Rating) @ 240/208 Volts	Yes  16-1/2" x 24-1/8" x 18-1/32"  Left Bottom Rear  240V/208V/60Hz  9.4/7.1	



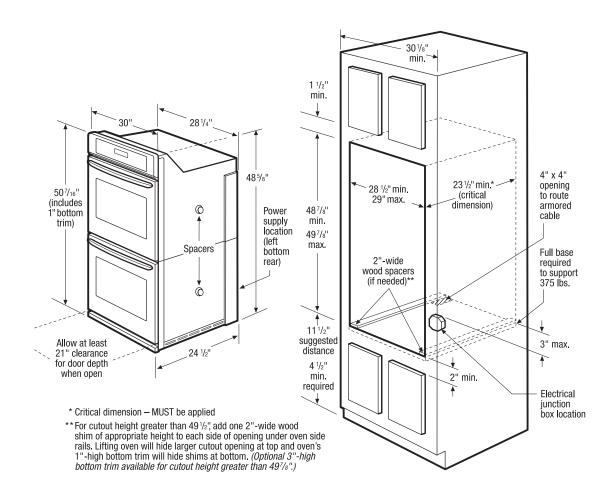
NOTE: For planning purposes only. Always consult local and national electric codes.
Refer to Product Installation Guide for detailed installation instructions on the web at frigidaire.com.



Product Dimensions	
A-Height	50-7/16"
B-Width	30"
C-Depth	24-1/2"
D-Height (Wrapper)	48-5/8"
E-Width (Wrapper)	28-1/4"
Depth with Door Open 90°	44-1/2"

Cutout Dimensions	
Height (Min.)/(Max.)	48-7/8" / 49-7/8"
Width (Min.)/(Max.)	28-1/2"/29"
Depth (Min.)	23-1/2"

Accessories information available on the web at frigidaire.com



## **Double Wall Oven Specifications**

- Product Shipping Weight (approx.) 300 Lbs.
- Single phase 3- or 4-wire cable, 120/240 or 120/208 Volt, 60 Hertz AC only electrical supply with ground required on separate circuit fused on both sides of line.
- Connected Load (kW Rating) @ 240/208 Volts = 9.4/7.1kW
- Amps @ 240/208 Volts = 39.2/34.1 Amps
- Recommended Circuit Breaker 40 Amps
- Always consult local and national electric codes.
- Minimum 21" clearance for oven door depth when open.
- $^{\circ}$  Suggested distance from floor is 11-1/2". Minimum required distance is 4-1/2".
- Minimum 23-1/2" deep cutout dimension is critical for proper installation, to ensure that oven's faceplate will fit flush against cabinet front.
- To adapt oven to fit cutout height greater than 49-1/2", add one 2"-wide wood shim of appropriate height to each side of opening under oven side rails. Lifting oven will hide larger cutout opening at top and oven's 1"-high bottom trim will hide shims at bottom. (Standard 1"-High Bottom Trim included.)

- To adapt oven to fit cutout height greater than 49-7/8", optional 3"-High Bottom Trim available.
- Full oven base of solid plywood or similar material required, capable of supporting 375 Lbs.
- Base must be level and cabinet front must be square.
- Double Wall Ovens are NOT approved to be used in stackable or side-by-side installation.

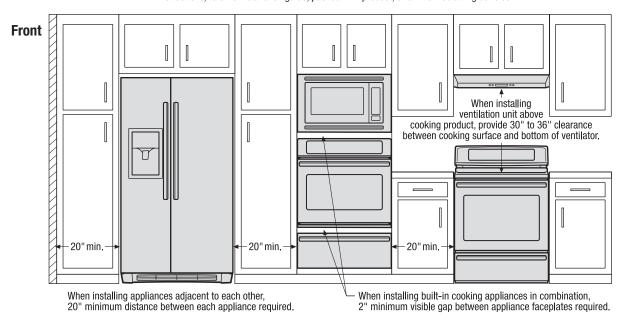
Note: For planning purposes only. Refer to Product Installation Guide on the web at frigidaire.com for detailed instructions.

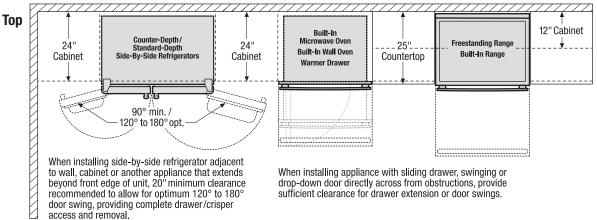
#### **Optional Accessories**

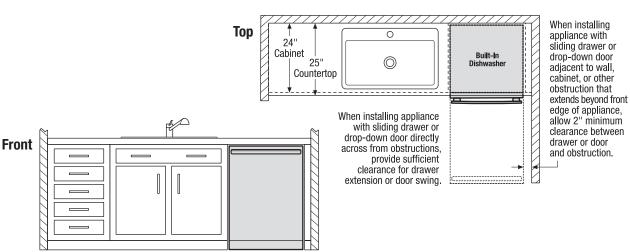
- 3"-High Stainless Steel Bottom Trim (PN# 318259707).
- 3"-High White Bottom Trim (PN# 318259703).
- 3"-High Black Bottom Trim (PN# 318259704).

(UL

Use these dimensions and clearance instructions for planning purposes only. For detailed installation instructions, refer to installation guide, packed with product, or on the web at frigidaire.com.

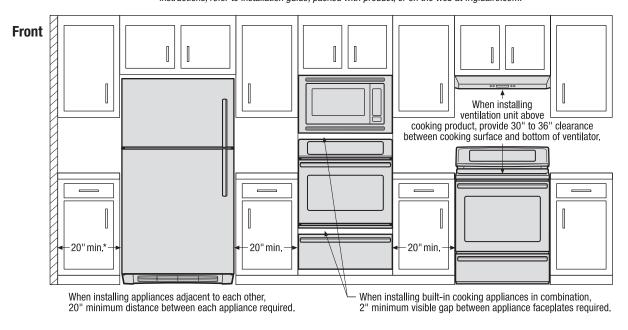


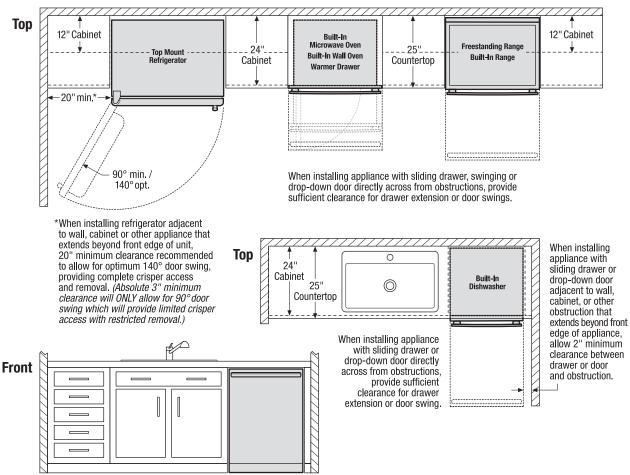






Use these dimensions and clearance instructions for planning purposes only. For detailed installation instructions, refer to installation guide, packed with product, or on the web at frigidaire.com.





Free Manuals Download Website

http://myh66.com

http://usermanuals.us

http://www.somanuals.com

http://www.4manuals.cc

http://www.manual-lib.com

http://www.404manual.com

http://www.luxmanual.com

http://aubethermostatmanual.com

Golf course search by state

http://golfingnear.com

Email search by domain

http://emailbydomain.com

Auto manuals search

http://auto.somanuals.com

TV manuals search

http://tv.somanuals.com