# **FRIGID**AIRE



# Top Mount Refrigerators FFHT2117L S/W/B



## **Signature Features**

### SpaceWise<sup>®</sup> Adjustable Glass Shelves

Easily adjust shelves up and down to create more space for taller items.

### **Store-More™ Capacity**

Our large capacity refrigerator gives you room to store more.

### Store-More<sup>™</sup> Humidity-Controlled Crisper Drawers

Keep your fruits and vegetables fresh in our humidity-controlled crisper drawers.

### Store-More<sup>™</sup> Gallon Door Shelf

Door storage gives you room for larger items like a gallon of milk.

## 21 Cu. Ft. Top Mount

#### **Product Dimensions**

Height (Including Hinges & Rollers)	69″
Width	30″
Depth (Including Door)	31-3/4"

#### More Easy-To-Use Features

#### Full-Width Freezer Shelf Gives you more usable space to organize and store more.

Full-Width Freezer Racks

Enjoy more usable space and better organization.

**Bright Lighting** Our bright lighting makes it easy to see what's inside.

### Cool Zone<sup>™</sup> Drawer

Conveniently located in the fresh food compartment for easy access to sandwich foods.

**Clear Dairy Door** 

#### Attractive Stainless Steel Exterior<sup>1</sup>

#### Reversible Door<sup>1</sup>

Door can be installed to open left or right based on your needs.

Energy STAR

# ENERGY STAR®

Available in:

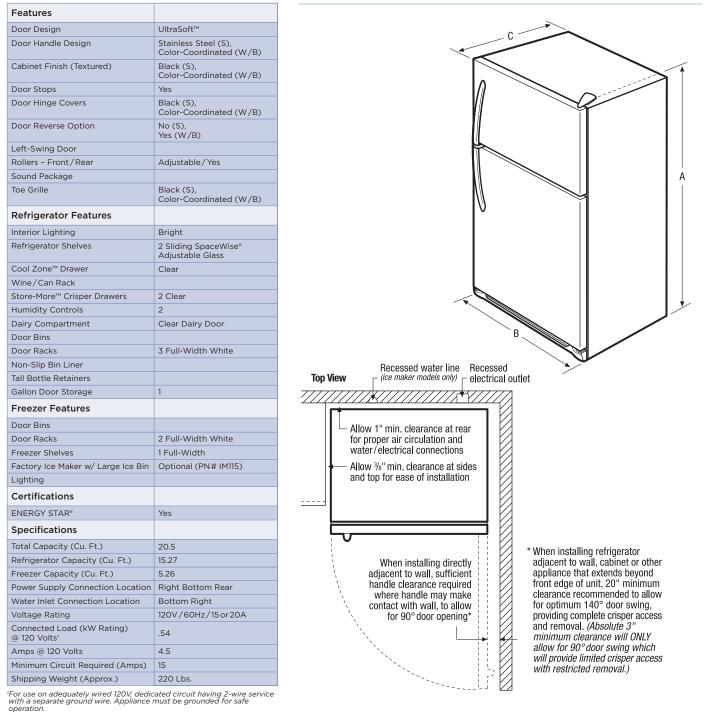
Black (B)

'Select models only

## FRIGIDAIRE

## op Mount Refrigerators

FFHT2117L S/W/B 21 Cu. Ft.



NOTE: For planning purposes only. Always consult local and national electric and plumbing codes. Refer to Product Installation Guide for detailed installation instructions on the web at frigidaire.com.



Product Dimensions	
A - Height (Incl. Hinges and Rollers)	69″
B-Width	30″
C-Depth (Incl. Door)	31-3/4"
Depth with Door Open 90°	60″

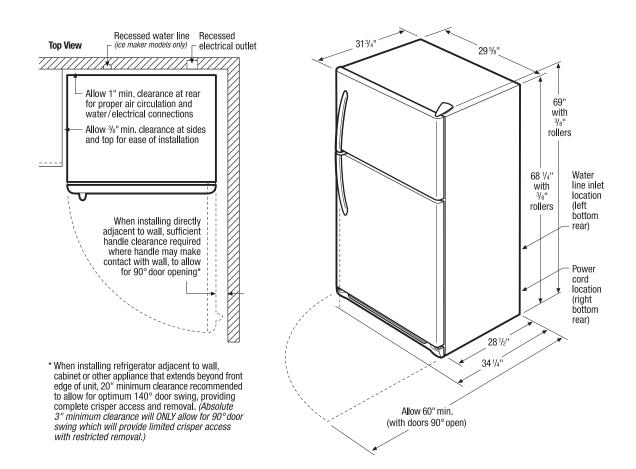
Accessories information available on the web at **frigidaire.com** 

USA • 10200 David Taylor Drive • Charlotte, NC 28262 • 1-800-FRIGIDAIRE • frigidaire.com CANADA • 5855 Terry Fox Way • Mississauga, ON L5V 3E4 • 1-800-265-8352 • frigidaire.ca

FFHT2117L 03/11

## **Top Mount Refrigerators**

FFHT2117L S/W/B 21 Cu. Ft.



#### Top Mount Refrigerator Specifications

- Product Shipping Weight (approx.) 220 Lbs.
- An electrical supply with grounded three-prong receptacle is required. The power supply circuit must be installed in accordance with current edition of National Electrical Code (NFPA 70) and local codes & ordinances.
- Voltage Rating 120V/60 Hz/15 or 20 Amps
- Connected Load (kW Rating) @ 120 Volts = .54 kW
- Amps @ 120 Volts = 4.5 Amps
- Always consult local and national electric & plumbing codes.
- Floor should be level surface of hard material, capable of supporting fully loaded refrigerator.
- Minimum 3/8" clearance required for sides and top of refrigerator with 1" clearance at rear to allow for ease of installation, proper air circulation, and plumbing/electrical connections.
- When installing refrigerator adjacent to wall, cabinet or other appliance that extends beyond front edge of unit, 20" minimum clearance recommended to allow for optimum 140° door swing, providing complete crisper access and removal. (Absolute 3" minimum clearance will ONLY allow for 90° door swing which will provide limited crisper access with restricted removal.)

- To ensure optimum performance, do not install in areas where temperature drops below 55° F or rises above 110° F and avoid installing in direct sunlight or close proximity to range, dishwasher or other heat source.
- For proper ventilation, front grille MUST remain unobstructed.
- Recess electrical outlet when possible.
- Optional Ice Maker Kit (PN # IM115) available for installation in ice maker-ready models only.
- Water recess on rear wall recommended to prevent water line damage.
- Water Pressure Cold water line must provide between 30 and 100 pounds per square inch (psi).
- Copper tubing with 1/4" O.D. recommended for water supply line with length equal to distance from rear of unit to household water supply line plus 7 additional feet. Optional Water Supply Installation Kits available.
- Adjustable front rollers to assist with door alignment.
- Note: For planning purposes only. Refer to Product Installation Guide on the web at frigidaire.com for detailed instructions.

#### **Optional Accessories**

• Ice Maker Kit - (PN# IM115)



#### **FRIGIDAIRE**

USA • 10200 David Taylor Drive • Charlotte, NC 28262 • 1-800-FRIGIDAIRE • frigidaire.com CANADA • 5855 Terry Fox Way • Mississauga, ON L5V 3E4 • 1-800-265-8352 • frigidaire.ca

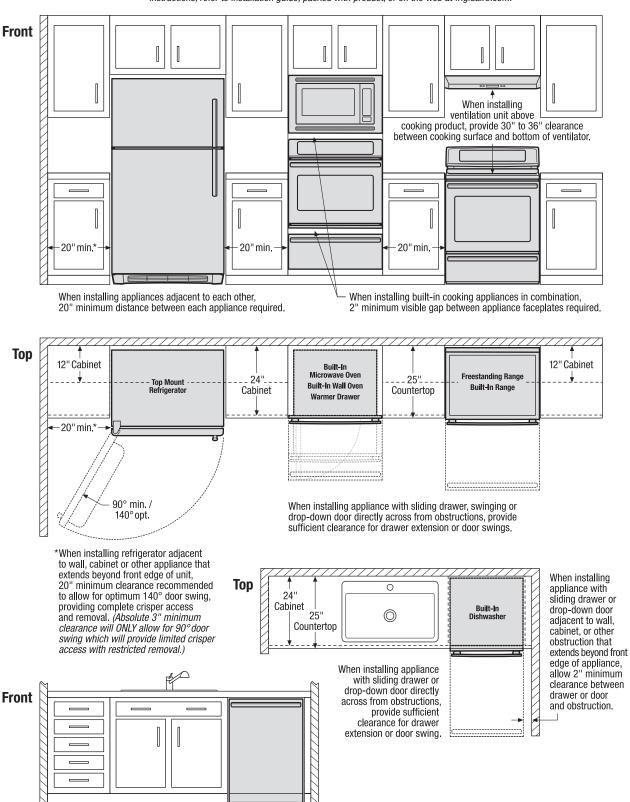
FFHT2117L 03/11

Printed in the U.S.A

## FRIGIDAIRE

## General Installation Guidelines

with Top Mount Refrigerator



Use these dimensions and clearance instructions for planning purposes only. For detailed installation instructions, refer to installation guide, packed with product, or on the web at frigidaire.com.

#### **FRIGID**AIRE

USA • 10200 David Taylor Drive • Charlotte, NC 28262 • 1-800-FRIGIDAIRE • frigidaire.com CANADA • 5855 Terry Fox Way • Mississauga, ON L5V 3E4 • 1-800-265-8352 • frigidaire.ca

INSTGDLNS\_TMR FR 10/10

Specifications subject to change. Printed in the U.S.A. Free Manuals Download Website <u>http://myh66.com</u> <u>http://usermanuals.us</u> <u>http://www.somanuals.com</u> <u>http://www.4manuals.cc</u> <u>http://www.4manuals.cc</u> <u>http://www.4manuals.cc</u> <u>http://www.4manuals.com</u> <u>http://www.404manual.com</u> <u>http://www.luxmanual.com</u> <u>http://aubethermostatmanual.com</u> Golf course search by state

http://golfingnear.com Email search by domain

http://emailbydomain.com Auto manuals search

http://auto.somanuals.com TV manuals search

http://tv.somanuals.com