FRIGIDAIRE

PROFESSIONAL_®



Slide-In Range

FPGS3085K F



Signature Features



PowerPlus® Preheat
Preheat in less than six minutes.¹



True ConvectionMulti-rack baking is faster and more even with True Convection.



PowerPlus® Boil Boil water fast.



PowerPlus® FullRange Burner Go from a 600-BTU simmer to a 17,000-BTU boil quickly.

30" Gas

Product Dimensions

 Height (Max.)
 36-5/8"

 Width
 30"

 Depth
 28-5/16"

More Easy-To-Use Features

Pro-Select® Controls

Precise control at your fingertips.

Keep Warm Drawer

Keep food warm until everything—and everyone—is ready.

One-Touch Keep Warm Setting

Just one touch of a button keeps food warm until everything — and everyone — is ready.

One-Touch Options

Our ovens feature easy-to-use onetouch buttons so you can cook pizza or chicken nuggets—or even add a minute to the timer—with the touch of a button

Smudge-Proof Stainless Steel

Protective coating reduces fingerprints and smudges so it's easy to clean.

Delay Start

Set your oven to begin cooking on your schedule. It can be programmed from one to 24 hours.

Heavy-Duty Grates and Professional-Style Knobs

A.D.A. Compliant² Sabbath Mode (Star-K* Certified)

Available in:



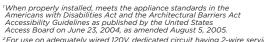
Stainless (F)

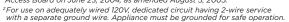
Burners	BTU
Right Front	600 to 17,000
Right Rear	5,000
Left Front	9,500
Left Rear	15,000

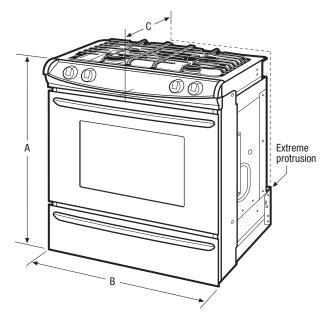
¹Based on single rack cooking performance, not set temperature, using PowerPlus* Preheat. ²When properly installed, meets the appliance standards in the Americans with Disabilities Act and the Architectural Barriers Act Accessibility Guidelines as published by the United States Access Board on June 23, 2004, as amended August 5, 2005.

FPGS3085K F **30" Gas**

Features		
Oven Control/Timing System	Pro-Select*	
Surface Type	Black Porcelain	
Sealed Gas Burners	Yes	
Grates	Continuous Cast Iron w/Black Matte Finish	
Window	Extra-Large with Pro-Tint Finish	
Exterior Door Finish	Smudge-Proof Stainless Steel	
Handle Design	Stainless Steel	
Exterior Finish (Side Panels)	Black	
Convection System	True Convection	
Oven Cleaning System	Self Clean	
Drawer Functionality	Warmer	
Oven Controls		
Bake/Broil	Yes/Variable (400 - 550 °F	
Effortless™ Convection Conversion	Yes	
Convection Bake/Broil/Roast	Yes/Yes/Yes	
PowerPlus* Preheat	Yes/Yes/Yes Yes	
My Favorite	Yes	
Chicken Nugget Button		
Pizza Button	Yes	
Keep Warm	Yes Yes	
Add-a-Minute		
	Yes	
Delay Start Self Clean	Yes	
Rapid Clean Option	Yes	
Delay Clean	2, 3, 4 Hours	
Kitchen Timer/Timed Cook Option	Yes/Yes	
Auto Oven Shut-Off Lower Drawer Control	6 Hours Warmer, Low-Med-High	
Cooktop Features		
·	600 to 17000	
Right Front Burner (BTU)	600 to 17,000	
Right Rear Burner (BTU)	5,000	
Left Front Burner (BTU)	9,500	
Left Rear Burner (BTU)	15,000	
Oven Features		
Capacity (Cu.Ft.)	4.2	
Oven Light	2	
Rack Configuration	1 Heavy Duty, 1 SpaceWise Half Rack, 1 Effortless™	
Baking System	Even Baking Technology	
Broiling System	Even Broil	
Bake Burner / Broil Burner (BTU)	er/Broil Burner (BTU) 18,000/11,500	
Drawer Rack	1 SpaceWise® Half Rack	
Certifications		
A.D.A. Compliant ¹	Yes	
Sabbath Mode (Star-K* Certified)	Yes	
Specifications		
Oven Interior (H x W x D)	16-1/2" x 24-1/8" x 18-1/32"	
Power Supply Connection Location	Left Bottom Rear	
Gas Supply Connection Location	Right Bottom Rear	
	Included	
LP Gas Conversion Kit	120V/60Hz/15A	
LP Gas Conversion Kit Voltage Rating	120V/60HZ/15A	
Voltage Rating		
Voltage Rating Conn. Load (kW Rating) @ 120 Volts²	1.2	
Voltage Rating Conn. Load (kW Rating) @ 120 Volts ² Amps @ 120 Volts	1.2	
Voltage Rating Conn. Load (kW Rating) @ 120 Volts²	1.2	







NOTE: For planning purposes only. Always consult local and national electric and gas codes.
Refer to Product Installation Guide for detailed installation instructions on the web at frigidaire.com.



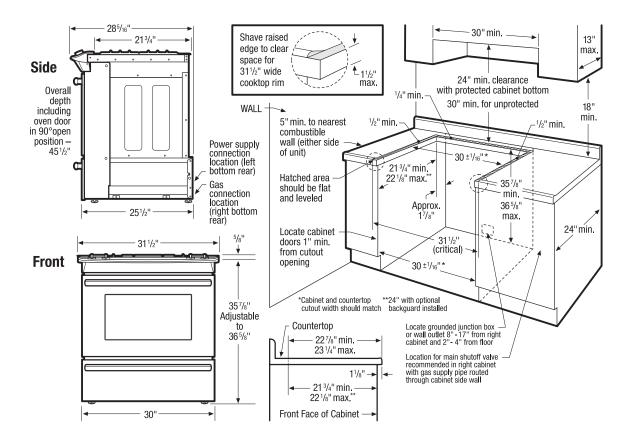
Product Dimensions		Cutout Dim
A - Height (Max.)	36-5/8"	Height (Min.)
B-Width	30"	Width (Min.)/
C-Depth	28-5/16"	Depth (Min.)/
Depth with Door Open 90°	45-1/2"	*Cutout and co

Cutout Dimensions	
Height (Min.)/(Max.)	35-7/8"/36-5/8"
Width (Min.)/(Max.)*	29-15/16"/30-1/16"
Depth (Min.)/(Max.)**	21-3/4" / 22-1/8"

ountertop cutout width should match.

Accessories information available on the web at **frigidaire.com**

^{**24&}quot; with optional backguard installed.



Slide-In Range Specifications

- Product Shipping Weight (approx.) 250 Lbs.
- Voltage Rating 120V/60 Hz/15 Amps
- Connected Load (kW Rating) @ 120 Volts = 1.2kW (For use on adequately wired 120V, dedicated circuit having 2-wire service with a separate ground wire. Appliance must be grounded for safe operation.)
- Amps @ 120V = 10 Amps
- Always consult local and national electric and gas codes.
- Make sure wall coverings around range can withstand heat generated by range.
- Linoleum or any other synthetic floor covering located beneath range, must be capable of withstanding minimum heat of 90° F above room temperature without shrinking, warping or discoloring. Insulating pad or 1/4"-thick plywood required between range and a carpeted floor.
- Do not obstruct flow of combustion air at oven vent nor around base or beneath lower front panel of range. Range requires fresh air for proper burner combustion.
- Range ships with 3/4" factory regulator.
- · LP Gas Conversion Kit supplied.
- Gas supply piping can be routed through side wall of right cabinet. Right side cabinet is ideal location for main shutoff valve.
- Countertop MUST be level in all directions and adjustable range height at least 1/16" greater than tallest cabinet height, to ensure metal rangetop flange will fit properly on countertop edge.
- When installing optional Backguard Kit, cutout depth of 21-3/4" minimum/22-1/8" maximum needs increased to 24".
- Overhead cabinetry should not exceed a 13" maximum depth.
- Absolute minimum horizontal distance between overhead cabinets installed to either side of appliance must be no less than maximum width of appliance.

- Allow 24" minimum clearance between rangetop and bottom of cabinet when bottom of wood or metal cabinet is protected by not less than 1/4" flame-retardant millboard covered with not less than No. 28 MSG sheet steel, 0.015" stainless steel, 0.024" aluminum or 0.020" copper. Allow 30" minimum clearance when cabinet is unprotected.
- Allow 5" minimum clearance from edge of rangetop to nearest combustible wall on either side of unit.
- To reduce risk of fire when using overhead cabinetry, install range hood that projects horizontally a recommended minimum of 5" beyond bottom of cabinets.

Countertop Preparation

For detailed preparation instructions, refer to installation guide on the web.

- Flat square-finish (flat) countertop requires no preparation since rangetop flange lays directly on countertop edge.
- \bullet Formed front-edged countertops require front molded edge to be shaved flat 3/4" from each front corner of opening.
- Tile countertops may need cut back 3/4" from each front corner of opening and/or rounded edge flattened.
- For existing cutout width greater than 30-1/16" reduce the 3/4" overlap dimension or for cutout width of 29", replace actual side trim panels with smaller side trim panels, available with optional Side Trim Kit (refer to detailed kit installation instructions).

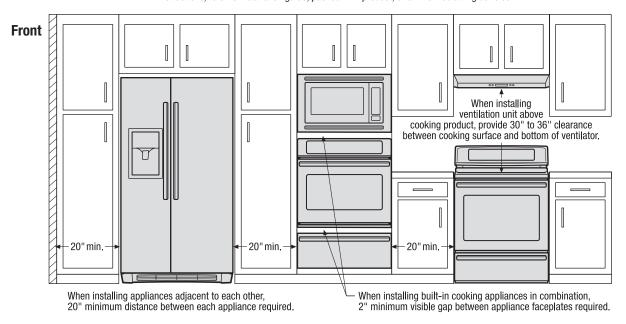
Note: For planning purposes only. Refer to Product Installation Guide on the web at frigidaire.com for detailed instructions.

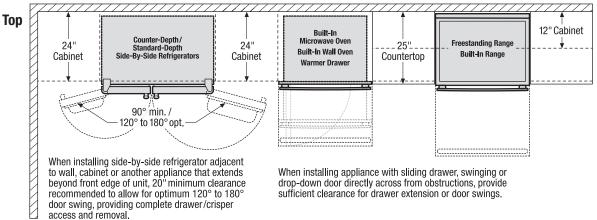
Optional Accessories

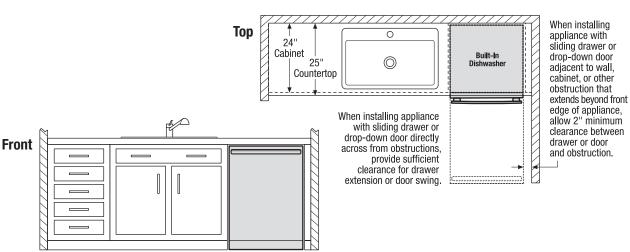
- Rear Filler Kit: Black (PN# 901193-9010).
- Side Panel Kit: Black (PN# 903074-9010).
- Backguard Kit: Black (PN# 903046-9010).
- Side Trim Kit: Black (PN# 903075-9010).



Use these dimensions and clearance instructions for planning purposes only. For detailed installation instructions, refer to installation guide, packed with product, or on the web at frigidaire.com.

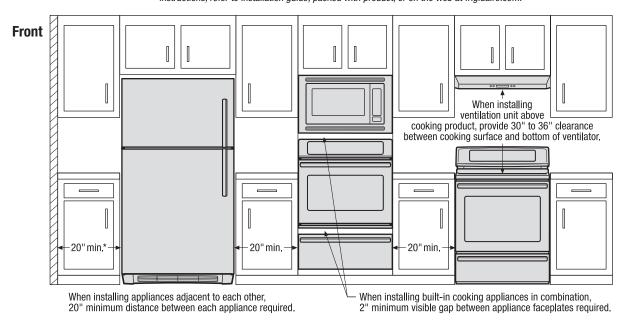


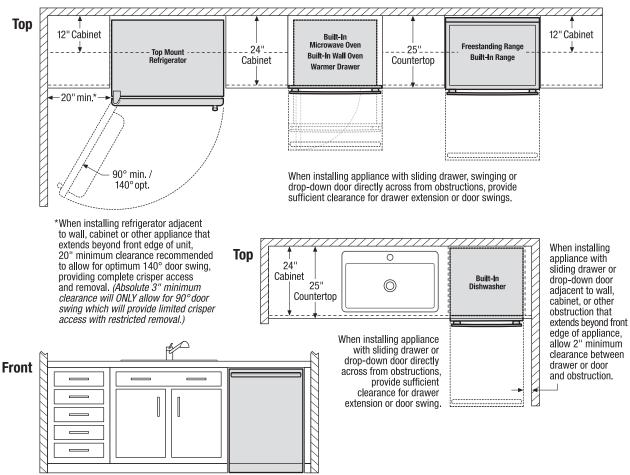






Use these dimensions and clearance instructions for planning purposes only. For detailed installation instructions, refer to installation guide, packed with product, or on the web at frigidaire.com.





Free Manuals Download Website

http://myh66.com

http://usermanuals.us

http://www.somanuals.com

http://www.4manuals.cc

http://www.manual-lib.com

http://www.404manual.com

http://www.luxmanual.com

http://aubethermostatmanual.com

Golf course search by state

http://golfingnear.com

Email search by domain

http://emailbydomain.com

Auto manuals search

http://auto.somanuals.com

TV manuals search

http://tv.somanuals.com