FRIGIDAIRE.



Top Mount Refrigerator

FFHT1521QW



Signature Features

ENERGY STAR®-Qualified

Maximize your energy and dollar savings with ENERGY STAR®-Qualified Appliances.

Reversible Door

Door can be installed to open left or right based on your needs.

Bright Lighting

Our bright lighting makes it easy to see what's inside.

Store-More™ Humidity-Controlled Crisper Drawers

Our humidity-controlled crisper drawers are designed to keep your fruits and vegetables fresh so you don't have to worry about stocking up.

15 Cu. Ft. Top Mount

Product Dimensions

Height (Including Hinges & Rollers)

Width 28"

Depth (Including Door) 29-7/8"

More Easy-To-Use Features

Full-Width Wire Freezer Shelf

Gives you a way to organize items in your freezer better so you can find food quickly.

Garage-Ready

Our top freezer offers the flexibility to work in your home or in your garage. It's built to handle extreme temperature conditions.

Ready-Select® Controls

A.D.A. - Compliant¹

With accessible shelving, and controls that are positioned within arm's reach and allow one-hand operation, our top-freezer refrigerator is A.D.A.-Compliant.





ENERGY STAR®

Available in:



When properly installed, this model is A.D.A.-qualified based on the United States Access Board's A.D.A./ A.B.A. Accessibility Guidelines and the Department of Justice's 2010 A.D.A. Standards for Accessible Design.

FFHT1521QW **15 Cu. Ft.**

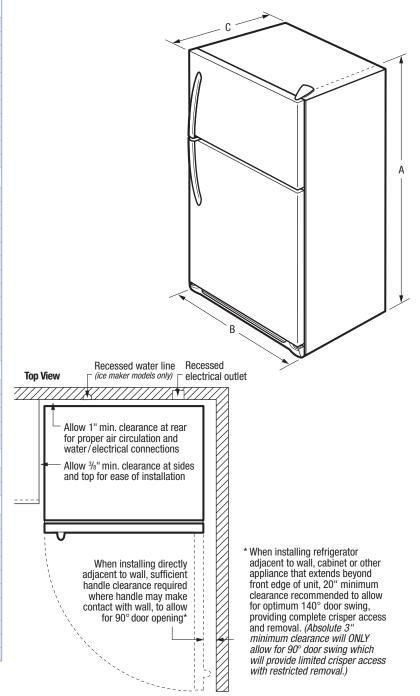
FRIGIDAIRE

Fastures		
Features		
Door Design	Square	
Door Handle Design	Color-Coordinated	
Cabinet Finish (Textured)	Color-Coordinated	
Door Stops	Yes	
Door Hinge Covers	Color-Coordinated	
Door Reverse Option	Yes	
Left-Swing Door		
Rollers - Front/Rear	Fixed/Yes	
Sound Package		
Toe Grille	Color-Coordinated	
Garage-Ready	Yes	
Refrigerator Features		
Interior Lighting	Bright	
Refrigerator Shelves	2 Full-Width SpaceWise* Glass	
Deli Drawer		
Wine/Can Rack		
Store-More™ Crisper Drawers	2 Clear	
Humidity Controls	2	
Dairy Compartment	Clear Dairy Door	
Door Bins		
Door Racks	2 Full-Width White 1 Half-Width White	
Non-Slip Bin Liner		
Tall Bottle Retainers		
Gallon Door Storage	1	
Freezer Features		
Door Bins		
Door Racks	2 Full-Width White	
Freezer Shelves	1 Full-Width Wire	
Factory Ice Maker w/ Large Ice Bin	Optional (PN# IM116)	
Lighting		
Certifications		
A.D.A Compliant ¹	Yes	
ENERGY STAR*	Yes	
Specifications		
Total Capacity (Cu. Ft.)	14.6	
Refrigerator Capacity (Cu. Ft.)	10.9	
Freezer Capacity (Cu. Ft.)	3.7	
Power Supply Connection Location	Right Bottom Rear	
Water Inlet Connection Location	Bottom Right	
Voltage Rating	120V/60Hz/15A	
Connected Load (kW Rating) @ 120 Volts²	.72	
Amps @ 120 Volts	6.0	
Minimum Circuit Required (Amps)	15	
Shipping Weight (Approx.)	175 Lbs.	

When properly installed, this model is A.D.A.-qualified based on the

White d States Access Board's A.D.A./A.B.A. Accessibility Guidelines and the Department of Justice's 2010 A.D.A. Standards for Accessible Design.

For use on adequately wired 120V, dedicated circuit having 2-wire service with a separate ground wire. Appliance must be grounded for safe operation.



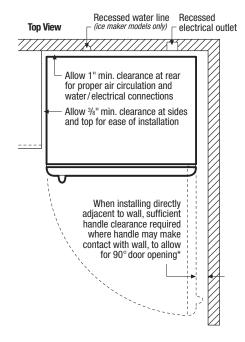
NOTE: For planning purposes only. Always consult local and national electric and plumbing codes. Refer to Product Installation Guide for detailed installation instructions on the web at frigidaire.com.



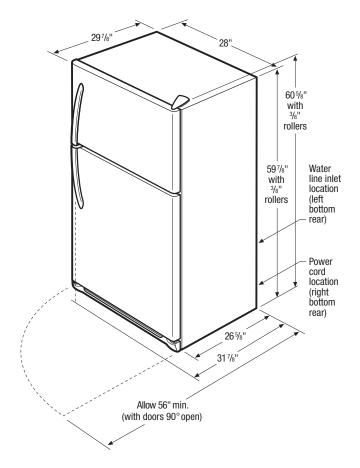
Product Dimensions	
A-Height (Incl. Hinges & Rollers)	60-5/8"
B-Width	28"
C-Depth (Incl. Door)	29-7/8"
Depth with Door Open 90°	56"

Accessories information available on the web at frigidaire.com





* When installing refrigerator adjacent to wall, cabinet or other appliance that extends beyond front edge of unit, 20" minimum clearance recommended to allow for optimum 140° door swing, providing complete crisper access and removal. (Absolute 3" minimum clearance will ONLY allow for 90° door swing which will provide limited crisper access with restricted removal.)



Top Mount Refrigerator Specifications

- Product Shipping Weight (approx.) 175 Lbs.
- An electrical supply with grounded three-prong receptacle is required. The power supply circuit must be installed in accordance with current edition of National Electrical Code (NFPA 70) and local codes & ordinances.
- Voltage Rating 120V/60 Hz/15 Amps
- · Connected Load (kW Rating) @ 120 Volts = .72 kW
- Amps @ 120 Volts = 6.0 Amps
- · Always consult local and national electric & plumbing codes.
- Floor should be level surface of hard material, capable of supporting fully loaded refrigerator.
- Minimum 3/8" clearance required for sides and top of refrigerator with 1" clearance at rear to allow for ease of installation, proper air circulation, and plumbing/electrical connections.
- When installing refrigerator adjacent to wall, cabinet or other appliance that extends beyond front edge of unit, 20" minimum clearance recommended to allow for optimum 140° door swing, providing complete crisper access and removal. (Absolute 3" minimum clearance will ONLY allow for 90° door swing which will provide limited crisper access with restricted removal.)

- To ensure optimum performance, do not install in areas where temperature drops below 55°F or rises above 110°F and avoid installing in direct sunlight or close proximity to range, dishwasher or other heat source.
- For proper ventilation, front grille MUST remain unobstructed.
- · Recess electrical outlet when possible.
- Optional Ice Maker Kit (PN# IM116) available for installation in ice maker-ready models only.
- Water recess on rear wall recommended to prevent water line damage.
- Water Pressure Cold water line must provide between 30 and 100 pounds per square inch (psi).
- Copper tubing with 1/4" O.D. recommended for water supply line with length equal to distance from rear of unit to household water supply line plus 7 additional feet. Optional Water Supply Installation Kits available.

Note: For planning purposes only. Refer to Product Installation Guide on the web at frigidaire.com for detailed instructions.

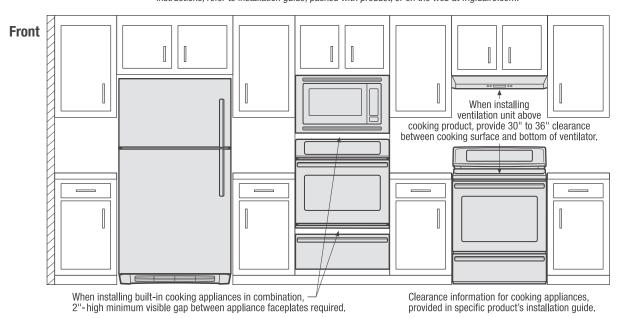
Optional Accessories

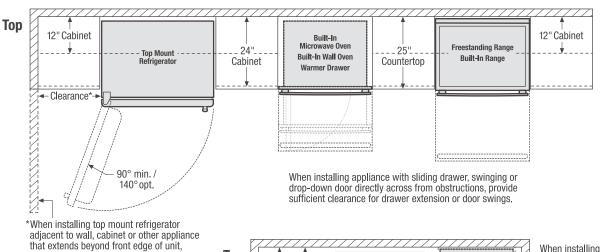
• Ice Maker Kit - (PN# IM116).



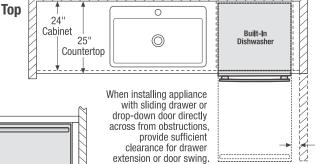


Use these dimensions and clearance instructions for planning purposes only. For detailed installation instructions, refer to installation guide, packed with product, or on the web at frigidaire.com.





*When installing top mount refrigerator adjacent to wall, cabinet or other appliance that extends beyond front edge of unit, 20" minimum clearance recommended to allow for optimum 140° door swing, providing complete crisper access and removal. (Absolute 3" minimum clearance will ONLY allow for 90° door swing which will provide limited crisper access with restricted removal.)



appliance with sliding drawer or drop-down door adjacent to wall, cabinet, or other obstruction that extends beyond front edge of appliance, allow 2" minimum clearance between drawer or door and obstruction.

Front

Free Manuals Download Website

http://myh66.com

http://usermanuals.us

http://www.somanuals.com

http://www.4manuals.cc

http://www.manual-lib.com

http://www.404manual.com

http://www.luxmanual.com

http://aubethermostatmanual.com

Golf course search by state

http://golfingnear.com

Email search by domain

http://emailbydomain.com

Auto manuals search

http://auto.somanuals.com

TV manuals search

http://tv.somanuals.com