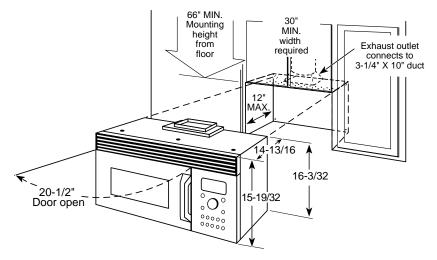


SCA2000BCC - GE Profile Performance[™] Advantium[™] Oven

Dimensional Information (in inches)

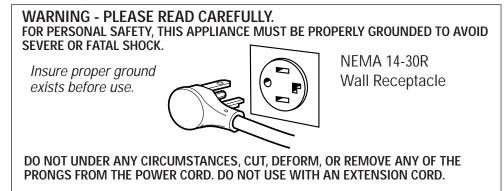


Product rating is 240/208 volts AC, 60 Hertz, 30 amps and 6.5 kilowatts. This

Installation Requirements:

- 1. A minimum of 30" between the cabinets is required for the installation. If the space between the cabinets is than 30", a Filler Panel Kit may be used to fill the gap between the oven and the cabinets. Your Owner's Manual contains the kit number for your model.
- 2. Make sure the bottom edge of the cabinet that will be above the oven will be at least 66" from the floor and 30" from the cooking surface.
- 3. For easier access to change the hood and range lamps, the bottom of the oven should be at least 2" above the range backsplash.
- 4. If you are going to vent your oven to the outside, see exhaust duct preparation instructions.
- 5. When installing the oven beneath smooth, flat cabinets, be careful to follow the instructions on the top cabinet template for power cord clearance.
- 6. For best installation results, we recommend a maximum cabinet depth of 12".

Installation Information: This information is not intended to be used for installing unit described. Before installing, consult installation instructions packed with product/kit for current dimensional data.



For answers to your Monogram,[®] GE Profile Performance Series.™ GE Profile[™] or GE appliance questions, call GE Answer Center[®] service, 800.626,2000.



Electrical Requirements:

product must be connected to an individual properly grounded branch circuit, protected by circuit breakers or time delay fuses. Wire size must conform to the requirements of the National Electric Code or the prevailing local code for kilowatt rating. The outlet box should be located in the cabinet above the oven. The supply circuit and outlet box should be installed by a gualified electrician and conform to all prevailing electrical codes. The wall outlet receptacle recommended for this appliance is NEMA#14-30R and accepts the four prong grounded plug of this appliance.



SCA2000BCC - GE Profile Performance[™] Advantium[™] Oven

Hood Exhaust Duct

Outside ventilation requires a HOOD EXHAUST DUCT. Read the following carefully.

EXHAUST CONNECTION:

The hood exhaust has been designed to mate with a standard 3-1/4" x 10" rectangular duct.

If a round duct is required, a rectangular-to-round transition adaptor must be used. Do not use less than a 6" diameter duct.

REAR EXHAUST:

If a rear or horizontal exhaust is to be used, care should be taken to align exhaust with the space between studs, or wall should be prepared at the time it is constructed by leaving enough space between the wall studs to accommodate exhaust.

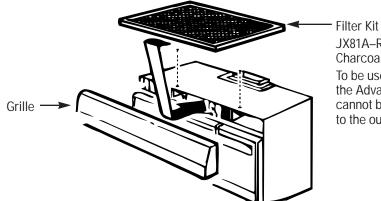
MAXIMUM DUCT LENGTH:

For satisfactory air movement, the total duct length of 3-1/4" x 10" rectangular or 6" diameter round duct should not exceed 140 equivalent feet.

ELBOWS, TRANSITIONS, WALL AND ROOF CAPS, etc., present additional resistance to airflow and are equivalent to a section of straight duct which is longer than their actual physical size. When calculating the total duct length, add the equivalent length of all transitions and adaptors plus the length of all straight duct sections. The chart below shows the approximate feet of equivalent length of some typical ducts.

Duct		Equivalent
Α.	Rectangular-To-Round Transition Adaptor	5 Ft.
В.	Wall Cap	40 Ft.
C.	90° Elbow	10 Ft.
D.	45° Elbow	5 Ft.
E.	90° Elbow	25 Ft.
F.	45° Elbow	5 Ft.
G.	Roof Cap	24 Ft.

Filter Kit Accessory



JX81A-Recirculating **Charcoal Filter Kit** To be used when the Advantium oven cannot be vented to the outside.

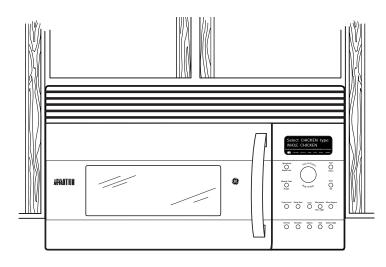
For answers to your Monogram GE Profile Performance Series,™ GE Profile[™] or GE appliance questions, call GE Answer Center® service, 800.626.2000.



Specification Revised 11/99



SCA2000BCC - GE Profile Performance[™] Advantium[™] Oven



Features and Benefits

- Family-Size Oven with Stainless Steel Interior
- Speedcook Technology
- Over 100 Pre-Programmed Menu Items with Repeat Last, Help and Demo Mode
- Electronic Scrolling-Display with Variable Speed Control
- Cooking Complete Reminder
- Beeper Sound Level Control
- Microwave Oven Features: –Humidity Sensor
- –Auto Defrost/Time Defrost
 –950 Watts
- Interior Oven Light
- Child-Lock-Out
- Two Speed, High Capacity Exhaust Fan
- Full View Cooktop Lighting with Night Light
- Frameless Glass Oven Door with Window
- Cookbook and Pan Set Included
- Model SCA2000BWW White on white
- Model SCA2000BBB Black on black
- Model SCA2000BAA Almond on almond
- Model SCA2000BCC Bisque
- Model SCA2001BSS Stainless Steel

Free Manuals Download Website <u>http://myh66.com</u> <u>http://usermanuals.us</u> <u>http://www.somanuals.com</u> <u>http://www.4manuals.cc</u> <u>http://www.4manuals.cc</u> <u>http://www.4manuals.cc</u> <u>http://www.4manuals.com</u> <u>http://www.404manual.com</u> <u>http://www.luxmanual.com</u> <u>http://aubethermostatmanual.com</u> Golf course search by state

http://golfingnear.com Email search by domain

http://emailbydomain.com Auto manuals search

http://auto.somanuals.com TV manuals search

http://tv.somanuals.com